SCHUMPETERIAN ENTRY: INNOVATION, EXPORTING, AND GROWTH ASPIRATIONS OF ENTREPRENEURS

Saul Estrin^a, Julia Korosteleva^b, Tomasz Mickiewicz^c

^a Professor, London School of Economics, Houghton Street, London, WC2A 2AE,UK;
 Tel. +44 (0)207955 6629; Fax: +44 (0)20 7955 6837; E-mail: <u>S.Estrin@lse.ac.uk</u>;

^b Senior Lecturer [,] University College London, Gower Street, London, WC1E 6BT, UK; Tel. +44 (0)20 7679 8770; Fax: +44 (0)20 7679 8777; E-mail: <u>J.Korosteleva@ucl.ac.uk</u>,

^c Professor, Aston University, Aston Triangle, Birmingham, B4 7ET; Tel. +44 (0)121 204 3007;Fax: +44 (0)121 204 3696; E-mail: <u>T.Mickiewicz@aston.ac.uk</u>

Abstract

We posit that entrepreneurs who engage in strategic activities will have high growth aspirations. Our proposed mechanism is that strategic engagements, specifically product innovation, process innovation and internationalisation, open entrepreneurial ventures to learning, and thereby greater growth opportunities. Furthermore, these learning effects are reinforced in research-intensive industrial environments. We apply multilevel random slope estimation for individuals from 74 countries, 2001-2015, to derive results consistent with our hypotheses. The findings are robust to potential reverse causality between strategic behaviour and growth aspirations, and to selection bias resulting from strategic engagements being only observed for actual entrepreneurs.

Keywords: Innovation; exporting; entrepreneurship; growth aspirations; knowledge; Global Entrepreneurship Monitor

INTRODUCTION

In Schumpeter's (1934) seminal work, innovation and successful entrepreneurship were viewed as being intimately connected. Yet in fact only a minority of entrepreneurs actually innovate, and new ventures differ widely in terms of their potential economic impact; their 'quality' (Autio et al., 2014). In this paper, we build on Schumpeter's intuition, postulating a mechanism to connect innovation with the aspirations of entrepreneurs and therefore potentially with economic impact. Specifically, we ask how innovation; internationalisation seen as akin to innovation (Baumol, 2010); and innovation-supporting contexts may enhance entrepreneurial growth aspirations. In so doing, we address in greater depth research questions that have also been recently emphasised by Autio and Rannikko (2016).

Our theory therefore highlights the mechanism linking entrepreneurial growth aspirations to new venture strategies. Our measure of aspirations focuses on the growth intentions of entrepreneurs (Stam et al., 2012); given the difficulties in assessing performance at the early stages of new ventures, the literature has identified growth intentions or aspirations as a predictor of the economic potential of new ventures (Autio and Rannikko, 2014; Kolvereid and Isaksen, 2017; Mthanti and Ojah, 2017). We draw on the expectancy theory perspective (Manolova et al., 2008) to argue that growth aspirations are affected by the emerging beliefs concerning the underlying potential of the venture (Levie and Autio, 2013; Capellaras et al., 2018). These beliefs will be augmented by acquiring new, valuable, and non-redundant knowledge related to innovation and international orientation. Recent literature also prompts us to pay close attention to the context in which entrepreneurship occurs (Welter, 2011): we take on board the criticism of over-individualized approaches to innovation and entrepreneurship (Autio et al., 2014). We therefore contextualize entrepreneurship within the broader environment of knowledge creation, though we explore this at a sectoral level rather

than in the more traditional geographical manner; here, a key element of our framework draws on the knowledge-spillover theory of entrepreneurship (Audretsch and Keilbach, 2007).

Generation and acquisition of knowledge is risky but critical for new creative ventures to establish their competitive advantages in dynamic marketplaces (Alvarez and Barney, 2007; Ketchen, Ireland and Snow, 2007), and we expect these strategies to result in higher growth aspirations for the firm. This perspective points us to the mechanism whereby developing valuable opportunities (Alvarez and Barney, 2007) leads entrepreneurs to greater growth aspirations for their new business (Levie and Autio, 2011; Estrin, Korosteleva, and Mickiewicz, 2013). Thus, we argue that growth aspirations will be boosted by creative entrepreneurs forming opportunities by taking strategic actions (Alvarez and Barney, 2007). Related to this, Bingham and Eisenhardt (2008) have developed a typology of strategic logics that underlie alternative pathways leading to competitive advantage. The strategic logic of opportunity, under which a competitive advantage stems from entrepreneurial action of capturing profitable market opportunities (Bingham, Eisenhardt, and Furr, 2007;; Bingham and Eisenhardt, 2008), is particularly relevant here. Ambitious, entrepreneurial firms select the learning content and translate it into simple rules (heuristics) which guide the capture of opportunities and provide the firm with a series of temporary advantages (Bingham et. al. 2007; Bingham and Eisenhardt, 2008). To this analysis, we add the proposition that these processes also enhance entrepreneurial growth aspirations. Building on this, we focus on those aspirationaugmenting entrepreneurial activities associated with knowledge generation and acquisition via both product and process innovation (Kolvereid and Isaksen, 2017), and via an international rather than a solely domestic market orientation (Capelleras et al., 2018). Further we analyse whether these strategies, jointly or separately, influence entrepreneurial growth aspirations. We further propose that such engagements will be mutually supportive (Bingham et al., 2007; Love and Roper, 2015).

In addition, we follow the literature in acknowledging that firm strategies are not the only source of new venture opportunities; the context is also important (Audretsch and Keilbach, 2007). This idea has been analysed in terms of institutional arrangements at the national level (Baumol, Litan Schramm, 2007; Autio and Acs, 2011, Estrin, Korosteleva and Mickiewicz, 2013) or regional level (Audretsch and Keilbach, 2008) but spillovers within an industry seems an equally important, but hitherto less explored, line of enquiry (Meyer and Sinani, 2008). Thus, we propose that industry represents the appropriate level of analysis for contextual effects on the relationship between strategies and entrepreneurial aspirations. Therefore, we posit that a knowledge-intensive environment at the industrial level, conducive to opportunity formation, may especially influence growth aspirations of those founders already oriented towards knowledge acquisition and generation. We argue that the enhancement of the entrepreneur's growth aspirations through industry-level contextual knowledge intensity will be conditioned by his/her decision to engage in strategic activities which facilitate the generation and acquisition of knowledge about technologies, customers and markets.

In our empirical counterpart, we follow the examples of Autio and Acs (2010), Estrin et al. (2013), Schøtt and Jensen (2016), and Capelleras et al. (2018) in applying multi-level modelling to a large cross-country cross-individual dataset of new firms over the period of 2001-2015. Our database is constructed from the Global Entrepreneurship Monitor (GEM) combined with information from a variety of country and industry-level sources. One major advantage of this dataset is that it includes both developed and developing economies; the omission of the latter has been recently identified as a major issue by Engelen et al. (2014). We also consider carefully two major econometric issues which may potentially affect our analysis. The first concerns the potential endogeneity between entrepreneurs' strategic behaviour and growth aspirations, and the second is the selection bias, which may arise because the decisions to innovate, internationalize and grow a business are only observed for actual entrepreneurs.

Here, we follow a call by Engelen et al. (2014) to take more seriously these biases in empirical research on innovation and entrepreneurship.

Our main contributions can be summarised as follows: we extend the understanding of the Schumpeterian entrepreneurial process by demonstrating the importance of creative entrepreneurs' strategic choices, which via knowledge generation and acquisition enhance the growth aspirations of new ventures. Building on expectancy theory (Manolova et al., 2008) we develop a theoretical framework linking entrepreneurs' growth aspirations with their strategic orientations towards innovation and internationalisation, as well as with the opportunity context provided by a knowledge-intensive industrial environment. We argue that the benefits entrepreneurs derive from exposure to knowledge-intensive industrial contexts mainly accrue to product innovators, process innovators, and entrepreneurs engaged in the early-stage internationalisation process; such entrepreneurs benefit more at relatively higher levels of R&D intensity in their industry. More generally, this study bridges the gap between the innovation, strategic management, and entrepreneurship literatures, by articulating the path from entrepreneurs' strategic choices to their aspirations at the early stage of their venture's life.

We will next discuss our theoretical framework and motivate our hypotheses. A section on data and methods will follow, after which, we will present our empirical results. In the last two sections, we discuss the results and then offer our conclusions.

THEORETICAL FRAMEWORK AND HYPOTHESES

The causal mechanisms we postulate act through both single and multi-level effects. Our framework identifies three levels of analysis: the *micro level* (level 1) related to entrepreneurs, their strategic behaviour, and aspirations related to their new venture; the *industry level* (level

2) related to the knowledge spillover context; and the *country level* (level 3). We will start with the micro level.

Ambitious Entrepreneurship: The Theory Perspective

We follow Stam et al. (2012) in suggesting that the term "entrepreneur" conflates two broad categories of individuals. In the first are those who are effectively self-employed, generating jobs primarily for themselves; here, Stam et al. (2012) applies the label of 'marginal entrepreneurship'. The second are termed 'ambitious entrepreneurs' (*ibid.*). They are the ones who, at the moment of venture creation, aspire to create large scale businesses that could impact the growth path of their local region or even the national economy (Colombelli et al. 2016). Hurst and Pugsley (2011) identify this distinction empirically; thus, they point out that when new start-ups were asked about their growth ambitions, 75% of respondents stated that "I want a size I can manage myself or with a few key employees" (2011, p. 96). New ventures that do not have an ambition to grow will not do so, as the ambition itself is a necessary condition for growth (Stam et al., 2012). This contrasts sharply with entrepreneurial firms whose owners have the ambition to create high impact new ventures, with objectives sometimes stated in terms of earning millions or even billions of dollars.

Among those who aspire to grow may be entrepreneurs who anticipate opportunities arising from market imperfections that is: arbitrageurs (Kirzner, 1973). In this work, however, we focus on individuals whose focus is venture growth by exploiting opportunities created by the process of learning through trial and error involved in both bringing to market *new products* and learning from *new markets*, which provide sustainable competitive advantage (Alverez and Barney, 2007). We posit, that there is a distinctive route from acquisition and generation of new knowledge (both by innovation and internationalisation) to the growth aspirations of

entrepreneurs. Those who follow this route we would label Schumpeterian entrepreneurs (Schumpeter, J., 1934 [2008]; see also: Stam et al., 2012; Stam, 2013).

Explaining this from the perspective of expectancy theory, the behaviour of individuals derives from their beliefs that their efforts will result in successful performance. This is based on three relationships, namely: (a) expectancy; (b) instrumentality, and (c) valence (Vroom, 1964; Manolova et al., 2008). While 'expectancy' refers to the belief that undertaking a certain effort would ensure certain level of performance, the 'instrumentality' underlines the relationship between performance and the desired outcome, and 'valence' signifies the satisfaction that the results may bring (Vroom, 1964). Expectancy theory has been adopted to study entrepreneurial behaviour: linking individual beliefs in skills and abilities to entrepreneurial intentions (Wiklund, Davidsson, and Delmar, 2003); studying the relationship between growth aspirations and actual growth (Wiklund and Shepherd, 2003); and exploring how entrepreneurs' aspirations are shaped by entrepreneurs' human capital and situational constraints such as network contacts (Manolova et al., 2008). Building upon this, we further propose the mechanism whereby entrepreneurs' growth aspirations are shaped by their strategic orientation of innovation and internationalisation, jointly with the contextual environment.

The strategic logic of knowledge generation and acquisition

There are a growing number of studies in entrepreneurship which highlight the central role of strategy for the performance of new ventures (Ketchen et al. 2007; Siren et al. 2012). Given their limited stock of knowledge and their lack of market power, creative start-ups develop opportunities by strategic engagement in a trial and error learning process (Alvarez and Barney, 2007), generating competitive advantages (Ketchen et al. 2007). According to Bingham et al. (2007), the strategic logic that drives entrepreneurs' decision to select certain processes (e.g. product or process innovation, exporting, acquisition etc.) also enables them to identify, capture and exploit profitable opportunities. That in turn creates a sustainable performance advantage by capturing attractive but fast-moving opportunities sooner and more effectively than competitors. These activities constitute the strategies of entrepreneurial firms in dynamic markets (Bingham and Eisenhardt, 2008) and pursuing them has been compared to surfing: "performance comes from catching a great wave at the right time, even though the duration of the wave is likely to be a short and precarious 'edge of chaos' experience" (Bingham, Eisenhardt and Furr, 2011: 76). By allowing entrepreneurs to accumulate experience and knowledge, these processes help to form dynamic capabilities and to facilitate further strategic learning (Siren et al., 2012), thereby allowing them to translate the knowledge into heuristics for future decision-making (Bingham et al., 2007).

Building on this perspective, we focus on two elements of new venture strategy in the firms' early days: the decisions as to whether to generate new knowledge through innovation, which we classify in terms of (i) new products or (ii) new processes, and whether to seek knowledge acquisition internationally via (iii) producing, at least in part, for international customers. We propose that such choices represent emergent strategies that imply 'tacit learning in path dependent process' by creative entrepreneurs (Alvarez and Barney, 2007: 17). This process enhances their set of opportunities and therefore affects their growth aspirations, consistent with expectancy theory discussed above.

An early strategic choice for an entrepreneur is whether to enter the market with a new product or service, or whether to adopt the pre-existing supply model. In the latter case, the new venture will be largely replicating the technologies and products of existing firms, which will probably push entrepreneurs in the direction of cost-based strategies. Yet, entry based on new products or technologies is likely to imply greater uncertainty because the business model is not yet established and because new products may face initial consumer resistance; factors that may also restrict the availability of finance (Parker, 2018). However, the evidence suggests

that if entrepreneurs do adopt a strategy to innovate, on average this will lead to a superior postentry performance (Arrighetti and Vivarelli, 1999); survival (Colombelli et al, 2016) and growth (Love and Roper, 2015). At the same time, Kolvereid and Isaksen (2017) found innovation to be correlated positively with growth aspirations, though not with actual growth. The explanation of this apparent inconsistency is provided by Stam and Wennberg (2009): innovation is a high-risk high-gain strategy; it may not improve median growth, but it may have positive effect on the likelihood of emergence of 'superstar' high growing firms.

More specifically, product innovation can allow the firm to improve its market position visà-vis its rivals through product differentiation. Likewise, process innovation can boost a firms' productivity, profitability and employment growth (Sakellaris, 2004; Becker and Egger, 2013). Arrighetti and Vivarelli (1999: 932) suggest that 'since firms generally start very small /.../ they decide to hire new employees only in the case of very positive expectations regarding current and future incomes', and that in turn these expectations are positively affected by their ability to innovate. This is the core argument for us, which is further reinforced by Kolvereid and Isaksen's (2017) findings above. Similarly, McKelvie et al. (2017), drawing on the sample of the Swedish firms, show that it is particularly the engagement of firms in product innovation and in market information transmission that enhances the relationship in young firms between their growth orientation and the actual growth of their new venture.

Entrepreneurs face a further strategic choice, namely whether to limit their business initially to the domestic market or whether to internationalize from the outset. The benefits of internationalisation arise in part because the potential market becomes far larger, permitting more rapid scaling up (Schwens et al. 2017). The decision of new ventures in expanding overseas is linked to new opportunities and the extension of the firm's business model to new contexts, yet in those, the firm may face a liability of foreignness (Wright et al. 2005). Such strategic moves allow start-ups to expand the diversity and novelty of their knowledge base and to reach beyond prevailing norms in thinking about business options (Capelleras et al., 2018). Thus, such firms may be able to appropriate local technologies that have been developed elsewhere (Mthanti and Ojah, 2017) and implement new improvements while adapting their products to local conditions and needs (Baumol, 2010). The liability of foreignness implies that these firms need to be more efficient than their competitors in order to sell their products abroad, but exporting firms may also gain a sustained advantage from the knowledge generated by their international experiences. For example, they may learn from their foreign competitors, customers and suppliers how to raise productivity, cut costs and develop more attractive products. These types of inter-organisational learning derive from the firm's broader network of exchange partners (Bruneel et al., 2010).

Thus, we argue that a strategic logic of opportunity with respect to knowledge generation and acquisition via any or all of the strategies of product innovation, process innovation, and internationalisation allows entrepreneurs to gain temporary competitive advantages (Wiggins and Ruefli, 2005). Put another way, entrepreneurs generate quasi-rents stemming from the new technologies, new products, and access to more heterogeneous customer base, and these in turn affect their growth aspirations via the expectancy mechanism: these entrepreneurs become superior in their ability to identify, grasp, and synthesise potential strategic information, and that this positively affects their growth aspirations. This leads us to propose the following:

Hypothesis 1: The engagement of entrepreneurs in (*a*) product innovation, (*b*) process innovation, and (*c*) internationalisation will positively influence their growth aspirations.

Schumpeterian entrepreneurship in knowledge-intensive contexts

We next consider how a new firm's growth aspirations may be affected by operating in a knowledge-rich business environment. In R&D-rich environments, there are typically significant gains from cooperation (Baumol, 2010). Furthermore, environments dense in R&D

imply competitive pricing of technology and of innovation transfers; that benefits new innovative entrants in particular (*Ibid.*). Innovators-entrepreneurs may not be efficient producers initially, at least until they have fully scaled up, and therefore dense markets, where they can 'sell licences to large firms that are in a position to undertake such activities' (*Ibid.*: 108), entail performance-enhancing opportunities.

Furthermore, knowledge and ideas for new ventures often originate from entrepreneurs interacting with other economic agents engaged in R&D activities (Stam and Wennberg, 2009). In knowledge-intense environments, interactions lead to entrepreneurial opportunities via knowledge spillovers (Audretsch and Keilbach, 2007, 2008) with alternative formulations of new ideas or processes being combined and recombined in the search for sustainable competitive advantage. Taken together, knowledge spillovers go some way to explain the success of new ventures (Agarwal, Audretsch and Sarkar, 2007).

We propose that knowledge-intensity should be considered not only with respect to geographic location, as is the standard approach in the literature, but also concerning the industry in which the entrepreneur is located (Audretsch, 1995). Thus, not only are knowledge spillovers localized but that they are also heterogeneous across industries. New ventures can benefit disproportionately from knowledge spillovers (Audretsch and Keilbach, 2007; 2008), and the impact is greater for knowledge-intensive industries at earlier stages of their life cycle (Audretsch, 1995). This implies that knowledge spillovers should be treated as industry- as well as geographically specific. Hence, the Marshall—Arrow—Romer model (Glaeser et al., 1992) focuses on localized knowledge spillovers between firms in a given industry. The assumption is that knowledge externalities exist predominantly for firms within the same industry, and therefore that knowledge spillovers across industries are less important. This leads us to specify knowledge spillovers in terms of both industry and country.

Hence, building upon the knowledge spillover theory of entrepreneurship (Audretsch and Keilbach, 2007, 2008; Agarwal, Audretsch and Sarkar, 2007), we posit that the generation of knowledge in industry-country groupings provides an important source of entrepreneurial opportunities, which is likely to enhance entrepreneurial growth aspirations. This argument underlies our second hypothesis:

Hypothesis 2: *Knowledge intensity in a particular sector in a country has a positive effect on the entrepreneur's growth aspirations.*

We have argued that the entrepreneurs' strategic orientation towards innovation and internationalisation as well as the knowledge intensity of industry-country groups will both have a positive effect on entrepreneurial growth aspirations. We further propose that these factors will be mutually reinforcing.

First, in knowledge-intensive environments, not all entrepreneurs benefit equally. We propose that opportunities within knowledge-rich contexts are likely to be seized upon mainly by entrepreneurs who pursue (innovation and internationalisation) strategies of knowledge generation and acquisition from the start of their business operation. Their enhanced acquisition of knowledge from the research rich environments will make aspiring to growth more likely. This is because strategically driven entrepreneurs exhibit a greater ability to grasp new opportunities that emerge within knowledge-intensive environments. Thus, entrepreneurs making strategic choices to introduce product and process innovations or to internationalize will simultaneously benefit more from internalising environmental business knowledge, further enhancing their growth aspirations.

Furthermore, benefits from dense markets for transfers of innovation and of research outcomes, based on competitive prices (Baumol, 2010), discussed above, accrue predominantly to most innovative ventures.

We therefore propose that both the knowledge intensity of the external industrial environment, and learning opportunities offered by exporting will reinforce the effects of innovation. Thus, we hypothesise a multilevel relationship such that:

Hypothesis 3: *High knowledge intensity in a particular sector in a country positively moderates the relationship between entrepreneurs'* (*a*) *strategic engagement in product innovation,* (*b*) *process innovation,* (*c*) *internationalisation, and their growth aspirations.*

Overall, our hypotheses are summarised in Figure 1.

{INSERT FIGURE 1 ABOUT HERE}

DATA AND METHODOLOGY

Data

We construct a dataset to test our hypotheses by merging individual level data from the Global Entrepreneurship Monitor (GEM) with country-level R&D and macroeconomic variables obtained from the Word Bank "World Development Indicators" dataset (WB WDI). The GEM data were collected through the adult population surveys in 2001-2015; they cover 74 countries in our sample. We draw only on the category of *owners-managers of young firms* (under 3.5 years old) to explore new venture growth aspirations. This is because the notion of strategic engagement at the heart of this paper is more appropriately investigated within organisations which are beyond the nascent phase. For these young firms, innovation and internationalisation are strategic actions that have already been implemented and determined.

Dependent variable

Following our earlier discussion, we focus on entrepreneurial growth aspirations. We also note that prior research provides some evidence for a positive relationship between firm growth expectations and realized growth, and that low aspiration firms, which are the majority of all new ventures, rarely if ever grow (Wiklund and Shepherd, 2003; Kolvereid and Isaksen, 2017; McKelvie et al., 2017; for further overview: see Stam et al., 2012).

The dependent variable in our model is therefore entrepreneurial growth aspirations, measured by the growth in employment predicted by owner-managers of young firms. It represents the expected size of newly established ventures over a five-year horizon, capturing ambitious entrepreneurship (McKelvie et al. 2017). It is calculated as the logarithmic difference of the current and expected levels of employment five years hence (Stam et al., 2012).¹

Independent variables at the individual and country level related to our hypotheses

Our hypotheses explore the impact on entrepreneurial growth aspirations of three elements of the young firm's strategies, namely: product innovation, process innovation, and internationalisation. We measure the first two by using two variables related to product- and process innovation, as in Schøtt and Jensen (2016). Thus, an 'innovative product' (*InnovP*) in our dataset is drawn from the GEM question about whether "all, some, or none of your potential customers consider this product or service new and unfamiliar"; a dummy variable that takes the value of unity when all customers see the product as new. In turn, innovative processes, which for notational convenience we label 'innovative technology' (*InnovT*) are captured

¹ Employment not just employees: we combine the number of owner-managers reported by entrepreneurs with the number of employees. We are grateful to an anonymous referee for suggesting to us how to improve the quality of the measure through this correction.

through the question whether 'the technologies or procedures required for producing this product or service have been available for less than a year, or between one to five years, or longer than five years'. The variable takes the value of unity if 'technology is within less than one year old'; zero otherwise.

To indicate whether the entrepreneur is following a strategy of internationalisation, we use a variable denoting the '*Internationalisation*' of young firms, as in Capelleras et al. (2018). This is scored as a continuous variable originally ranging from '1', denoting that 'more than 90% of customers normally live outside the country', to '7' – 'none' of them. We reverse the scale of the original GEM variable for easier interpretation, with 1 now denoting no internationalisation and 7 indicating the highest level of export intensity. We further transform this ordinal scale into a continuous one, taking the middle points of the respective range for ordinal categories: 1=0; 2 =5.5 (<10% customers); 3=18 (>10%); 4=38 (>25%); 5=63 (>50%); $6=83 (>75\%); 7=95.5 (>90\% customers living abroad).^2$

Moving to the industry level (2), we follow the knowledge-spillover entrepreneurship literature (Audrestch & Keilbach, 2007) in testing Hypotheses 2, 3a-3c by measuring innovation and knowledge intensity of the start-up meso-environment through industry-level R&D intensity. This is measured as the ratio of R&D to value added within an industry, using an OECD taxonomy of economic activities (International Standard Industrial Classification Revision 4, ISIC 2-digit) (Galindo-Rueda and Verger, 2016)³.

² We are grateful to an anonymous referee for constructive suggestions on this and on other aspects of methodology. The GEM variable, focused on customers, fits the focus on learning much better than a traditional accounting variable related to proportion of sales. On the other hand, it would be very good to know the number of countries to which a new venture exports.

³ It might have been better to use country-sectoral rates, but unfortunately these are not available for our sample of countries.

Control Variables

We draw on the literature to specify a number of control variables both at the country and the individual levels. At the country level, the literature stresses the key role of the level of development, proxied here by per capita (pc) GDP at purchasing power parity (ppp). It has been established that entrepreneurial activity of all types is closely correlated with GDP per capita (for overview, see Estrin et al., 2019). We follow Estrin et al. (2013) in replacing per capita GDP (*l_LnGDPpc_ppp*) by dummy variables representing the five quintiles of its distribution (iq1-5). This helps to address a multicollinearity problem in relation to our instrumental variables that we discuss later on; the instruments - outgroup trust, and countrylevel R&D are correlated with GDP pc ppp if the latter is entered as a continuous variable. Even if we are losing some information, though not too much, from the use of quintile dummies, the specification is quite flexible towards potential nonlinearities. We also control for the annual growth rate of GDP (*l_GDPgrowth*) to reflect cyclical economic performance, expecting that entrepreneurs are less likely to launch ambitious projects in a recession (Koellinger and Thurik, 2012). We control for size of the national market using population size data, one-year lagged and taken in logarithmic form $(l_LnPop_size)^4$. We also include the density of established innovative businesses, expecting this to be negatively related to entrepreneurial growth aspirations because of competition. The innovation density measures are constructed as industry-country-year aggregates of respective innovation dummies for established businesses, separately for product and process (*InnovDensP* and *InnovDensT*).

At the individual level, we control for a variety of personal characteristics of entrepreneurs that have been found to influence the new venture growth (Parker, 2018). Previous research shows that entrepreneurs with higher educational attainment are more likely to direct their

⁴ We thank an anonymous referee for suggesting this control variable.

efforts towards high-growth activities (Autio, 2005), so we control for post-secondary education (EducPost). Middle-aged persons have also been found to be more likely to grow a business (Minniti et al., 2005), so we include the age of the entrepreneur (Age), using a quadratic form to allow for non-linearity (Age sq). We follow the literature (Estrin and Mickiewicz, 2011; Minniti et al., 2005) in using dummy variables for gender (Male); for individual experience of being a business angel in the past three years (BusAngel); and for social networking utilising a dummy variable with a value of unity denoting of whether the individual knows personally someone involved in a start-up (KnowsE). Last but not least, owning another existing business may also proxy for some learning effected embedded in earlier successful ventures; at the same time, it may raise the opportunity cost of a new involvement at a larger scale (Mickiewicz et al., 2017). Thus, we control for portfolio entrepreneurship (*PortfolioE*), introducing a dummy variable with '1' denoting entrepreneurs who are already owner-managers of established businesses (over 3.5 years old). Following Estrin et al. (2013), we also control for the current size of the firm (employment), expecting a higher initial level of employment to be negatively related to employment growth intentions (natural logarithm of current employment level, *lnL*). For definitions of all variables, data sources and descriptive statistics, see Table I below.

{INSERT Table I ABOUT HERE}

Methodology: Multilevel Modelling

We use multilevel modelling to address unobserved heterogeneity. Multilevel modelling takes account of the fact that the dataset has a hierarchical structure in which individuals represent level one, industry subsamples (ISIC 2-digit Revision 4) represent level two, and country-year subsamples represent level three. This allows us to control for clustering of the

data within a 2-digit industry-country-year subsample. Failure to do this would lead to biased results (Rabe-Hesketh al., 2005).

To obtain our level two industry identification variable (*TEA_ISIC2D*), first of all, we had to harmonize GEM ISIC 4-digit variable (*TEA_ISIC4D*), using most recent ISIC Revision 4 classification. For this we followed the United Nations Rev 3.1 and Rev 4 correspondence tables⁵ to recode *TEA_ISIC4D* prior 2010 (based on Revision 3.1) aligning it to *TEA_ISIC4D* Revision 4 classification. Second, we aggregated *TEA_ISIC* 4-digit variable to *TEA_ISIC* 2-digit variable, optimizing the number of observations within each 2-digit division.

We tested the appropriateness of employing Random Slope Model (RSM) vis-a-vis Random Intercept Model (RIM); the former allowing for both the intercept and slope of some variables to vary randomly across industry-country-year groups. More specifically, we tested whether the impact of entrepreneurs' product and process innovation engagement and export intensity is the same across industry-country-year groups by introducing random coefficients for these variables. The LR test statistic comparing RIM and RSM models was significant at the 1% level, justifying the use of RSM. This was further confirmed by the statistical significance of random slope coefficients for our individual-level innovation and exporting variables.

Model Specifications

As discussed above, we consider three strategic choices of entrepreneurs: two types of innovation, in product and process, and internationalization. We report results based on each in Table II, Models 1, 3, 5; next, in a more demanding Model 7, we include all of them in a single equation. This enables us to test hypotheses 1a, 1b and 1c, and 2. To test respectively

⁵ The United Nations ISIC Rev 3.1 and 4 correspondence tables can be accessed from the following URL: https://www.unescwa.org/sites/www.unescwa.org/files/events/files/event_detail_id_1596_revison4revison31en. pdf.

Hypotheses 3 a-c, we focus in Models 2, 4, and 6 on the two-way cross-level interaction results, exploring the conditional effect of knowledge-intensive environments on each of the three strategic choices singly at a time, and then jointly in Model 8.

To explore potential issues of multicollinearity, we followed Wooldridge (2015) in calculating variance inflation factors (VIF) for all our variables based on the full sample. We found no indication of multicollinearity problems with a mean VIF score being below the threshold of 10 consistently across all models (see Table II below and Table A.II in online Appendix for these results; see also the correlation matrix, reported in Table A.I online). In all models the mean VIF score is inflated by the age and age squared variables; as by the construction the two are highly correlated. Following Allison (2012) the inclusion of powers or products as a source of multicollinearity can safely be ignored.

Our baseline specification utilising both innovation types (RSM, reported in Model 7, Table II) is as follows:

 $EPG_{ijc} = \beta_{0} + \beta_{1}LnL_{ijc} + \beta_{2}LnAge_{ijc} + \beta_{3}LnAge_{-}sq_{ijc} + \beta_{4}Male_{ijc} + \beta_{5}EducPost_{ijc} + \beta_{6}PortfolioE_{ijc} + \beta_{7}BusAngel_{ijc} + \beta_{8}KnowsE_{ijc} + \beta_{9}InnovP_{ijc} + \beta_{10}InnovT_{ijc} + \beta_{11}Export_{ijc} + \beta_{12}R \& D_{jc} + \beta_{13}InnovDensP_{jc} + \beta_{14}InnovDensT_{jc} + \beta_{15}l_{-}GDPgrowth_{c} + \beta_{16}iq2_{c} + \beta_{17}iq3_{c} + \beta_{18}iq4_{c} + \beta_{19}iq5_{c} + \beta_{20}l_{-}LnPopSize_{c} + u_{c} + \omega_{ic} + \nu_{ij}InnovP_{ij} + \omega_{ij}Export_{ij} + \varepsilon_{ijc}(1)$

where EPG_{ijc} is our measure of entrepreneurial growth aspirations; and variables { LnL_{ijc} , $LnAge_{ijc}$, $LnAge_sq_{ijc}$, $Male_{ijc}$, $EducPost_{ijc}$, $PortfolioE_{ijc}$, $BusAngel_{ijc}$, $KnowsE_{ijc}$, $InnovP_{ijc}$, $InnovT_{ijc}$, $Export_{ijc}$ } represent individual-level direct effects; { $_{R & D_{jc}}$ } represent direct industry-level effect of R&D intensity; { $_{InnovDensP_{jc},InnovDensT_{jc}}$ } represent industry-countryyear mean effects of innovation density by established firms (product and technology); and { $_{l_GDPgrowth_{c},iq2_{c},iq3_{c},iq4_{c},iq5_{c},l_LnPopSize_{c}$ } represent the lagged values of the macroeconomic controls. The combination of { $u_{c}, \omega_{ic}, v_{ii}InnovP_{ii}, \varphi_{ii}InnovT_{ii}, \mu_{ii}Export_{ii}, \varepsilon_{iic}$ } is the random part of the equation, where u_c are the country-year level residuals, ω_{jc} are the industry-level residuals; $v_{ij}InnovP_{ij}$, $\varphi_{ij}InnovT_{ij}$ and $\mu_{ij}Export$ are the random slopes of individual-level variables measuring entrepreneurs' innovation and internationalisation respectively; and ε_{ijc} represents individual-level residuals.

RESULTS

Table II contains the results from using either innovative product (Model 1) or new process (Model 3) as our measures of entrepreneurs' strategic engagement in innovation, and earlystage internationalization (Model 5). These models can be used to test Hypotheses 1a-1c, and 2. The significance of the simultaneous effect is tested further in Model 7. As also already discussed, Models 2, 4 and 6 add interactive effects to test Hypotheses 3a -3c. Model 8 in Table II tests all three pairwise interactions jointly. Figures 2-4 plot the interaction effects graphically using -/+1 standard deviation range of values.

We find strong and largely consistent support for hypotheses H1a-H1c. The estimated coefficients on each of the three strategic choices, product and process innovation and internationalisation, are positive and significant at the 1% level in all three specifications capturing their direct effects on entrepreneurial growth aspirations (Model 1, 3, and 5). Even in the more demanding specification, where all three strategic choices are entered jointly (Model 7, Table II), they all retain their statistical significance.

{INSERT Table II ABOUT HERE}

We next consider the effect of knowledge-intensive industrial environment, proxied by R&D intensity in industry on entrepreneurial growth aspirations. We confirm its direct effect on entrepreneurial growth aspirations in Models 1, 3, 5 and 7 in support of Hypothesis 2.

Hypothesis 3 postulates that knowledge intensity in the business environment might positively moderate the way that entrepreneur's strategic engagement in innovation and internationalization influences new venture predicted growth. As the results show (Models 2, 4, 6), such relationships are strong and positive for all three types of strategic engagement. Interestingly, the benefits from knowledge-intense environment in industry accrue both to entrepreneurs with engagement in product innovation, and those who do not engage in product innovation, but the effect is marginally stronger for the former as evidenced in Figure 2. When we estimate strategic choices jointly, allowing also for their interactions with R&D intensity in an industry, we lose some significance of the benefits of knowledge intensity of an industry in the case of process innovation (the results hold at 10% level of significance). In addition, as evidenced in Figure 3, the differential effect between process and non-process innovators increases at higher level of R&D intensity (+1 st dev). Similarly, the differential effect of knowledge intensity of the industry environment on internationalization increases with a relatively higher R&D intensity of the industry (Figure 4).

{INSERT Figures 2-4 ABOUT HERE}

Robustness Checks

Next, we consider several econometric problems, of which the two most important ones relate to: (1) the fact that the strategic activities and growth aspirations are only observed for the sample of actual entrepreneurs, and therefore could be subject to a potential selection bias; (2) potential reverse causality between an entrepreneur's engagement in innovation and exporting, and an entrepreneur's growth aspirations. First, we address potential concerns about selection effects which arise because high growth aspirations entrepreneurs represent a subset of the people who have chosen to become entrepreneurs. We therefore model the entrepreneur's growth aspirations jointly with the entrepreneur's decision to enter entrepreneurship in the setting of the Heckman selection framework (Heckman, 1979). In the first stage, we utilize data on the rate of prevalence of informal finance to explain the decision to become an entrepreneur (for justification see: Estrin *et al.* 2013); the results of the first stage models are available on request. We go on to calculate the inverse Mills ratio and enter this as a control augmenting our equations. Second, we estimate jointly entrepreneurs' growth aspirations and each of the three strategic choices to address the reverse causality issue. We do this instrumentation one strategy at a time, using a pairwise approach to address a potential simultaneity bias between each of the strategies and entrepreneurial growth aspirations.

The inverse Mills ratio estimated in the first stage is found to be statistically significant, indicating the presence of selection bias, and so the results reported in Table A.II (online Appendix) correct for this problem. The regressions reported in Table A.II are estimated simultaneously in the setting of the framework of seemingly unrelated regression equations (SURE), where equations are linked by their disturbances (Zellner, 1962). We implement the SURE to estimate an Instrumental Variable model using the Stata module *cmp* that allows for modelling conditional mixed processes (Roodman, 2011). To choose an instrumental variable for the three strategic choices, which does not affect the growth aspirations, we follow Muethel and Bond (2013) to argue that the 'outgroup' trust variable is relevant to international business activity. We argue that it is also relevant for determining the innovation orientation of entrepreneurs if new products/services can be seen as the outcome of exchange of information with other entrepreneurs or strangers. We construct it as a scale variable based on three questions: 'Trusting people of other nationality', 'Trusting people of other religion', 'Trusting

people whom you met for first time', using the World Value Survey dataset (available from http://www.worldvaluessurvey.org/wvs.jsp). All three answers were reversed and combined into a scale with the higher value to denote more trust and were further aggregated to the country-year level. A scale was constructed based on the standardised values of these aggregates, with Cronbach's Alpha reliability coefficient being equal to 0.93. The second instrumental variable that we utilize to instrument strategic choices is national R&D expenditures (as % of GDP) obtained from the World Bank WDI dataset. We expect it to be positively associated with each of our three dimensions of strategic orientation, but not entrepreneurial growth aspirations, and we further confirm this empirically. We lag the R&D variable by one year ($l_R \& D$) and interact it with R&D intensity in an industry.

We also tested the robustness of our results by excluding those individuals who were reclassified from nascent to new business owners or were reported as belonging to both categories⁶. The results remained robust; due to a space limit we do not report them here, but they are available upon request.

The self-reported variables derived from a single data source (in our case: GEM) may give rise to potential problem of common methods bias. However, we argue that our results do not suffer from this for the following reasons: (1) we test homogeneity of the scale of all four self-reported measures related to our dependent variable and the variables we use to test the hypotheses (innovativeness defined by technology and product, export intensity and growth aspirations), using Cronbach's Alpha.⁷ The correlation between all four variables is not significant enough for them to form a uniform scaling; (2) we interact our key individual-level variables with an industry-level knowledge production intensity; that further eliminates

⁶ We thank an anonymous referee for suggesting this robustness test.

⁷ It would not be appropriate to combine the two measures of innovation into a single scale because Cronbach's Alpha was low (0.19), and so we present the results for each both separately and when they enter the regression jointly alongside each other.

potential risk of common methods variance bias through the interaction of two levels with data representing each of the levels coming from two different data sources (Engelen et al., 2014).

The results of the various robustness tests are reported in Table A.II (online Appendix). The table indicates that the results related to all three strategic choices hold after addressing the issues of both selection bias and potential reverse causality. However, the findings are marginally weaker for entrepreneurs engaged in process innovation and exporting⁸ in more industrial knowledge-intensive contexts (Figures A.1-A.3 in the online Appendix).

Turning to the control variables, the pattern conforms to expectations and findings elsewhere in the literature. First, we note that the initial level of employment is negatively and significantly related to entrepreneurial growth aspirations. Also, consistently across all specifications but for the product innovation regression testing the robustness to potential reverse causality, we find a positive effect for product innovation density in an industry on entrepreneurial growth aspirations. The presence of innovative products among established firms in an industry is likely to trigger a new entry to the market due to a demonstration effect and entrepreneurs adopting copy-cat ideas. In contrast, we find the inverse effect for process innovation density. The latter is likely to capture the investment spikes (Sakellaris, 2004), associated with a prospective gain in productivity of established firms. This threatens start-ups to be ousted from the market via competition. Interestingly, the effect only appears in robustness checks across all three specifications (Table A.II, online Appendix).

⁸ In our internationalization model (model 11, Table IV), the two instruments, namely outgroup trust and R&D expenditure at a country level, become marginally insignificant in explaining internationalization of entrepreneurs. We further perform Durbin-Wu-Hausman test for endogeneity, and as part of this procedure, we test the validity of our instruments in exporting equation, using Hansen's test for overidentifying restrictions. Hansen's J chi2(3) = 3.87873, p = 0.2749, which validates our choice of instruments.

Our results provide some evidence for a bell-shaped relationship between age and entrepreneurial growth aspirations (Table A.II). Higher or postsecondary education, and being a male is also positively associated with growth aspirations, as is previous experience as a business angel. Being a portfolio entrepreneur has a significant positive effect on growth aspirations. The impact of knowing other entrepreneurs is always highly significant and positive. We find a weak positive effect of GDP growth on growth aspirations, as well as some effects from the level of economic development. Finally, we find positive and significant effect of population size for both product and process innovation, and growth, but negative for international orientation. The latter suggests that entrepreneurs in smaller-sized countries tend to become global from inception to overcome size constraints of local markets.

DISCUSSION

We have developed a theoretical framework that we label Schumpeterian, because it seeks to understand the linkages between knowledge creation and acquisition and high growth aspirations of entrepreneurs. Entrepreneurs make strategic choices to engage in knowledge acquisition both via product and process innovation and via internationalisation, and in so doing, they are also better able to benefit from the knowledge intensity of their sector. Emphasising the strategic logic of opportunity formation at the early stage of operations (Alvarez and Barney, 2007), we validate the importance of these different channels of knowledge acquisition. Extending expectancy theory, we posit that the resulting enhanced opportunities lead to higher growth aspirations. In particular, we hypothesize that the new innovations in products and in processes as well as the choice to seek foreign customers are important determinants of entrepreneurial growth aspirations. We suggest the transmission mechanism is entrepreneurial process based and operates through trial and error, and exposure to a knowledge-intensive business environment and to international markets, leading to the

development of capabilities and resources. This strengthens the beliefs of entrepreneurs that their efforts will allow them to achieve their goals, raising the level of entrepreneurial aspirations; a process consistent with expectancy theory.

Our empirical work provides evidence consistent with our hypotheses. Thus, as predicted, the relationship between product innovation, process innovation, the range of foreign customers and growth aspirations is found to be positive and the finding is robust across a variety of specifications including addressing potential reverse causality. The relationship between product innovation and growth aspirations has a slightly greater impact than the other two strategic engagements, consistent with Stam and Wennberg's (2009) and Kolvereid and Isaksen's (2017) results. This may also be in line with that branch of the literature that stresses the sequential aspects of product and process innovation, with product innovation appearing first and leading to the second, and therefore being of relatively higher importance (Hullova, Trott and Simms, 2016). If the second type of innovation amplifies the positive effect of the first, it also implies positive synergies when both are present.

Thus, we suggest that the most important aspect of the strategic choice to innovate by new ventures concerns new *products* rather than new *technology*. However, as hypothesised and supported by the results, the two strategic choices are synergic: entrepreneurs are more likely to have high growth aspirations when they engage in both types of innovation (product- and process-related) jointly. This finding is consistent with the stress that Hullova et al. (2016) place on the value of complementarity. We add to the complementarity argument, illustrating the important role of exporting jointly with engagement in innovation in facilitating entrepreneurial growth aspirations (Love et al., 2010; Love and Roper, 2015).

Furthermore, as highlighted by Wright et al. (2015), the role of the business environment in entrepreneurial growth is still not well understood. We follow the literature in proposing that a

more knowledge intensive environment will naturally provide higher growth opportunities for entrepreneurs to exploit. Our empirical work goes on to explore the moderating effects of knowledge intensive industrial environments on the impact of strategies on growth aspirations. We find that the positive impact of the sectoral knowledge intensity on growth aspirations is amplified by entrepreneurs' engagement in all three types of strategies: product and process innovation, and internationalisation. At the same time, the moderating effect of knowledge intensity is statistically weaker in the case of process innovation and this could be attributed to a steeper learning curve for entrepreneurs in making a productive use of new technology after its introduction (Sakellaris, 2004).

The findings suggest that opportunities within more knowledge-intense environments tend to accrue primarily to new ventures pursuing the strategic logic of engaging in product and process innovation activities and internationalisation. A knowledge-intensive environment makes innovation-oriented ventures more open to the continuous flow of growth opportunities, enhancing expectancies of entrepreneurs and their aspirations.

Finally, we consider two interesting findings which are not our core results. First, consistently across almost all specifications, we find a positive effect of the variable representing the industrial density of product innovation. In contrast, we also find that the variable controlling for the industrial density of technology innovation is significant across all robustness specifications and is found to negatively affect the growth aspirations of entrepreneurs. It seems that new technologies developed by incumbent firms create some entry barriers that discourage young firms to grow. The negative effect of process innovation density may be attributed to the much steeper learning curve for start-ups (as opposed for established firms) to make productive use of new technology, probably because of the shortage of the resources needed, e.g. skilled labour or financial resources to absorb it, and in providing

training to existing staff operating a new piece of equipment. In turn, high density of new product innovation may be a proxy of expanding consumer (or business clients) markets, which we are unable to measure directly, apart from the rate of GDP growth.

Second, being an owner-manager of another already established business consistently comes as the strongest and the most significant individual level effect across all the specifications. Thus, while we focus on learning-by-doing, there are also learning effects from experience, which are likely to play an important role for serial entrepreneurs, enhancing their aspirations. However, the difficulty in interpreting the positive effect of serial entrepreneurship on growth aspirations is that it could also be explained by better resource endowment, for example these entrepreneurs may be in a good position to use the financial resources the already accumulated to expand (Mickiewicz et al., 2017). Finally, there may be another selection mechanism at work: given opportunity cost of time that could be spent on managing the existing older venture, these entrepreneurs only undertake new ventures with significant growth potential.

CONCLUSIONS

The commonly used measures of entrepreneurship, including self-employment and the GEM indicators of nascent and young entrepreneurial activity, only imperfectly capture the elements of new ventures critical to development, especially those of Schumpeterian nature. Many entrepreneurial firms are created to provide employment for their founders and perhaps to their families (Stam et al., 2012). In emerging markets, such entry may take the form of "necessity" entrepreneurship. In developed economies, to this, one must add the creation of small firms for lifestyle reasons, including increased employment flexibility or to attain other personal goals (Stephan et al., 2015). Furthermore, in developed economies entrepreneurial

skills may also be effectively utilised within large, efficient business firms (Stam, 2013). Thus, the measures of entrepreneurial entry are noisy as indicators of economic dynamism.

Responding to this, we focus research attention on a subset of new ventures, namely on those which have survived the critical creation phase, and which are now contemplating growth. Our dependent variable is growth intentions, a proxy of which is usually labelled as growth expectations or aspirations (Stam et al., 2012), which fits into framework of expectancy theory. We build upon the latter, and relate entrepreneurs' ambitions not only to the characteristics of the entrepreneur, as has been central in much of the expectancy theory literature, but to critical elements defining their strategy and to the sectoral context in which they operate. We focus on the entrepreneur's strategic logic of opportunity, a concept, which we broaden by including product and process innovation, and internationalisation. Building on Alvarez and Barney (2007) we link such strategic behaviour to learning and to creation of new opportunities by entrepreneurs. At the sectoral level, we concentrate on business opportunities resulting from knowledge generated by others (R&D intensity in industry), and its amplifying effects on the relationship between strategic behaviour and growth aspirations.

We propose that a multidirectional strategic engagement of entrepreneurs with respect to innovation and internationalisation will lead to higher entrepreneurial growth aspirations, and further confirm this empirically. We also find that the entrepreneurs with a strategic focus on process innovation and acquiring foreign customers are likely to benefit most from more knowledge-intensive industrial environments.

Our study has important ramifications for researchers and policy makers as well as entrepreneurs. For researchers, it suggests that the definition of types of entrepreneurial activity in theoretical and empirical work should be more finely grained, so that the distinctions can be drawn between new firms created to provide employment for their founder (and their friends and family), and new ventures, which have the objective of growth. Within the latter category,

29

we propose to focus on a further important subset of Schumpeterian entrepreneurs, for whom, unlike for Kirzner's (1973) arbitrageurs, growth aspirations result from expanding opportunity set generated by knowledge augmenting activities.

Overall, our study is an early step in identifying linkages between innovation, entrepreneurship and strategy theories, by articulating the Schumpeterian mechanism of how entrepreneurs' strategic decisions to innovate and to win foreign customers are likely to lead to higher growth ambitions. These insights allow us to bridge the gap between the innovation, strategic management and entrepreneurship literatures by articulating the importance of knowledge acquisition, and of identifying strategies for entrepreneurs to gain from opportunity discovery and creation. This line of enquiry may in time lead to a better understanding of the micro-foundations of Schumpeter's (1934 [2008]) proposition that (ambitious) entrepreneurship must be closely aligned with innovation. We believe that the innovation and entrepreneurship literatures have been drifting apart, and it may be a good time to reconnect them within the Schumpeterian tradition.

At the same time, a limitation we share with much of other research on innovation and entrepreneurship is that we consider the entrepreneur within a single venture. From this perspective, entrepreneurial success may appear less likely than it is. Levie, Don and Leleux (2011) offer a succinct analysis of evidence, questioning the long-established claim that entrepreneurial failure is common (seeGeroski, 1995; Headd, 2003). The discontinuation rates of new businesses are lower than typically claimed, and many discontinuations are not failures. This is where more research is needed, in order to focus on the entrepreneur (or on the entrepreneurial team) as the carrier of acquired knowledge; the positive effect on entrepreneurial aspirations may be carried over to the next venture. Thus, while we focus on learning-by-doing (by adopting innovation and internationalisation strategies) during the early stage of the new venture, consistent with the Alvarez and Barney (2007) perspective on 'creative entrepreneurship', an equally important question is how entrepreneurs benefit from their experience in earlier ventures, both unsuccessful and successful. A very significant coefficient in our own results on ownership of other (established) business(es) is a clear indication that these effects are important.

Another clear limitation is that we lack a time dimension in our study. In particular, we take internationalization and innovation as both occurring in the early stage of the new venture, but we cannot identify the actual sequence. As argued by Love, Roper, and Hewitt-Dundas (2010), firms "generate knowledge inputs for innovation through forward linkages to customers. This may reflect either formal or informal knowledge sharing, but provides an indication of the potential importance of, say, knowledge of customers' preferences in shaping firms' innovation success" (*Ibid.*: 986). In addition, Love et al. (2010) posit that competitors represent another source of innovation effects which act to enhance learning. We see these arguments as applying to entrepreneurs with a wider base of foreign customers in particular. Likewise, exposure to foreign markets implies more exposure to competitors. This is why exporting may be a source of knowledge that leads to innovative activities. However, such dynamic, learning effects are impossible to identify with our data.

Our study also has implications beyond the academic community. The strategic orientation of new ventures with respect to innovation can be influenced by the flow of information at the industrial level made available by governmental and non-governmental support agencies. This supplements previous findings about geographically based agglomeration effects. Because aspects of strategic orientation and environmental knowledge diffusion are mutually reinforcing, this suggests that the returns to any particular policy supporting each of these elements will be greater: a comprehensive policy will work best.

As regards entrepreneurs, our study suggests that to remain competitive in a dynamic market environment, entrepreneurs should not assume that a one-off experience of being engaged in a high-impact activity, such as innovation or exporting, is sufficient. Rather, entrepreneurs must translate their experience into articulated heuristics that produces patterning of highperforming organisational activity, including, for example, the ways to innovate or export that are central to the development of growth capabilities. Such activities will be based on the search for competitive advantage which, through the generation of new products, processes, and entering new markets, can lead to wealth creation sustainable over time.

REFERENCES

- Agarwal R., Audretsch D.B., & Sarkar M.B. (2007). The process of creative construction: Knowledge spillovers, entrepreneurship and economic growth, *Strategic Entrepreneurship Journal 1*(3-4), 263-286.
- Allison, P., 2012. When can you safely ignore multicollinearity. *Statistical Horizons*, 5(1).

Alvarez, S., & Barney, J. (2007). Discovery and creation: alternative theories of entrepreneurial action. *Strategic Entrepreneurship Journal*, *1*(1-2), 11-26.

- Arrighetti, A., & Vivarelli, M. (1999). The role of innovation in the post entry performance of new small firms: evidence from Italy. *Southern Economic Journal* 65(4), 927-39.
- Audretsch, D. B. (1995). Innovation and industry evolution. Cambridge, MA: MIT Press.
- Audretsch, D. B. & Keilbach, M. (2007). The theory of knowledge spillover entrepreneurship. *Journal of Management Studies*, 44(7), 1242-1254.
- Audretsch, D. B. & Keilbach, M. (2008). Resolving the knowledge paradox: Knowledge spillover entrepreneurship and economic growth, *Research Policy* 37(10), 1697–1705.
- Autio, E. (2005). Global Entrepreneurship Monitor: 2005 Report on high-expectation entrepreneurship. London Business School and Babson College, London, U.K., and Babson Park, MA.
- Autio, E., & Acs, Z. (2010). Intellectual property protection and the formation of entrepreneurial predicted growth. *Strategic Entrepreneurship Journal* 4(3), 234–251.
- Autio, E., Kenney, M., Mustar, P., Siegel, D., & Wright, M. (2014). Entrepreneurial innovation: The importance of context. *Research Policy*, 43(7), 1097-1108.
- Autio, E., & Rannikko, H. (2016). Retaining winners: Can policy boost high-growth entrepreneurship?. *Research Policy*, 45(1), 42-55.

- Baumol, W. J. (2010). *The microtheory of innovative entrepreneurship*. Princeton: Princeton University Press.
- Baumol, W. J., Litan, R. E., & Schramm, C. J. (2007). *Good Capitalism, Bad Capitalism, and the Economics of Growth and Prosperity*. New Haven and London: Yale University Press.
- Becker, S. O. & Egger, P. H. (2013). Endogenous product versus process innovation and a firm's propensity to export. *Empirical Economics*, 44(1), 1-26.
- Bingham, C., Eisenhardt, K., & Furr, N. (2007). What makes a process a capability? Heuristics, strategy and effective capture of opportunities. *Strategic Management Journal*, 1(1-2), 27-47.

Bingham C., & Eisenhardt, K. (2008). Position, leverage and opportunity: a typology of strategic logics linking resources with competitive advantage, *Managerial and Decision Economics*, 29(2-3), 241-256.

- Bingham, C., Eisenhardt, K., & Furr, N. (2011). Which strategy when? *MIT Sloan Management Review*, *53*(1), 71-78.
- Bruneel, J., H. Yli-Renko, & Clarysse, B. (2010). Learning from experience and learning from others: how congenital and interorganisational learning substitute for experiential learning in young firm internationalisation. *Strategic Entrepreneurship Journal*, *4*(2),164-182.
- Capelleras J. L., Martin-Sanchez V., Rialp J., & Shleha W. (2018). Entrepreneurs' export orientation and growth aspirations: The moderating role of individual human capital. In: Bosio G., Minola T., Origo F., & Tomelleri S. (eds) *Rethinking Entrepreneurial Human Capital*. Cham: Springer, 63-87.
- Colombelli, A., Krafft, J. & Vivarelli, M. (2016). To be born is not enough: the key role of innovative start-ups. *Small Business Economics*, 47(2), 277-291.
- Engelen, A., Kube, H., Schmidt, S., & Flatten, T. C. (2014). Entrepreneurial orientation in turbulent environments: The moderating role of absorptive capacity. *Research Policy*, 43(8), 1353-1369.
- Estrin, S., Korosteleva, J., & Mickiewicz, T. (2013). Which institutions encourage entrepreneurial growth aspirations? *Journal of Business Venturing*, 28(4), 564–580.
- Estrin, S., & Mickiewicz, T. (2011). Institutions and female entrepreneurship. *Small Business Economics*, *37*(4), 397–415.
- Estrin, S., Mickiewicz, T., Stephan, U., & Wright, M. (2019). Entrepreneurship in Emerging Markets. In R. Grosse & K. Meyer (eds.) *The Oxford Handbook of Management in Emerging Markets* (p. 457-494). Oxford: Oxford University Press.

- Galindo-Rueda, F. & Verger, F. (2016). OECD Taxonomy of Economic Activities Based on R&D Intensity, OECD Science, Technology and Industry Working Papers, 2016/04, OECD Publishing, Paris. http://dx.doi.org/10.1787/5jlv73sqqp8r-en.
- Geroski, P.A. (1995). What do we know about firm entry, *International Journal of Industrial Organization*, *13*(4), 421-440.
- Glaeser, E., Kallal, H., Sheinkman, J. & A. Schleifer. (1992), Growth in cities, Journal of Political Economy, 100(6), 1126-1152.
- Headd, B. (2003). Redefining business success: Distinguishing between closure and failure, *Small Business Economics*, 21(1), 51–61.
- Heckman, J., (1979), Sample selection bias as a specification error, *Econometrica*, 47, 1, 153-61.
- Hullova, D., Trott, P., & Simms, C. D. (2016). Uncovering the reciprocal complementarity between product and process innovation. *Research Policy*, *45*(5), 929-940.
- Hurst E., & Pugsley B. (2011). What do small businesses do? *Brookings Papers on Economic Activity*, 43(2), 73–142.
- Ketchen D., Ireland, R., & Snow, C. (2007). Strategic entrepreneurship, collaborative
- innovation, and wealth creation, Strategic Entrepreneurship Journal, 1(3-4), 371-385.
- Kirzner, I. (1973). Competition and Entrepreneurship. Chicago: University of Chicago Press.
- Kolvereid, L., & Bullvag, E. 1996. Growth intentions and actual growth: The impact of entrepreneurial choice. *Journal of Enterprising Culture*, 4(1), 1–17.
- Kolvereid, L., & Isaksen, E. J. (2017). Expectations and achievements in new firms. *Journal* of Small Business and Enterprise Development, 24(3), 649-668.
- Koellinger, P., & Thurik, A. (2012). Entrepreneurship and the business cycle. *Review of Economics and Statistics*, 94(4), 1143-1156
- Levie, J., & Autio, E. (2011). Regulatory burden, rule of law, and entry of strategic entrepreneurs: An international panel study. *Journal of Management Studies*, 48(6), 1392– 1419.
- Levie, J., Don, G. & Leleux, B. (2011). The new business mortality myth. In: Hindle, K. & Klyver, K. (eds.) Handbook of Research on New Venture Creation (pp. 194-215). Cheltenham, UK: Edward Elgar.
- Love, J. H., & Roper, S. (2015). SME innovation, exporting and growth: A review of existing evidence. *International Small Business Journal*, *33*(1), 28-48.

- Love, J. H., Roper, S., & Hewitt-Dundas, N. (2010). Service innovation, embeddedness and business performance: Evidence from Northern Ireland. *Regional studies*, *44*(8), 983-1004.
- Manolova, T. S., Carter, N. M., Manev, I. M. & Gyoshev, B. S. (2007). The differential effect of men and women entrepreneurs' human capital and networking on growth expectancies in Bulgaria. *Entrepreneurship Theory and Practice*, 31(3), 407-426.
- McKelvie, A., Brattström, A. & Wennberg, K. (2017). How young firms achieve growth: reconciling the roles of growth motivation and innovative activities. *Small Business Economics*, 49(2), 273-293.
- Meyer, K. and Sinani, 2009, "When and Where does foreign direct investment generate positive spillovers? A meta-analysis", *Journal of International Business Studies*, 40, pp. 1075-1094.
- Mickiewicz, T., Nyakudya, F. W., Theodorakopoulos, N., & Hart, M. (2017). Resource endowment and opportunity cost effects along the stages of entrepreneurship. *Small Business Economics*, 48(4), 953-976.
- Minniti, M., Arenius, P., & Langowitz, N. (2005). Global Entrepreneurship Monitor: 2004 Report on Women and Entrepreneurship. Centre for Women's Leadership at Babson College. London: London Business School.
- Mthanti, T., & Ojah, K. (2017). Entrepreneurial orientation (EO): Measurement and policy implications of entrepreneurship at the macroeconomic level. *Research Policy*, *46*(4), 724-739.
- Muethel, M., & Bond, M. H. (2013). National context and individual employees' trust of the out-group: The role of societal trust. *Journal of International Business Studies*, 44(4), 312-333.
- Parker, S. C. (2018). *The Economics of Entrepreneurship*. Cambridge, UK: Cambridge University Press.
- Rabe-Hesketh, S., Skrondal, A., & Pickles, A. (2005). Maximum likelihood estimation of limited and discrete dependent variable models with nested random. *Journal of Econometrics*, 128(2), 301-323.
- Roodman, D. (2011). Estimating fully observed recursive mixed-process models with cmp, *STATA Journal*, *11*(2), 159-206.
- Sakellaris, P. (2004). Patterns of plant adjustment. *Journal of Monetary Economics*, 51(2), 425-450.

- Schøtt, T., & Jensen, K. W. (2016). Firms' innovation benefiting from networking and institutional support: A global analysis of national and firm effects. *Research Policy*, 45(6), 1233-1246.
- Schumpeter, J. (1934 [2008]). *The Theory of Economic Development*. Brunswick, NJ: Transaction Publishers.
- Siren, C., M. Kohtamaki, & Kuckertz, A. (2012). Exploration and exploitation strategies, profit performance, and the mediating role of strategic learning: escaping the exploitation trap, *Strategic Entrepreneurship Journal*, 6(1),18-41.
- Schwens, C., Zapkau, F.B., Bierwerth, M., Isidor, R., Knight, G. & Kabst, R. (2017). International entrepreneurship: A meta-analysis on the internationalization and performance relationship. *Entrepreneurship Theory and Practice*, 42(5), 734-768.
- Stam, E. (2013). Knowledge and entrepreneurial employees: a country-level analysis. Small Business Economics, 41(4), 887–898.
- Stam, E., Bosma, N., Van Witteloostuijn, A., De Jong, J., Bogaert, S., Edwards, N., & Jaspers,
 F. (2012). Ambitious entrepreneurship. A Review of the Academic Literature and New Directions for Public Policy. Advisory Council for Science and Technology Policy (AWT) and the Flemish Council for Science and Innovation (VRWI).
- Stam, E., & Wennberg, K. (2009). The roles of R&D in new firm growth. Small Business Economics, 33(1), 77-89.
- Stephan, U., Hart, M., Mickiewicz, T., & Drews, C. C. (2015). Understanding motivations for entrepreneurship. London, UK: Department for Business Education and Skills.
- Vroom, V.H. (1964). Work and Motivation. New York: Wiley.
- Welter, F. (2011). Contextualizing Entrepreneurship—Conceptual Challenges and Ways Forward. *Entrepreneurship Theory and Practice*, 35(1), 165–184.
- Wiggins, R.R., & Ruefll, T.W. (2005). Schumpeter's ghost: is hypercompetition making the best of times shorter? *Strategic Management Journal*, 26(10), 887–911.
- Wiklund, J., & Shepherd, D. (2003). Aspiring for and achieving growth: the moderating role of resources and opportunities. *Journal of Management Studies*, *40*(8), 1919-1941.
- Wiklund, J., Davidsson, P., & Delmar, F. (2003). What do they think and feel about growth? An expectancy–value approach to small business managers' attitudes toward growth. *Entrepreneurship Theory and Practice*, 27(3), 247-270.

- Wooldridge, J.M. (2015). *Introductory econometrics: A modern approach*, 5th edition. Manson: South Western Cengage Learning.
- Wright, M., Filatotchev, I., Hoskisson, R.E., & Peng, M.W. (2005). Strategy research in emerging economies: Challenging the conventional wisdom. *Journal of Management Studies*, 42(1), 1–33.
- Zellner, A. (1962). An efficient method of estimating seemingly unrelated regression equations and tests for aggregation bias, *Journal of the American Statistical Association*, 57(298), 348–368.

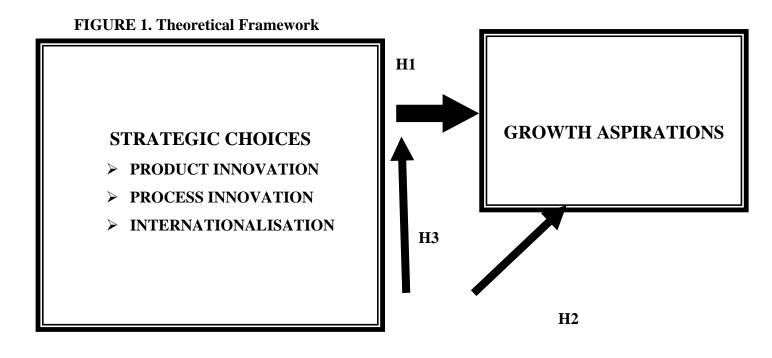
TABLE I: De	escriptive statistics and definitions of explanatory and variables	riables	
Variable	Definition	Mean	S.D.
Explanatory variables: youn	g firms' characteristics (related to hypotheses postulated)		
Product Innovation	1 = 'all customers agree that product/service of this business is	0.12	0.33
(InnovP)	new'; 0 otherwise		
Process Innovation (InnovT)	1='technology is within less than 1 year old'; 0 otherwise	0.10	0.30
Internationalisation	Continuous export intensity variable. Original scale reversed		
(Internationalisation)	to reflect an increase in the level of export intensity: 1(none		
``````````````````````````````````````	customers living abroad) - 7(>90% customers living abroad);	7 70	10 77
	taking middle points of the respective range for ordinal	7.72	19.77
	categories: 1=0; 2 =5.5 (<10% customers); 3=18 (>10%);		
	4=38 (>25%); 5=63 (>50%); 6=83 (>75%); 7=95.5 (>90%).		
Explanatory variables: indiv			
Age	The exact age of the respondent at time of interview	38	12
Male	1=male, 0 otherwise	.56	.50
Current employment ( <i>LnL</i> )	Current number of employees + owner-managers, taken in log	.75	.89
Education: post-secondary	1=respondent has a post-secondary education	.34	.47
(EducPost)			
Portfolio entrepreneurship	1=entrepreneurs are owner-managers of both baby businesses	.03	.17
(PortfolioE)	$(\leq 42 \text{ months old})$ and established businesses $(\geq 42 \text{ months old})$	100	
Bus angel in last 3 years	1=business angel in past three years, 0 otherwise	.10	.29
(BusAngel)	i ousiness anger in pust three years, o outer wise		>
Knows other entrepreneurs	1=personally knows entrepreneurs in past two years, 0	.62	.49
(KnowsE)	otherwise	.02	.12
Explanatory variables: count			
Industry R&D intensity	Research & development, % of Gross Value Added of industry	0.71	1.81
(R&D)	<i>i</i> in country <i>c</i> , in USD PPP (Galindo-Rueda & Verger, 2016)	0.71	1.01
Product Innovation Density	GEM industry-country-year means of product innovation	0.03	0.06
(InnovDensP)	dummies for established businesses.	0.05	0.00
Process Innovation Density	GEM industry-country-year means of process innovation	0.01	0.05
(InnovDensT)	dummies for established businesses.	0.01	0.05
GDP growth rate (t-1)	Annual GDP growth rate, lagged by one year (WB WDI 2017)	2.19	3.36
( <i>l_GDP growth</i> )	Alinual GDF glowin rate, lagged by one year (wB wDI 2017)	2.19	5.50
	CDB non conits at numbering neuron parity constant at 2011	0.64	0.02
GDP per capita ppp (t-1)	GDP per capita at purchasing power parity, constant at 2011	9.64	0.93
(l_LnGDPpc_ppp)	international USD, lagged 1 year, in log (WB WDI 2017)	17.2	1.40
Population size (t-1)	Population size (WB WDI, 2018)	17.3	1.49
(l_LnPopSize)	The second second is $f(t) = f(t) = 1$ and $f(t) = f(t) = f(t)$	20	45
iq2	The second quintile of the logarithm of GDP pc at PPP (t-1)	.29	.45
iq3	The third quintile of the logarithm of GDP pc at PPP (t-1)	.15	.36
iq4	The fourth quintile of the logarithm of GDP pc at PPP (t-1)	.05	.22
iq5	The fifth quintile of the logarithm of GDP pc at PPP (t-1)	.13	.33
Dependent variable:		10	=0
Entrepreneur's employment	% change in the expected level of employment in 5- yrs' time	.40	.73
growth aspirations (EGA)	over the current level of employment by new firms, taken in log		
Instrumental variables:		0.04	0.07
Outgroup trust	Based on three questions: 'Trusting people of other nationality',	0.04	0.95
	'Trusting people of other religion', 'Trusting people whom you		
	met for first time', using the World Value Survey dataset. All		
	three answers reversed; combined into a scale. the higher value		
	denote more trust. Aggregated to the country-year level.		
R&D (t-1) $(l_R \& D)$	Research and development expenditure (% of GDP), lagged by	1.19	0.86
	one year (WB WDI 2017)		

TABLE I: Descriptive statistics and definitions of explanatory and variables

Source: GEM, unless specified otherwise; based on observations used in estimations reported in Table II (model 8).

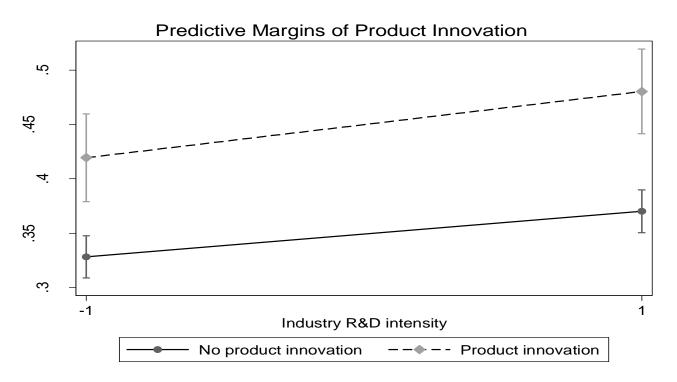
	(D. 1)				el model		( 4 11 .1		
		(nnovation (ded)	(Process I inclu	nnovation		onalisation (ded)	(All three included)		
Explanatory variables:	(1)	(2)	(3)	(4)	(5)	(6)	(7)	(8)	
Foreign customers	(1)	(2)	-	-	0.030***	0.029***	0.027***	0.026***	
(Internationalisation)	-	-	-	-	(0.004)	(0.004)	(0.005)	(0.005)	
	0.101***	0.100***			, ,	· ,	0.101***		
nnovative product (InnovP)	0.121***	0.120***	-	-	-	-		0.101***	
	(0.012)	(0.012)	o o - <b>*</b> ***	0 0 - 1888			(0.013)	(0.013)	
nnovative process (InnovT)	-	-	0.063***	$0.064^{***}$	-	-	$0.048^{***}$	0.049***	
			(0.014)	(0.014)			(0.014)	(0.014)	
og of current employment	-0.094***	-0.094***	-0.098***	-0.098***	-0.098***	-0.098***	-0.100***	-0.100**	
LnL)	(0.003)	(0.003)	(0.004)	(0.004)	(0.003)	(0.003)	(0.004)	(0.004)	
Age of entrepreneur (Age)	$0.0386^{+}$	$0.0455^{*}$	0.0374	$0.0440^{+}$	0.045+	$0.044^{+}$	0.0357	0.0349	
	(0.0220)	(0.0224)	(0.0246)	(0.0248)	(0.0234)	(0.023)	(0.0255)	(0.0255	
Age squared (Age_sq)	-0.112***	-0.120***	-0.108***	-0.116***	-0.118***	-0.117***	-0.106***	-0.105**	
8 1 1 1 1 1 1 1 1 1	(0.0245)	(0.0250)	(0.0274)	(0.030)	(0.0262)	(0.0262)	(0.0285)	(0.0285	
Owner-manager of addit.	0.179***	0.174***	0.186***	0.183***	0.175***	0.175***	0.182***	0.182***	
pusiness (PortfolioE)	(0.018)	(0.018)	(0.019)	(0.019)	(0.019)	(0.019)	(0.020)	(0.020)	
		0.094***		0.087***	0.088***	0.088***	0.086***		
Declared sex is male (Male)	0.095***		0.087***					0.084***	
	(0.006)	(0.006)	(0.007)	(0.007)	(0.006)	(0.006)	(0.008)	(0.007)	
ost-secondary education	0.081***	$0.084^{***}$	$0.088^{***}$	$0.088^{***}$	0.083***	0.083***	$0.086^{***}$	$0.086^{***}$	
EducPost)	(0.007)	(0.007)	(0.008)	(0.008)	(0.007)	(0.007)	(0.012)	(0.007)	
Business angel in last 3 years	$0.087^{***}$	$0.090^{***}$	$0.097^{***}$	$0.097^{***}$	$0.085^{***}$	$0.085^{***}$	$0.086^{***}$	$0.086^{***}$	
BusAngel)	(0.010)	(0.010)	(0.011)	(0.011)	(0.011)	(0.011)	(0.011)	(0.011)	
Snows other entrepreneurs	0.081***	0.079***	0.083***	0.084***	0.084***	0.084***	0.084***	0.083**	
KnowsE)	(0.006)	(0.006)	(0.007)	(0.007)	(0.011)	(0.006)	(0.006)	(0.007)	
Mean ctry-year Product Inn	0.006**	0.006***	-	0.008***	0.007***	0.007***	0.007***	0.007***	
Density (InnovDensP)	(0.002)	(0.002)	-	(0.002)	(0.002)	(0.002)	(0.002)	(0.002)	
	. ,	. ,	0.001			· · · · ·	· · · ·		
Mean ctry-year Process Inn	-	-0.003	-0.001	-0.002	-0.003	-0.002	-0.003	-0.003	
Density (InnovDensT)		(0.002)	(0.002)	(0.002)	(0.002)	(0.002)	(0.002)	(0.002)	
ndustry R & D Intensity	$0.025^{***}$	0.021***	0.022***	0.021***	0.023***	$0.022^{***}$	0.023***	0.019***	
R&D)	(0.004)	(0.004)	(0.004)	(0.005)	(0.004)	(0.004)	(0.005)	(0.005)	
ndustry R&D Intensity x Inn	-	$0.026^{*}$	-	-	-	-	-	0.009	
Prod(R&D_x_InnovP)		(0.012)						(0.015)	
ndustry R&D Intensity x Inn	_	-	-	$0.041^{*}$	_	-	-	0.026	
$Proc(R\&D_x_InnovT)$				(0.018)				(0.018)	
				-		0.014***		0.016**	
Industry R&D Intensity x	-	-	-	-	-		-		
Foreign cust $(R\&D_x_Int)$						(0.004)		(0.005)	
DP growth ( <i>l_GDPgrowth</i> )	0.013+	$0.013^{*}$	$0.013^{+}$	0.013+	0.013+	0.013+	0.013+	0.013+	
	(0.007)	(0.007)	(0.007)	(0.007)	(0.007)	(0.007)	(0.007)	(0.007)	
DP pc: 2nd quantile	-0.033+	-0.036+	-0.042*	$-0.048^{*}$	-0.043*	-0.043*	$-0.052^{*}$	$-0.052^{*}$	
l_LnGDPpc_ppp: iq2)	(0.019)	(0.019)	(0.021)	(0.021)	(0.019)	(0.019)	(0.021)	(0.021)	
DP pc: 3rd quantile	-0.075**	-0.080**	-0.091**	-0.095***	-0.100***	-0.100***	-0.101***	-0.102**	
<i>LnGDPpc_ppp</i> : iq3)	(0.025)	(0.025)	(0.029)	(0.028)	(0.026)	(0.026)	(0.028)	(0.028)	
GDP pc: 4th quantile	-0.044+	-0.051*	-0.059+	-0.054	-0.058*	-0.058*	-0.060+	-0.060+	
<i>LnGDPpc_ppp</i> : iq4)	(0.026)	(0.026)	(0.034)	(0.034)	(0.028)	(0.028)	(0.034)	(0.034)	
	-0.057**	-0.063**	-0.092***	-0.091***	-0.088***	-0.088***	-0.105***	-0.105**	
SDP pc: 5th quantile									
L_LnGDPpc_ppp: iq5)	(0.021)	(0.020)	(0.023)	(0.022)	(0.021)	(0.021)	(0.023)	(0.022)	
Population size (t-1)	$-0.012^{+}$	$-0.011^{+}$	-0.016*	$-0.017^{*}$	-0.009	-0.009	-0.014+	-0.014+	
l_LnPopSize)	(0.007)	(0.006)	(0.007)	(0.007)	(0.007)	(0.007)	(0.007)	(0.007)	
Constant	$0.207^{***}$	$0.207^{***}$	$0.215^{***}$	0.231***	$0.232^{***}$	0.233***	0.233***	0.232***	
	(0.0150)	(0.0150)	(0.0160)	(0.0164)	(0.0152)	(0.0152)	(0.0167)	(0.017)	
Observations	48035	47099	40338	40018	44857	44857	37926	37926	
lo of ctry-yeargroups	597	597	505	505	562	562	503	503	
to of Industry groups	10406	9960	8671	8401	9367	9367	8194	8194	
Vald Chi2	1888***						1550***		
		1859***	1556***	1758***	1728***	1741***		1551***	
og Likelihood	-46636	-45703	-39348	-38974	43581	-43575	-36856	-36847	
sigma_u ( <i>ctry-yr resids</i> )	0.135***	0.132***	0.139***	0.14***	0.132***	0.132***	0.135***	0.136**	
	(0.006)	(0.006)	(0.007)	(0.007)	(0.006)	(0.006)	(0.007)	(0.007)	
sigma_ $\omega$ (ISIC2D resids)	0.082***	0.083***	0.100***	0.10***	0.090***	0.090***	0.083***	0.086**	
,	(0.007)	(0.007)	(0.007)	(0.007)	(0.007)	(0.007)	(0.008)	(0.008)	
igma_v (InnovP)	0.337***	0.338***	-	-	-	-	0.286***	0.285**	
6 ··_ · (······ /	(0.017)	(0.017)	-	_	-	-	(0.02)	(0.020)	
igma_ $arphi$ (InnovT)	(0.017)	(0.017)					0.199***	0.196**	
$\psi$ ( <i>movi</i> )	-	-	0.220***	0.22***	-	-	0.199	0.190***	
	-	-	(0.023)	(0.023)	-	-	(0.024)	(0.0239	
igma_μ ( <i>International</i> .)	-	-	-	-	0.120***	0.119***	0.114***	0.113**	
	-	-	-	-	(0.005)	(0.005)	(0.006)	(0.006)	
sigma_e (individual-level	0.623***	0.622***	0.628***	0.63***	0.622***	0.622***	0.616***	0.616**	
<b>.</b>									
residuals)	(0.002)	(0.002)	(0.002)	(0.002)	(0.002)	(0.002)	(0.003)	(0.003)	
VIF mean score	1.13	1.14	1.13	1.14	1.13	1.13	1.13	1.15	
VIF max individual score	33.3	33.8	34.6	35	34.5	35 ables standardis	35	35	

# TABLE II: Estimation results for growth aspirations of owner-managers of young firms: Random Slope Multilevel model results

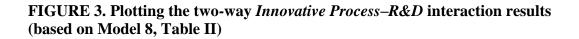


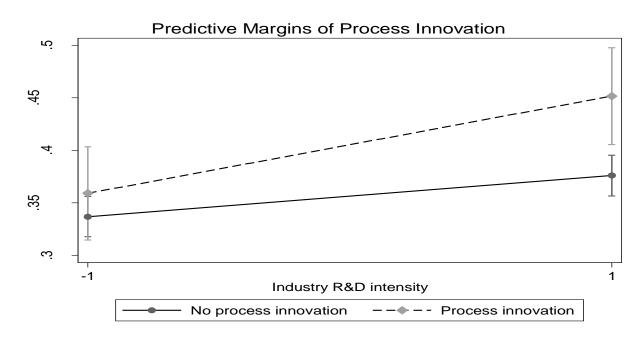
# KNOWLEDGE INTENSIVE INDUSTRIAL ENVIRONMENT



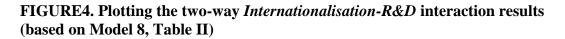


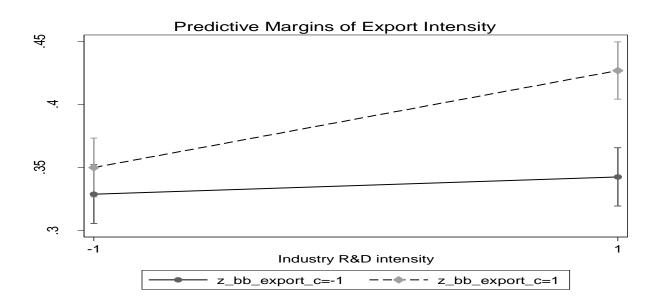
Source: GEM 2001-2015; 95% confidence interval





Source: GEM 2001-2015; 95% confidence interval





Source: GEM 2001-2015; 95% confidence interval

# **ONLINE APPENDIX**

# **TABLE A.I Correlation matrix**

	1	2	3	4	5	6	7	8	9	10	11	12	13	14	15	16	17	18	19	20	21
EGP (1)	1																				
Innovation,Product (2)	0.06	1																			
Innovation, Techn. (3)	0.02	0.09	1																		
Internationalisation (4)	0.03	0.09	0.03	1																	
Employment (5)	-0.10	0.08	0.03	0.19	1																
Age (6)	-0.08	0.02	-0.04	0.03	0.02	1															
Male (7)	0.05	-0.00	-0.01	0.06	0.16	0.01	1														
Educ., Postsec. (8)	0.05	0.03	-0.00	0.11	0.16	0.04	0.08	1													
Portfolio Entr. (9)	0.04	0.01	-0.02	0.05	0.11	0.04	0.04	0.05	1												
Bus Angel (10)	0.05	0.03	0.01	0.07	0.14	-0.02	0.07	0.05	0.09	1											
Knows Entrepren. (11)	0.07	0.02	0.02	0.05	0.10	-0.08	0.09	0.11	0.05	0.11	1										
Innov.Density, Pr. (12)	0.06	0.18	0.03	0.05	0.10	0.04	0.00	0.05	0.04	0.06	0.01	1									
Innov.Density, T. (13)	-0.02	0.03	0.18	0.01	0.08	-0.05	0.02	0.00	0.02	0.01	0.07	0.10	1								
R&D_intensity (14)	0.05	0.02	-0.01	0.04	0.03	0.01	0.06	0.11	0.01	0.00	0.03	0.01	-0.02	1							
l_GDP growth(15)	0.03	0.03	0.02	-0.04	0.05	-0.07	-0.04	-0.08	0.02	0.03	0.03	0.12	0.02	-0.03	1						
l_Ln Pop Size (16)	-0.02	-0.01	003	14	-0.05	-0.03	-0.05	-0.08	-0.002	-0.05	-0.04	-0.05	0.08	-0.01	0.20	1					
ln GDP: iq2 (17)	-0.03	-0.00	-0.08	-0.07	-0.05	-0.02	-0.05	-0.04	-0.02	-0.03	-0.06	0.08	-0.13	-0.03	0.06	0.10	1				
ln GDP: iq3 (18)	-0.05	-0.01	-0.02	0.04	0.04	0.06	0.05	0.11	0.07	-0.03	0.01	-0.06	0.01	0.04	-0.26	-0.03	-0.27	1			
ln GDP: iq4 (19)	-0.01	-0.02	-0.04	0.04	0.02	0.08	0.04	0.08	-0.02	-0.03	-0.01	-0.07	-0.08	0.04	-0.10	-0.08	-0.15	-0.10	1		
ln GDP: iq5 (20)	-0.02	-0.02	-0.03	0.13	0.10	-0.09	0.08	0.20	-0.01	0.01	0.05	-0.09	-0.04	0.08	-0.12	-0.21	-0.25	-0.16	-0.09	1	
Outgroup_trust (21)	-0.06	-0.03	-0.03	0.13	0.09	0.15	0.10	0.21	0.02	-0.00	0.05	07	-0.01	0.08	-0.31	-0.33	-0.26	0.23	0.37	0.53	1
l_R&D (22)	07	-0.08	-0.08	0.09	0.07	0.11	0.10	0.17	-0.03	-0.02	0.07	-0.17	-0.10	0.07	12	-0.01	-0.28	0.13	0.22	0.59	0.51

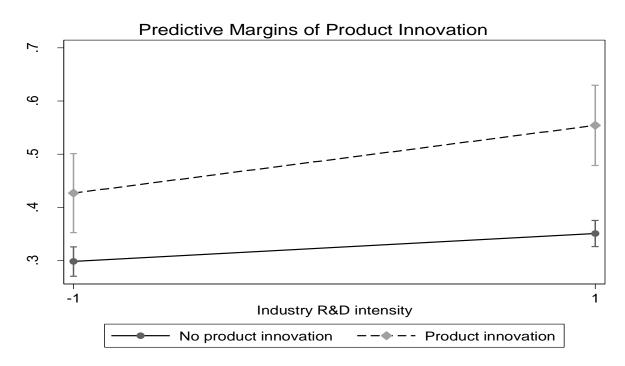
Source: GEM 2001-2015; World Bank WDI 2017. All variables except for dummy variables are standardised. The correlation matrix is produced based on the set of observations actually used in estimations reported in Table II (model 8).

		(9)		(10)	(11)			
Explanatory variables	EGA	Product Innovat.	EGA	Process Innovat.	EGA	International.		
Foreign customers	-	-	-	-	0.011	-		
(Internationalisation)					(0.010)			
Innovative product (InnovP)	$0.166^{***}$	-	-	-	-	-		
1	(0.033)							
Innovative process (InnovT)	-	-	0.0326	-	-	-		
()			(0.0338)					
Log of current employment	-0.091***	0.067***	-0.090***	0.007	-0.092***	$2.7^{***}$		
(LnL)	(0.008)	(0.014)	(0.008)	(0.014)	(0.008)	(0.173)		
Age of entrepreneur ( $Age$ )	0.151***	0.532***	0.171***	-0.031	0.168***	-2.76**		
rige of entrepreneur (rige)	(0.044)	(0.117)	(0.046)	(0.119)	(0.044)	(1.08)		
Age squared (Age_sq)	-0.228***	-0.537***	-0.249***	-0.035	-0.245***	2.97**		
Age squared (Age_sq)	(0.049)	(0.123)	(0.050)	(0.127)	(0.048)	(1.19)		
Owner-manager of additional	0.007	-1.102***	-0.032	-0.633***	-0.037	0.974		
business ( <i>PortfolioE</i> )	(0.076) $0.084^{***}$	(0.174)	(0.075)	(0.145)	(0.077) $0.081^{***}$	(1.33)		
Declared sex is male (Male)		-0.070*	0.082***	-0.083**		0.52*		
Dest see a dama a 1 - c'	(0.010)	(0.029)	(0.010)	(0.030)	(0.010)	(0.28)		
Post-secondary education	0.0749***	-0.018	0.074***	0.001	0.072***	1.23***		
(EducPost)	(0.010)	(0.030)	(0.010)	(0.029)	(0.010)	(0.033)		
Business angel in last 3 years	0.115****	0.266***	0.126***	0.116*	0.117***	2.94***		
(BusAngel)	(0.018)	(0.043)	(0.018)	(0.048)	(0.018)	(0.59)		
Knows other entrepreneurs	$0.100^{***}$	$0.190^{***}$	$0.108^{***}$	$0.055^{+}$	0.106***	0.650***		
(KnowsE)	(0.010)	(0.030)	(0.010)	(0.033)	(0.010)	(0.28)		
Mean country-year Product	$0.006^{+}$	$0.056^{***}$	$0.008^*$	0.016**	$0.008^{*}$	$0.185^{*}$		
Innov. Density (InnovDensP)	(0.003)	(0.007)	(0.003)	(0.006)	(0.003)	(0.097)		
Mean country-year Process	$-0.009^{*}$	0.003	$-0.008^{*}$	0.063***	-0.009*	0.098		
Innov. Density (InnovDensT)	(0.003)	(0.006)	(0.003)	(0.008)	(0.003)	(0.095)		
Industry R&D Intensity	$0.026^{***}$	0.033*	0.025**	0.007	0.030***	$0.46^{**}$		
(R&D)	(0.007)	(0.016)	(0.008)	(0.016)	(0.008)	(0.197)		
Industry R&D Intensity x Inn.	0.037+	-	-	-	-	-		
Product ( <i>R&amp;D_x_InnovP</i> )	(0.020)							
Industry R&D Intensity x Inn.	-	-	$0.058^{**}$	-	-	-		
Process ( $R\&D_x_InnovT$ )			(0.021)					
Industry R&D Intensity x	-	-	-	-	$0.018^{**}$	-		
Foreign cust. ( <i>R&amp;D x Int.</i> )					(0.005)			
GDP growth $(l_GDP growth)$	0.001	0.071***	0.002	$0.037^{+}$	0.001	0.209		
021 grown (t_021 grown)	(0.009)	(0.018)	(0.009)	(0.020)	(0.009)	(0.192)		
GDP pc: 2nd quantile	-0.130***	-0.293****	-0.135***	-0.560***	-0.138***	-1.069*		
( <i>l_LnGDPpc_ppp</i> : iq2)	(0.038)	(0.067)	(0.039)	(0.078)	(0.039)	(0.61)		
GDP pc: 3rd quantile	-0.213***	-0.242**	-0.230***	-0.332**	-0.229***	0.988		
( <i>l_LnGDPpc_ppp</i> : iq3)	(0.046)	(0.085)	(0.047)	(0.111)	(0.047)	(1.12)		
	-0.141**	-0.375***	-0.159**	-0.693***	-0.162**	4.138**		
GDP pc: 4th quantile								
( <i>l_LnGDPpc_ppp</i> : iq4) GDP pc: 5th quantile	(0.050) -0.212***	(0.107) -0.521***	(0.050) -0.235***	(0.169) -0.573**	(0.051) -0.236***	(1.74) 2.14		
( <i>l_LnGDPpc_ppp</i> : iq5)	(0.050)	(0.121)	(0.051)	(0.183)	(0.051)	(1.83)		
Population size (t-1)	0.018	0.130***	0.020+	0.042	0.021+	-2.02****		
(l_LnPopSize)	(0.012)	(0.027)	(0.012)	(0.034)	(0.012)	(0.313)		
Outgroup trust	-	$0.069^{*}$	-	$0.108^{*}$	-	-0.121		
(outgroup_trust)		(0.032)		(0.052)		(0.474)		
R&D Expenditure as % of	-	-0.083**	-	$-0.078^{*}$	-	0.42		
GDP $(l_R \& D)$ (country-level)		(0.028)		(0.040)		(0.36)		
R & D as % of GDP x Indus.	-	0.028	-	$0.044^{**}$	-	0.292		
R&D (l_R&D_x_R&D)		(0.017)		(0.016)		(0.24)		
Inverse Mills Ratio (joint	$0.078^{***}$	0.398***	0.091***	$0.144^{***}$	$0.092^{***}$	0.831***		
estimation of growth & entry)	(0.022)	(0.054)	(0.022)	(0.039)	(0.022)	(0.403)		
Constant	0.292***	-0.885***	0.328***	-0.973***	0.331***	7.16***		
	(0.040)	(0.068)	(0.040)	(0.097)	(0.041)	(0.934)		
Observations	30251	30251	29269	29269	30102	30102		
No of ISIC2D-ctry-yr groups	2307	2307	2286	2286	2291	2291		
Wald Chi2	1762***	1762***	1357***	1357***	1927***	1927***		
Log pseudolikelihood	-38892	-38892	-35516	-35516	-135962	-135962		
Los pseudonkennoou	50072	50072	55510	55510	155702	155702		
	1		1					

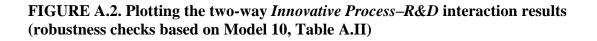
# TABLE A.II: Estimation results for predicted growth of owner-managers of young firms: Robustness checks (SURE model results)

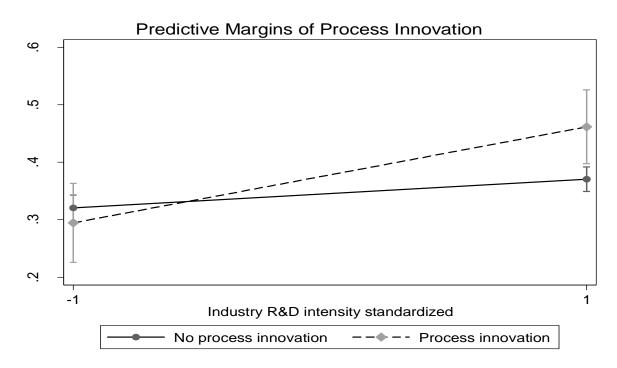
Notes: Standard errors in parentheses; ***p<0.001, **p<0.01 * p<0.05, + p<0.10; explanatory variables standarised except of dummies. VIF mean scores are respectively equal to 5.86(model 9); 5.9(model 10); and 5.86 (model 11). Maximum individual-variable VIF is equal to 41 (z_age).

FIGURE A.1. Plotting the two-way *Innovative Product–R&D* interaction results (robustness checks based on Model 9, Table A.II)



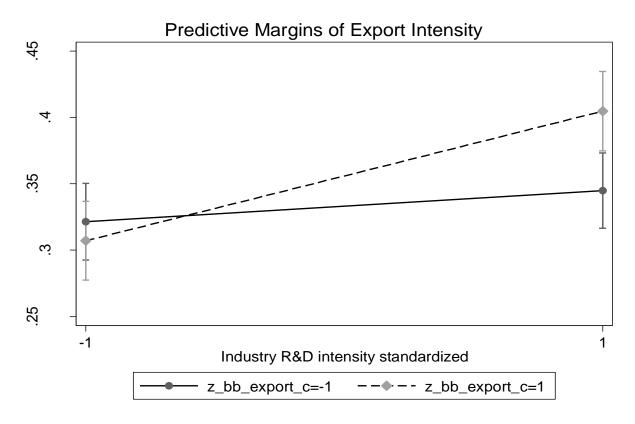
Source: GEM 2001-2015; 95% confidence interval.





Source: GEM 2001-2015; 90% confidence interval.

FIGURE A.3. Plotting the two-way *Internationalisation -R&D* interaction results (robustness checks based on Model 11, Table A.II).



Source: GEM 2001-2015; 90% confidence interval.