

Amyloid



The Journal of Protein Folding Disorders

ISSN: 1350-6129 (Print) 1744-2818 (Online) Journal homepage: https://www.tandfonline.com/loi/iamy20

Quality of life outcomes in APOLLO, the phase 3 trial of the RNAi therapeutic patisiran in patients with hereditary transthyretin-mediated amyloidosis

Laura Obici, John L. Berk, Alejandra González-Duarte, Teresa Coelho, Julian Gillmore, Hartmut H.-J. Schmidt, Matthias Schilling, Taro Yamashita, Céline Labeyrie, Thomas H. Brannagan III, Senda Ajroud-Driss, Peter Gorevic, Arnt V. Kristen, Jaclyn Franklin, Jihong Chen, Marianne T. Sweetser, Jing Jing Wang & David Adams

To cite this article: Laura Obici, John L. Berk, Alejandra González-Duarte, Teresa Coelho, Julian Gillmore, Hartmut H.-J. Schmidt, Matthias Schilling, Taro Yamashita, Céline Labeyrie, Thomas H. Brannagan III, Senda Ajroud-Driss, Peter Gorevic, Arnt V. Kristen, Jaclyn Franklin, Jihong Chen, Marianne T. Sweetser, Jing Jing Wang & David Adams (2020): Quality of life outcomes in APOLLO, the phase 3 trial of the RNAi therapeutic patisiran in patients with hereditary transthyretin-mediated amyloidosis, Amyloid, DOI: 10.1080/13506129.2020.1730790

To link to this article: https://doi.org/10.1080/13506129.2020.1730790

9	© 2020 The Author(s). Published by Informa UK Limited, trading as Taylor & Francis Group.	+	View supplementary material 🗷
	Published online: 04 Mar 2020.	Ø*	Submit your article to this journal 🗷
hil	Article views: 170	Q ^N	View related articles ☑
CrossMark	View Crossmark data ☑		



ARTICLE

3 OPEN ACCESS



Quality of life outcomes in APOLLO, the phase 3 trial of the RNAi therapeutic patisiran in patients with hereditary transthyretin-mediated amyloidosis

Laura Obici^a, John L. Berk^b, Alejandra González-Duarte^c, Teresa Coelho^d, Julian Gillmore^e, Hartmut H.-J. Schmidt^f, Matthias Schilling^g, Taro Yamashita^h, Céline Labeyrieⁱ, Thomas H. Brannagan Ill^j, Senda Ajroud-Driss^k, Peter Gorevic^l, Arnt V. Kristen^m, Jaclyn Franklin^{n*}, Jihong Chenⁿ, Marianne T. Sweetserⁿ, Jing Jing Wangⁿ and David Adamsⁱ

^aAmyloidosis Research and Treatment Centre, Fondazione IRCCS Policlinico San Matteo, Pavia, Italy; ^bAmyloidosis Center, Boston Medical Center, Boston, MA, USA; ^cInstituto Nacional de Ciencias Médicas y Nutrición Salvador Zubirán, Mexico City, Mexico; ^dHospital de Santo António, Centro Hospitalar do Porto, Porto, Portugal; ^eDivision of Medicine, National Amyloidosis Centre, University College London, London, UK; ^fMedical Clinic for Gastroenterology and Hepatology, University of Münster, Münster, Germany; ^gDepartment of Neurology, Institute of Translational Neurology, University Hospital Münster, Münster, Germany; ^hDepartment of Neurology, Kumamoto University, Kumamoto, Japan; ⁱAssistance Publique—Hôpitaux de Paris (APHP), French National Reference Center for Familial Amyloidotic Polyneuropathy, Centre Hospitalier Universitaire Bicêtre, Universite Paris-Sud, INSERM Unite, Paris, France; ^jDepartment of Neurology, Columbia University Medical Center, New York, NY, USA; ^kDepartment of Neurology, Feinberg School of Medicine, Northwestern University, Chicago, IL, USA; ^lDepartment of Medicine, Mount Sinai Medical Center, New York, NY, USA; ^mDepartment of Cardiology, University of Heidelberg, Heidelberg, Germany; ⁿAlnylam Pharmaceuticals, Cambridge, MA, USA

ABSTRACT

Introduction: Hereditary transthyretin-mediated (hATTR) amyloidosis is a rare, fatal, multisystem disease leading to deteriorating quality of life (QOL). The impact of patisiran on QOL in patients with hATTR amyloidosis with polyneuropathy from the phase 3 APOLLO study (NCT01960348) is evaluated. **Methods:** Patients received either patisiran 0.3 mg/kg (n = 148) or placebo (n = 77) intravenously once every three weeks for 18 months. Multiple measures were used to assess varying aspects of QOL. Results: At 18 months, compared with placebo, patisiran improved Norfolk Quality of Life-Diabetic Neuropathy (Norfolk QOL-DN) score; (least squares [LS] mean difference: -21.1; $p = 1.10 \times 10^{-10}$; improved across all domains), EuroQoL 5-dimensions 5-levels (LS mean difference: 0.2; $p = 1.4 \times 10^{-12}$), EuroQoL-visual analog scale (LS mean difference: 9.5; p=.0004), Rasch-built Overall Disability Scale (LS mean difference: 9.0; $p = 4.07 \times 10^{-16}$) and Composite Autonomic Symptom Score-31(COMPASS-31; LS mean difference: -7.5; p=.0008). Placebo-treated patients experienced rapid QOL deterioration; treatment effects for patisiran were observed as early as 9 months. At 18 months, patisiran improved Norfolk QOL-DN total score and three individual domains as well as COMPASS-31 total scores relative to baseline. Consistent benefits were also observed in the cardiac subpopulation. Conclusion: The benefits of patisiran across all QOL measures and the rapid deterioration observed with placebo, highlight the urgency in early treatment for patients with hATTR amyloidosis with

Abbreviations: ADL: activities of daily living; ATTR: transthyretin-mediated; CI: confidence interval; COMPASS-31: Composite Autonomic Symptom Score-31; EQ-5D-5L: EuroQoL 5-dimensions 5-levels; EQ-VAS: EuroQoL-visual analogue scale; FAP: familial amyloid polyneuropathy; GI: gastrointestinal; hATTR: hereditary transthyretin-mediated; LS: least squares; NIS: Neuropathy Impairment Score; Norfolk QOL-DN: Norfolk Quality of Life-Diabetic Neuropathy; PND: polyneuropathy disability; QOL: quality of life; R-ODS: Rasch-built Overall Disability Scale; RNAi: RNA interference; SD: standard deviation; SEM: standard error of the mean; THAOS: Transthyretin Amyloidosis Outcomes Survey; TTR: transthyretin

ARTICLE HISTORY

Received 24 September 2019 Revised 28 January 2020 Accepted 6 February 2020

KEYWORDS

APOLLO; hereditary transthyretin-mediated amyloidosis; patisiran; quality of life; Norfolk QOL-DN

Introduction

polyneuropathy.

Hereditary transthyretin-mediated (hATTR) amyloidosis, also known as ATTRv amyloidosis, is a rare, inherited, progressively debilitating and fatal disease caused by mutations in the transthyretin (*TTR*) gene [1–8]. This multisystem

disease has a range of manifestations, which includes peripheral sensory/motor neuropathy, autonomic neuropathy and/or cardiomyopathy [2–4,9,10]; the majority of patients develop a mixed phenotype with both polyneuropathy and cardiomyopathy [11–14]. Predominant symptomatology can

CONTACT Laura Obici Lobici@smatteo.pv.it Amyloidosis Research and Treatment Center, Foundation IRCCS Policlinico San Matteo and University of Pavia, Viale Golgi, 19, 27100 Pavia, Italy

*Current address: Voyager Therapeutics, 75 Sidney St, Cambridge, MA, USA.

ⓑ Supplemental data for this article is available online at <u>here</u>.

differ between patients, even among those with the same mutation, however, each mutation has been associated with multisystem involvement [12]. Initial presentation of hATTR amyloidosis commonly includes neuropathy, gastrointestinal (GI) disturbances and/or other autonomic dvsfunction with little impairment of mobility (familial amyloid polyneuropathy [FAP] stage 1; polyneuropathy disability [PND] score I and II). With worsening disease, patients experience increasing motor weakness, loss of touch and temperature sensation, and reduced mobility resulting in the need for a walking device (e.g. a cane) (FAP stage 2; PND score IIIa/IIIb). Generalized weakness, cachexia and incontinence confine patients to a wheelchair or bed in the late stages of disease (FAP stage 3; PND score IV) [15-17]. The disease is associated with a poor prognosis, with an overall median survival of 4.7 years following diagnosis [18] that is further reduced to 3.4 years for patients with cardiac manifestations [19].

Due to the multiple organ and tissue involvement [8], progressive increase in symptom frequency and/or severity and worsening disability has a detrimental effect on patient quality of life (QOL) and leads to loss of physical function. This subsequently impacts the patients' abilities to complete everyday tasks, work and attend social functions. Among the disease symptoms, neuropathy manifests as pain, sensation loss, weakness and reduced mobility, and can significantly impair patients' abilities to perform activities of daily living such as buttoning a shirt or turning a key in a lock [20]. Autonomic dysfunction leads to orthostatic intolerance and debilitating GI symptoms that are associated with loss of consciousness and extreme constipation and diarrhea, respectively. Incontinence resulting from GI manifestations and autonomic dysfunction has been shown to impede a patient's ability to participate in day-to-day activities [21,22]. The presence of cardiomyopathy can result in shortness of breath, edema and palpitations [12,23-26], leading to a progressive decline in physical functioning over time and burden on the patient [27,28]. Furthermore, patient perspective studies highlight the impact of hATTR amyloidosis on anxiety/depression and social interactions [21]. As a result of the impact of disease symptoms, patients with hATTR amyloidosis commonly have high healthcare resource utilization and are increasingly dependent on caregivers in their daily lives [29-31]. This multifaceted and multisystem impairment in patients with hATTR amyloidosis thus severely affects physical, psychological and social functioning, and contributes to the overall worsening in QOL observed in these patients compared with the general population [25,32,33].

As hATTR amyloidosis affects QOL in a multitude of ways, many factors should be considered to understand the full impact of this complex disease. Several clinical studies of treatments for hATTR amyloidosis have included QOL as a key efficacy endpoint [13,34,35], indicating the importance of QOL in assessing the benefit of therapies for this disease. However, there is currently no single, standardized instrument that is designed to measure all aspects of QOL in hATTR amyloidosis. To fully capture the multisystem

complexities of hATTR amyloidosis on patient lives, multiple QOL measures – the Norfolk Quality of Life-Diabetic Neuropathy (Norfolk QOL-DN) questionnaire, EuroQoL 5-dimensions 5-levels (EQ-5D-5L) questionnaire, EuroQoL visual analog scale (EQ-VAS), Rasch-built Overall Disability Scale (R-ODS) and Composite Autonomic Symptom Score-31 (COMPASS-31) questionnaire – were examined in the phase 3 APOLLO study of patisiran [16]. Patisiran is an RNA interference (RNAi) therapeutic that targets hepatic production of mutant and wild-type *TTR* [36,37], and has been approved in several countries globally for the treatment of hATTR amyloidosis with polyneuropathy [38,39]. The objective of this analysis was to describe the effect and impact of patisiran on QOL in patients with hATTR amyloidosis with polyneuropathy from the APOLLO study.

Materials and methods

The full methodology and study design details for APOLLO have been described previously [14,16], and relevant details are summarized briefly below. All QOL measures described here were included as secondary (Norfolk QOL-DN, R-ODS, and COMPASS-31) or exploratory (EQ-5D-5L and EQ-VAS) endpoints in the APOLLO study.

Study design and patients

APOLLO (NCT01960348) was a multicenter, international, randomised, double-blinded, placebo-controlled and a phase 3 study. The protocol was approved by central and local institutional review boards or ethics committees and conducted in accordance with the International Conference on Harmonization for Good Clinical Practice, the Declaration of Helsinki, and the 1996 Health Insurance Portability and Accountability Act. Patients were enrolled at 44 sites across 19 countries between December 2013 and January 2016. Eligible patients were aged 18 – 85 years old with a documented TTR mutation and diagnosis of hATTR amyloidosis, polyneuropathy (Neuropathy Impairment Score [NIS]: 5-130), adequate liver and kidney function, and PND score < IIIb. A cardiac subpopulation was pre-defined and included patients with a baseline left ventricular wall thickness ≥13 mm and no history of aortic valve disease or hypertension.

Assessments

Primary efficacy and safety

Full details of the primary efficacy and safety results of patisiran in the overall APOLLO population and in the cardiac subpopulation have been described previously [14,40].

Measures of overall QOL: Norfolk QOL-DN and EuroQoL questionnaires

Norfolk QOL-DN

The Norfolk QOL-DN was designed to assess the patients' perceptions of symptoms associated with nerve fiber damage

in diabetic neuropathy. It has been validated in populations with mild-to-severe forms of diabetic neuropathy [41-43] and has been demonstrated to be a reliable indicator of disease severity in hATTR amyloidosis with polyneuropathy [32]. The 35-item Norfolk QOL-DN questionnaire used in the APOLLO study comprises five domains (activities of daily living [score range: 0-20], physical functioning/largefiber neuropathy [-4 to 56], small-fiber neuropathy [0-16], autonomic neuropathy [0-12] and symptoms [0-32]; total range -4 to 136), with a higher score indicating worsening impairment [16,32].

EQ-5D-5L

EQ-5D-5L is a patient-reported, standardized five-dimension instrument for use as a measure of health outcomes [44]. It is considered applicable to a wide range of health conditions and treatments and has been utilized as a measure of QOL in the Transthyretin Amyloidosis Outcomes Survey (THAOS) registry, which collects data on the natural history of transthyretin-mediated (ATTR) amyloidosis [12]. The five dimensions include mobility, self-care (focus on washing and dressing oneself), usual activities (prompts include work, housework, leisure activities, etc.), pain/discomfort and anxiety/depression, each with five levels of severity (no problems, slight problems, moderate problems, severe problems and extreme problems). The patients indicate their health state by choosing the most appropriate statement in each of the five dimensions. This results in a one-digit number expressing the level selected for that dimension. The digits for five dimensions can be combined in a five-digit number describing the respondent's health state. It should be noted that the numerals 1-5 have no arithmetic properties and should not be used as a cardinal score. The health EQ-5D-5L health states are converted from each dimension score to a single index value between 0 (worst health) and 1 (best health).

EQ-VAS

EQ-VAS is a self-reported measure of overall health that records a respondent's self-rated health at the time of assessment (indicates how the person's health is 'today' only; range 0-100) with endpoints listed as 'the best health you can imagine' (100) and 'the worst health you can imagine' (0) [44].

Measure of QOL related to activities of daily living: R-ODS

R-ODS measures activities of daily living and captures the ability of an individual to function independently in daily life [20,45]. The 24-item R-ODS measures limitations in usual daily activities and social participation [16,29,46]. Activities range from the ability to read a newspaper or book to the ability to run. Other activities include brushing teeth, going to the toilet, turning a key in a lock, and bending and picking up an object. Each of the items is assigned a score of 0 (unable to perform), 1 (able to perform, but with difficulty) or 2 (able to perform without any difficulty) by the patient [46]. If a patient cannot do the activity without the help of others or without using special equipment,

they are instructed to mark 'able to perform, but with difficulty'. Patients are instructed to respond to the questions based on how they usually can perform the activity. A decrease in overall R-ODS score reflects worsening disability [16,46].

Measures of QOL related to autonomic dysfunction: COMPASS-31

COMPASS-31 is a 31-question patient-reported outcome assessment, which measures autonomic symptoms across six weighted domains (orthostatic intolerance [40 points]; vasomotor [5 points]; secretomotor [15 points]; GI [25 points]; bladder [10 points]; and pupillomotor [5 points]), on a 100point scale [47]. Weights for each domain are determined based on perception of importance of the domain in contributing to autonomic symptoms [47]. A higher score indicates a worsening of autonomic neuropathy symptoms [14,16,47].

Statistical analysis

Full details of the statistical analyses have been described previously [14,16]. Efficacy analyses were based on the modified intention-to-treat (mITT) population (all randomized patients who received ≥ 1 dose of study drug). Norfolk QOL-DN, R-ODS, COMPASS-31, EQ-5D-5L, and EQ-VAS were assessed using a mixed-effects model for repeated measures. For EQ-5D-5L, a categoric summary of the numbers and percentages of patients reporting each ordinal response within each dimension was collected.

Results

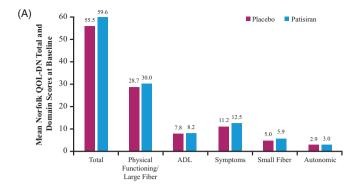
APOLLO trial population

A total of 225 patients were randomized to receive patisiran (n = 148; 138 [93.2%] completed the trial) or placebo (n=77; 55 [71.4%]completed the trial). The two groups were generally balanced with respect to baseline characteristics and disease severity as detailed in Adams et al. [14]. Overall, 126 patients (56.0%) were included in the predefined cardiac subpopulation, with a higher percentage in the patisiran group (90/148 [60.8%]) compared with the placebo group (36/77 [46.8%]). Baseline characteristics of the pre-defined cardiac subpopulation (defined as a baseline left ventricular wall thickness ≥13 mm and no history of aortic valve disease or hypertension) are provided in Solomon et al. [40]. Baseline QOL measurements for the overall APOLLO study population are detailed in Supplementary Table S1. These measures are also well balanced between treatment groups and indicate the notable QOL impairment at baseline in patients enrolled in APOLLO.

Measures of overall QOL: Norfolk QOL-DN and EuroQoL questionnaires

Norfolk QOL-DN

At baseline, the mean (standard deviation [SD]) total Norfolk QOL-DN score was 59.6 (28.2) and 55.5 (24.3) in



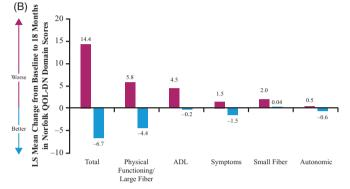


Figure 1. Norfolk QOL-DN assessments in the APOLLO study. (A) Mean Norfolk QOL-DN total and domain scores at baseline in APOLLO patients receiving patisiran or placebo. (B) LS mean change in total and in individual Norfolk QOL-DN components (ranges: activities of daily living, 0–20; physical functioning/large-fiber neuropathy, 0–4 to 56 small-fiber neuropathy, 0–16; autonomic neuropathy, 0–12; symptoms, 0–32; total range –4 to 136, with a higher score indicating greater impairment) from baseline to Month 18 in patients receiving patisiran or placebo. ADL: activities of daily living; LS: least squares; Norfolk QOL-DN: Norfolk Quality of Life-Diabetic Neuropathy questionnaire.

the patisiran and placebo groups, respectively (Supplementary Table S1 and Figure 1(A)). Baseline scores across all individual Norfolk QOL-DN domains are shown in Figure 1(A). The total Norfolk QOL-DN score at baseline in APOLLO was related to disease stage, with patients with worse PND scores (PND IIIa/b) reporting higher Norfolk QOL-DN scores (worse QOL), as well as demonstrating rapid deterioration over the 18 months across all disease stages (Figure 2).

As previously characterized [14], after 18 months of treatment in APOLLO there was a significant improvement from baseline in total Norfolk QOL-DN score in the patisiran group compared with the placebo group, with a difference in least squares (LS) mean change from baseline of -21.1 points (95% confidence interval [CI]: -27.2, -15.0; $p = 1.10 \times 10^{-10}$). A difference between treatment groups was evident at the first assessment at 9 months (LS mean change from baseline in total score was -7.5 and +7.5 in the patisiran and placebo groups, respectively) [14]. Over 18 months, LS mean total Norfolk QOL-DN scores improved relative to baseline in the patisiran group but rapidly deteriorated in the placebo group [14]. At 18 months, 51.4% of the patients who received patisiran had an improvement (<0 change from baseline to 18 months) in the Norfolk QOL-DN score, compared with 10.4% of those who received placebo, equating to a 10 odds ratio

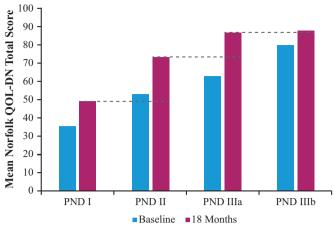


Figure 2. Mean total Norfolk QOL-DN score at baseline and after 18 months in APOLLO patients receiving placebo stratified according to baseline PND score. Dotted lines indicate the level of deterioration of Norfolk QOL-DN in each successive disease stage (PND score) in the placebo-treated patients after 18 months. Norfolk QOL-DN: Norfolk Quality of Life-Diabetic Neuropathy questionnaire; PND: polyneuropathy disability.

(95% CI: 4.4, 22.5) of improvement for patisiran versus placebo.

An analysis of the LS mean change from baseline to 18 months in individual Norfolk QOL-DN domain scores also favored patisiran compared with placebo across all five domains (Figure 1(B)). By 18 months, the greatest differences between the patisiran and placebo groups were seen in the domains of physical functioning/large-fiber neuropathy (LS mean difference in change from baseline at 18 months: -10.2; 95% CI: -13.7, -6.8) and activities of daily living (LS mean difference: -4.7; 95% CI: -6.0, -3.5). The physical functioning/large-fiber, symptoms, and autonomic neuropathy domains also improved relative to baseline with patisiran treatment (LS mean change from baseline to 18 months of -4.4, -1.5 and -0.6, respectively). In patisirantreated patients, analysis of Norfolk QOL-DN symptom domain questions (deep pain, electric shocks, numbness, superficial pain, tingling/pins and needles, weakness and other unusual sensations) demonstrated improvement from baseline at 18 months for each domain at the majority of sites assessed (hands, arms, feet, and legs; Figure 3(A)). In contrast, placebo-treated patients reported a worsening from baseline for each symptom domain across the majority of body parts assessed (Figure 3(B)). In a further post-hoc analysis of the Norfolk QOL-DN assessment, Pearson correlations of change in score at 18 months in the mITT population demonstrated moderate to strong correlations of total Norfolk QOL-DN score with all other QOL measures assessed (R-ODS, r = -0.69; COMPASS-31, r = 0.48; EQ-5D-5L, r = -0.61 and EQ-VAS, r = -0.47).

EO-5D-5L

The mean (SD) EQ-5D-5L scores at baseline were similar in the patisiran and placebo groups (0.6 [0.2] each; Supplementary Table S1). At 18 months, patients receiving patisiran treatment had an improved EQ-5D-5L score compared with those receiving placebo (LS mean difference:

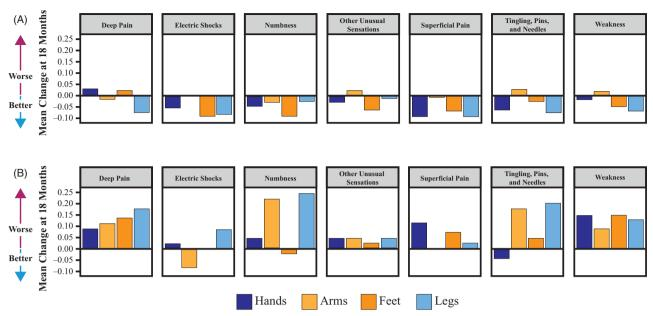


Figure 3. Mean change from baseline at 18 months in Norfolk QOL-DN symptom domain questions in (A) patisiran-treated or (B) placebo-treated patients. Norfolk QOL-DN: Norfolk Quality of Life-Diabetic Neuropathy questionnaire.

+0.2 points; 95% CI: 0.15, 0.25; $p = 1.4 \times 10^{-12}$; Figure 4(A)). A difference between treatment groups in favor of patisiran was also evident at the first assessment at 9 months (LS mean difference between groups: +0.1 points; 95% CI: 0.05, 0.14). In a post-hoc analysis, a larger proportion of patisiran-treated patients demonstrated preservation or improvement (≤ 0 point change from baseline to 18 months) in each EQ-5D-5L dimension compared with patients receiving placebo (mobility: 69.5 vs. 22.1%; self-care: 66.2 vs. 20.8%; usual activities: 71.7 vs. 24.7%; pain/discomfort: 73 vs. 31.2%; anxiety/depression: 81.1 vs. 45.5%, respectively).

EQ-VAS

The mean (SD) baseline EQ-VAS scores were 55.7 (20.0) and 54.6 (18.0) for the patisiran and placebo groups, respectively (Supplementary Table S1). EQ-VAS score improved (LS mean change: +2.4 points) in patisirantreated patients and worsened (LS mean change: -7.1 points) in patients receiving placebo, resulting in a LS mean difference of +9.5 points in favor of patisiran at 18 months (p=.0004; Figure 4(B)). Based on the EQ-VAS scores, patisiran-treated patients experienced a benefit in their overall health status, whereas patients receiving placebo perceived a rapid decline in their overall health within the 18 months of the APOLLO trial.

Measure of QOL related to activities of daily living: R-ODS

At baseline, the frequency distribution of R-ODS responses in patients in the placebo and patisiran groups of the APOLLO study indicated substantial difficulty in performing the major everyday activities (Figure 5(A)). Patients reported some difficulty in performing lower-intensity tasks, such as reading a book or newspaper (26.7%) and eating (30.2%) whereas most patients were unable to perform more difficult tasks such as standing for a long period of time (62.7%) or

running (75.6%). At 18 months, the overall R-ODS score indicated a significant benefit for patisiran versus placebo, with a difference in LS mean change from baseline of +9 (standard error of the mean [SEM] 1.0; 95% CI: 7.0, 10.9; $p = 4.07 \times 10^{-16}$; Figure 5(B)). The LS mean change from baseline to 18 months was 0 in the patisiran group, compared with -8.9 in the placebo group (Figure 5(B)). A difference between treatment groups was also evident at 9 months (LS mean difference: +4.3 points; 95% CI: 2.7, 5.8; Figure 5(B)).

At 18 months, the proportion of patients unable to perform activities was lower in the patisiran group compared with the placebo group in most activities assessed (Figure 5(A)), including high-intensity activities such as taking a shower (8.7 vs. 24.1%) and walking one flight of stairs (24.6 vs. 48.1%). A higher proportion of placebo-treated patients than patisiran-treated patients were unable to perform even low-intensity activities, such as making a sandwich (37 vs. 10.1%) or turning a key in a lock (27.8 vs. 10.1%), after 18 months of treatment. Patisiran treatment also led to an increase in the number of patients that found some everyday tasks possible, with either some or no difficulty, compared with placebo-treated patients following 18 months. Such tasks included walking one flight of stairs (able with some difficulty, 50 vs. 42.6%; able with no difficulty, 25.4 vs. 9.3%) and bending to pick up an object (able with some difficulty, 50 vs. 38.9%; able with no difficulty, 29 vs. 16.7%, respectively).

Measure of QOL related to autonomic dysfunction: COMPASS-31

The mean (SD) COMPASS-31 score at baseline was 30.6 (17.6) and 30.3 (16.4) points in the patisiran and placebo group, respectively (Supplementary Table S1). Patisirantreated patients had a significantly greater reduction in autonomic function score from baseline to 18 months than

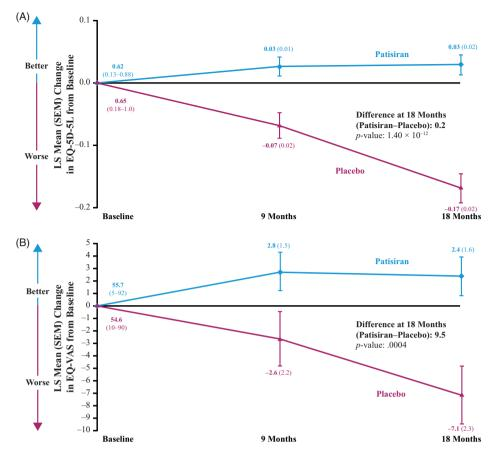


Figure 4. EQ-5D-5L and EQ-VAS assessments in the APOLLO study in the mITT population. (A) LS mean change in EQ-5D-5L score (range: 0 [worst health] to 1 [no impairment]) from baseline to 18 months in placebo and patisiran groups. (B) LS mean change in EQ-VAS score (range: 1–100) from baseline to 18 months in placebo and patisiran groups. At baseline, mean (range) scores for patisiran and placebo groups are shown on the graph. EQ-5D-5L: EuroQoL 5-dimensions-5 levels questionnaire; EQ-VAS: EuroQoL visual analog scale questionnaire; LS: least squares; mITT: modified intention-to-treat; SEM: standard error of the mean.

patients receiving placebo (LS mean difference: -7.5; 95% CI: -11.9, -3.2; p=.0008). This improvement from baseline in patisiran-treated patients was observed across all individual domains of COMPASS-31 [48].

Cardiac subpopulation

Consistent with the overall APOLLO population, patisirantreated patients in the pre-defined cardiac subpopulation experienced an improvement in QOL over 18 months compared with placebo. The mean change from baseline at 18 months in Norfolk QOL-DN in the patisiran and placebo groups was -2.6 and +20.4, respectively (LS mean difference: -23.0; 95% CI: -31.9, -14.0). In patients receiving patisiran, the physical functioning/large-fiber neuropathy, symptoms and autonomic domains all improved compared with baseline at 18 months, and all domains improved compared with placebo at 18 months. All domains worsened in patients receiving placebo compared with baseline at 18 months. When evaluating EQ-5D-5L in the cardiac subpopulation, there was a mean change from baseline to 18 months of -0.02 and -0.28 in the patisiran and placebo groups, respectively (LS mean difference: 0.26; 95% CI: 0.19, 0.34). In the cardiac subpopulation, the R-ODS mean change from baseline at 18 months in the patisiran and placebo groups was -1.9 and -11.8, respectively (LS mean difference: 9.9; 95% CI: 6.7, 13.0). The difference in R-ODS score between the patisiran and placebo groups at 18 months was slightly greater than that seen in the overall APOLLO population. For COMPASS-31, patisiran-treated patients in the cardiac subpopulation experienced an improvement from baseline to 18 months (mean change: -4.3 points; 95% CI: -7.5, -1.2); conversely, patients receiving placebo in the cardiac subpopulation experienced a decline in autonomic function (mean change: +4.6 points; 95% CI: -0.7, 9.9; LS mean difference patisiran-placebo: -9; 95% CI: -15.0, -2.9).

Discussion

hATTR amyloidosis has a heterogeneous presentation, in which polyneuropathy, autonomic dysfunction and cardiac involvement most often coexist and result in a wide range of signs and symptoms that reduce QOL [3,4,20–22,25,49–51].

The debilitating impact of this disease is highlighted by baseline scores in all QOL measures assessed in the APOLLO study, that were consistently worse in patients with hATTR amyloidosis compared with healthy adult volunteers [32,52–54]. In particular, APOLLO patients

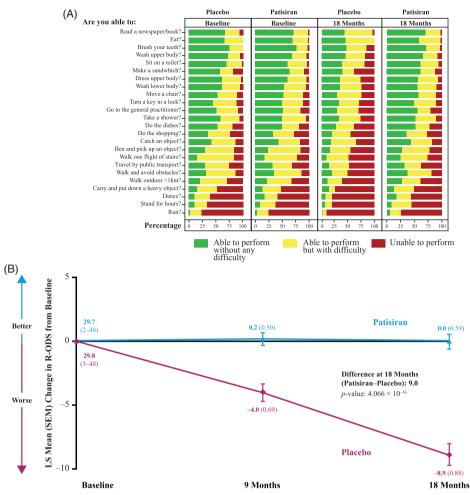


Figure 5. R-ODS assessments in the APOLLO study. (A) R-ODS responses at baseline and at 18 months in the overall APOLLO study population in patients receiving patisiran or placebo. Percentage of patients able to perform a task without any difficulty, able to perform a task but with some difficulty and unable to perform a task are shown for each treatment group at baseline and at 18 months. (B) LS mean change from baseline in overall R-ODS from baseline to 18 months in patients receiving patisiran or placebo. At baseline, mean (range) scores for patisiran and placebo groups are shown on the graph. LS: least squares; R-ODS: Rasch-built Overall Disability Scale; SEM: standard error of the mean.

experienced worse baseline scores in total and in each individual domain of Norfolk QOL-DN (Figure 1(A)) than healthy volunteers (total: 2.6 points) [32]. Furthermore, worse baseline scores than healthy volunteers were observed in EQ-5D-5L (0.9 in healthy volunteers [53]) and EQ-VAS (>71.6 in healthy population (Supplementary Table 1) [54]). The mean baseline COMPASS-31 scores also indicated substantial autonomic impairment compared with a score of approximately 9 points reported in healthy volunteers [52].

The burden on QOL is also significantly worse in patients with hATTR amyloidosis compared with other diseases [53]. Consistent with a recent analysis using baseline data from the phase 3 NEURO-TTR study of inotersen [55], in the APOLLO study (Supplementary Table 1), baseline Norfolk QOL-DN total scores and the domain of activities of daily living scores were worse than that reported by Veresui et al. [56] for patients with self-reported diabetic neuropathy with at least one episode of ulceration, gangrene, or amputation (total score 50.4 and domain score 5.9, respectively). Baseline data from the NEURO-TTR study also indicated that the impairment in physical functioning in patients with hATTR

amyloidosis was comparable with or worse than, other chronic conditions (e.g. chronic heart failure, Crohn's disease) [55], while baseline EQ-5D-5L scores show hATTR amyloidosis is associated with greater impairment in QOL than reported in cancer and heart disease [53]. All together, these findings highlight the tremendous impact of hATTR amyloidosis and the need for early diagnosis and effective early treatment to improve outcomes.

In the current analysis of phase 3 APOLLO data, patisiran treatment demonstrated a significant benefit compared with placebo across all measures of QOL, providing evidence of the efficacy of this drug on the wide spectrum of manifestations that dramatically affect daily functioning and social life for patients with hATTR amyloidosis. The improvements in Norfolk QOL-DN score at 18 months strongly correlated with improvements in R-ODS and EQ-5D-5L and had a moderate positive correlation with improvements in COMPASS-31 and EQ-VAS. This highlights that QOL tools used in APOLLO were appropriate measures for this disease and further strengthens the significant data demonstrating the efficacy of patisiran on other

outcome measures. Compared with placebo, differences in favour of patisiran were frequently demonstrated after 9 months of treatment, with statistically significant improvement across all QOL measures at 18 months. This improvement was also observed in the pre-defined cardiac subpopulation in APOLLO, highlighting the benefit of patisiran on QOL for patients with the commonly observed mixed phenotype of polyneuropathy and cardiomyopathy. This latter finding is of considerable importance given the substantial QOL impairment associated with cardiomyopathy in these patients [18,50]. Of note, the outcomes for EQ-5D-5L, R-ODS, and COMPASS-31 were comparable with those reported in the phase 2 OLE study, broadening the evidence supporting the benefit of patisiran treatment on QOL in patients with hATTR amyloidosis [57].

This study also highlights the rapid deterioration in QOL experienced by patients with hATTR amyloidosis, as demonstrated by the consistently progressive worsening across QOL endpoints in placebo patients in the overall population and cardiac subpopulation. Overall, the rapid disease worsening in patients who received placebo in the APOLLO study is aligned with the natural history studies of the disease, which describe progressive worsening of QOL measures in patients with neurologic involvement [1] or cardiac involvement [50]. The worsening of hATTR amyloidosis is particularly noticeable when compared with other diseases, including different polyneuropathies. For example, natural history and placebo-controlled interventional studies in patients with hATTR amyloidosis with polyneuropathy show a 10- to 14-point increase (worsening) per year in neurologic impairment as measured by the NIS [1], compared with NIS progression at a rate that is typically less than 1 point per year in patients with diabetic polyneuropathy [58]. Considering the significant correlation between NIS score and QOL scores (e.g. Norfolk QOL-DN and SF-36) in patients with hATTR amyloidosis [32,59], these data suggest a more rapid decline in QOL in this disease compared with diabetic polyneuropathy.

The findings of the current study highlight the urgency to diagnose patients as early as possible, and subsequently, start treatment. In patients randomized to the placebo group in APOLLO, the most profound worsening in QOL occurred in the earlier stages of disease (Figure 2), with patients continuing to accumulate greater QOL burden with each PND score increase. Within 18 months, patients on placebo with a PND score of II or IIIa at baseline experienced a decline in Norfolk QOL-DN score that surpassed the mean baseline Norfolk QOL-DN score for patients with PND IIIa or IIIb at baseline, respectively. Consistently, the importance of early intervention in hATTR amyloidosis is suggested by an observational study in untreated patients indicating a steep decline in Norfolk QOL-DN score in the period immediately following disease onset [32]. Furthermore, patients treated with placebo in other clinical studies in hATTR amyloidosis with polyneuropathy have shown worsening in QOL measures (Norfolk QOL-DN, SF-36) and neurologic impairment over 18-24 months [13,34,35].

A limitation of this study is that QOL burden may also extend to other domains not assessed in APOLLO, such that the full impact of hATTR amyloidosis on QOL may not be completely captured.

In conclusion, the APOLLO trial incorporated a range of different QOL measures, that were critical to fully assess the effect of patisiran on the multisystem nature of hATTR amyloidosis. Patisiran provided a significant and sustained improvement in QOL compared with placebo, with effects observed as early as 9 months. These data corroborate previous evidence of the significant benefit of patisiran on the disease manifestations that underpin QOL impairment in patients with hATTR amyloidosis with polyneuropathy [14]. The poor QOL observed in patients with this disease at baseline and the subsequent rapid deterioration without intervention, particularly seen at the earliest stages of disease, demonstrate the importance and benefit of diagnosing the disease as early as possible as well as initiating treatment early in the disease course.

Acknowledgements

Editorial assistance in the preparation of this manuscript was provided by Adelphi Communications Ltd, UK funded by Alnylam Pharmaceuticals. We would like to thank Anastasia McManus (Alnylam Pharmaceuticals, Inc.) for her assistance during preparation of this manuscript.

Disclosure statement

Laura Obici reports grants and non-financial support from Alnylam Pharmaceuticals, during the study. Outside the submitted work, Laura Obici received speaker honoraria from Akcea Therapeutics, Alnylam Pharmaceuticals and Pfizer Inc. John L. Berk reports compensation for study investigator and coordinator time and hospital services from Alnylam Pharmaceuticals during the study. Outside the submitted work, John L. Berk acknowledges personal fees from Alnylam Pharmaceuticals for visiting professor presentations, from Akcea Therapeutics for attendance at an advisory committee, from Intellia Therapeutics and Corino Therapeutics for scientific advisory boards and also reports study investigator and coordinator compensation from Pfizer Inc. Alejandra González-Duarte reports serving as a consultant for Alnylam Pharmaceuticals and Pfizer Inc. Teresa Coelho reports personal fees from Alnylam Pharmaceuticals and personal fees and financial support to attend scientific meetings from Pfizer Inc., outside the submitted work. Julian Gillmore has served as an Advisory Board member for Alnylam Pharmaceuticals. Hartmut H-J Schmidt has nothing to disclose. Matthias Schilling received honoraria and travel fees from Alnylam Pharmaceuticals, Akcea Therapeutics, Pfizer Inc., Teva Pharmaceutical Industries, Sanofi Genzyme and CSL Behring, outside the submitted work. Taro Yamashita has no conflicts to disclose. Céline Labeyrie reports grants during the study and personal fees for presentations and attendance at congresses outside the submitted work from Alnylam Pharmaceuticals. Thomas H. Brannagan III reports grants and personal fees from Alnylam Pharmaceuticals during the study and personal fees from Ionis Pharmaceuticals, Akcea Therapeutics and Pfizer Inc., outside the submitted work. Senda Ajroud-Driss reports speaker fees and consulting fees for serving on an advisory board, outside the submitted work, from Alnylam Pharmaceuticals. Peter Gorevic has no conflicts to report. Arnt V. Kristen received honoraria and fees for lectures and speakers' bureaus from Alnylam Pharmaceuticals, Akcea Therapeutics and Pfizer Inc. Jaclyn Franklin was an employee of Alnylam Pharmaceuticals and is now an employee of Voyager Therapeutics. Jihong Chen, Marianne T. Sweetser, and Jing Jing Wang are all employees of Alnylam



Pharmaceuticals and all report owning Alnylam Pharmaceutical stock and stock options. David Adams reports consultancy fees and clinical grants from Alnylam Pharmaceuticals, and clinical grants and symposium speaker fees from Pfizer Inc., outside the submitted work.

Funding

This study was funded by Alnylam Pharmaceuticals.

ORCID

John L. Berk http://orcid.org/0000-0002-1768-2373 Arnt V. Kristen http://orcid.org/0000-0001-7657-3700

References

- Adams D, Coelho T, Obici L, et al. Rapid progression of familial amyloidotic polyneuropathy: a multinational natural history study. Neurology. 2015;85(8):675-682.
- Damy T, Judge DP, Kristen AV, et al. Cardiac findings and events observed in an open-label clinical trial of tafamidis in patients with non-Val30Met and non-Val122Ile hereditary transthyretin amyloidosis. J Cardiovasc Transl Res. 2015;8(2):
- Hanna M. Novel drugs targeting transthyretin amyloidosis. Curr Heart Fail Rep. 2014;11(1):50-57.
- Hawkins PN, Ando Y, Dispenzeri A, et al. Evolving landscape in the management of transthyretin amyloidosis. Ann Med. 2015;47(8):625-638.
- Kelly JW. Amyloid fibril formation and protein misassembly: a structural quest for insights into amyloid and prion diseases. Structure. 1997;5(5):595-600.
- Mohty D, Damy T, Cosnay P, et al. Cardiac amyloidosis: updates in diagnosis and management. Arch Cardiovasc Dis. 2013;106(10):528-540.
- Parman Y, Adams D, Obici L, et al. Sixty years of transthyretin familial amyloid polyneuropathy (TTR-FAP) in Europe: where are we now? A European network approach to defining the epidemiology and management patterns for TTR-FAP. Curr Opin Neurol. 2016;29(Suppl. 1):S3-S13.
- Adams D, Koike H, Slama M, et al. Hereditary transthyretin amyloidosis: a model of medical progress for a fatal disease. Nat Rev Neurol. 2019;15(7):387-404.
- Conceição I, Gonzalez-Duarte A, Obici L, et al. Red-flag symptom clusters in transthyretin familial amyloid polyneuropathy. J Peripher Nerv Syst. 2016;21(1):5-9.
- [10] Shin SC, Robinson-Papp J. Amyloid neuropathies. Mt Sinai J Med. 2012;79(6):733-748.
- Rapezzi C, Quarta CC, Obici L, et al. Disease profile and differential diagnosis of hereditary transthyretin-related amyloidosis with exclusively cardiac phenotype: an Italian perspective. Eur Heart J. 2013;34(7):520-528.
- Coelho T, Maurer MS, Suhr OB. THAOS The Transthyretin [12] Amyloidosis Outcomes Survey: initial report on clinical manifestations in patients with hereditary and wild-type transthyretin amyloidosis. Curr Med Res Opin. 2013;29(1):63-76.
- [13] Benson MD, Waddington-Cruz M, Berk JL, et al. Inotersen treatment for patients with hereditary transthyretin amyloidosis. N Engl J Med. 2018;379(1):22-31.
- [14] Adams D, Gonzalez-Duarte A, O'Riordan WD, et al. Patisiran, an RNAi therapeutic, for hereditary transthyretin amyloidosis. N Engl J Med. 2018;379(1):11-21.
- [15] Adams D. Recent advances in the treatment of familial amyloid polyneuropathy. Ther Adv Neurol Disord. 2013;6(2):129-139.
- [16] Adams D, Suhr OB, Dyck PJ, et al. Trial design and rationale for APOLLO, a phase 3, placebo-controlled study of patisiran

- in patients with hereditary ATTR amyloidosis with polyneuropathy. BMC Neurol. 2017;17(1):181.
- [17] Coutinho P, DeSilva AM, Lima JL, et al. Forty years of experience with type I amyloid neuropathy: review of 483 cases. In: Glenner G, Costa P, de Freitas A, editors. Amyloid and Amyloidosis. Amsterdam: Excerpta Medica; 1980. p. 88-98.
- Swiecicki PL, Zhen DB, Mauermann ML, et al. Hereditary ATTR amyloidosis: a single-institution experience with 266 patients. Amyloid. 2015;22(2):123-131.
- Sattianayagam PT, Hahn AF, Whelan CJ, et al. Cardiac pheno-[19] type and clinical outcome of familial amyloid polyneuropathy associated with transthyretin alanine 60 variant. Eur Heart J. 2012;33(9):1120-1127.
- Pruppers MH, Merkies IS, Faber CG, et al. The Val30Met familial amyloid polyneuropathy specific Rasch-built overall disability scale (FAP-RODS^(c)). J Peripher Nerv Syst. 2015; 20(3):319-327.
- Amyloidosis Research Consortium. The voice of the patient report - amyloidosis; 2016 [cited 2020 Jan 27]. Available from: https://www.arci.org/wp-content/uploads/2018/05/Voice-of-the-Patient.pdf.
- Duncan D. With hope for a cure; 2018 [cited 2020 Jan 27]. Available from: http://amyloidosis.org/proactive-3/
- Ando Y, Coelho T, Berk JL, et al. Guideline of transthyretinrelated hereditary amyloidosis for clinicians. Orphanet J Rare Dis. 2013;8(1):31.
- Dungu JN, Anderson LJ, Whelan CJ, et al. Cardiac transthyretin amyloidosis. Heart. 2012;98(21):1546-1554.
- Wixner J, Mundayat R, Karayal ON,et al. THAOS: gastrointestinal manifestations of transthyretin amyloidosis - common complications of a rare disease. Orphanet J Rare Dis. 2014;9(1):61.
- [26] Gonzalez-Duarte A. Autonomic involvement in hereditary transthyretin amyloidosis (hATTR amyloidosis). Clin Auton Res. 2019;29(2):245-251.
- Ruberg FL, Maurer MS, Judge DP, et al. Prospective evaluation of the morbidity and mortality of wild-type and V122I mutant transthyretin amyloid cardiomyopathy: The Transthyretin Amyloidosis Cardiac Study (TRACS). Am Heart J. 2012;164(2): 222-228 e221.
- [28] Strickland L. Life is what you make it. Amyloidosis foundation; 2018 [cited 2020 Jan 27]. Available from: http://amyloidosis. org/life-is-what-you-make-it-2/.
- Regnault A, Denoncourt R, Strahs A, et al. Measurement properties of the Rasch-built overall disability scale in patients with hereditary ATTR amyloidosis with polyneuropathy. 22nd Annual International Conference of the International Society for Pharmacoeconomics and Outcomes Research (ISPOR); 2017 Nov 4-8; Boston, MA, USA.
- Stewart M, Shaffer S, Murphy B, et al. Characterizing the high disease burden of transthyretin amyloidosis for patients and caregivers. XVth International Symposium on Amyloidosis (ISA); 2016 Jul 3-7; Uppsala, Sweden.
- Schmidt H, Lin H, Agarwal S, et al. Impact of hereditary transthyretin-mediated amyloidosis on use of health care services: an analysis of the APOLLO study. XVIth International Symposium on Amyloidosis (ISA); 2018 Jul 13-16; Kumamoto, Japan.
- Vinik EJ, Vinik AI, Paulson JF, et al. Norfolk QOL-DN: validation of a patient reported outcome measure in transthyretin familial amyloid polyneuropathy. J Peripher Nerv Syst. 2014; 19(2):104-114.
- Ines M, Coelho T, Conceicao I, et al. Transthyretin familial amyloid polyneuropathy impact on health-related quality of life. International Society for Pharmacoeconomics and Outcomes Research (ISPOR); 2015 Nov 7-11; Milan, Italy.
- [34] Coelho T, Maia LF, Martins da Silva A, et al. Tafamidis for transthyretin familial amyloid polyneuropathy: a randomized, controlled trial. Neurology. 2012;79(8):785-792.
- [35] Berk JL, Suhr OB, Obici L, et al. Repurposing diflunisal for familial amyloid polyneuropathy: a randomized clinical trial. JAMA. 2013;310(24):2658-2667.

- [36] Coelho T, Adams D, Silva A, et al. Safety and efficacy of RNAi therapy for transthyretin amyloidosis. N Engl J Med. 2013; 369(9):819-829.
- Suhr OB, Coelho T, Buades J, et al. Efficacy and safety of pati-[37] siran for familial amyloidotic polyneuropathy: a phase II multidose study. Orphanet J Rare Dis. 2015;10(1):109.
- [38] Alnylam Pharmaceuticals Inc. US prescribing information: ONPATTRO (patisiran) lipid complex injection, for intravenous use; 2018 [cited 2020 Jan 27]. Available from: https://www. accessdata.fda.gov/drugsatfda_docs/label/2018/210922s000lbl.pdf.
- European Medicines Agency. Summary of product characteristics: Onpattro 2 mg/mL concentrate for solution for infusion; 2018 [cited 2020 Jan 27). Available from: https://www.ema.europa.eu/documents/product-information/onpattro-epar-productinformation_en.pdf.
- [40] Solomon SD, Adams D, Kristen A, et al. Effects of patisiran, an RNA interference therapeutic, on cardiac parameters in patients with hereditary transthyretin-mediated amyloidosis. Circulation. 2019;139(4):431-443.
- [41] Vinik EJ, Haves RP, Oglesby A, et al. The development and validation of the Norfolk QOL-DN, a new measure of patients' perception of the effects of diabetes and diabetic neuropathy. Diabetes Technol Ther. 2005;7(3):497-508.
- Vinik EJ, Paulson JF, Ford-Molvik SL, et al. German-translated [42] Norfolk quality of life (QOL-DN) identifies the same factors as the English version of the tool and discriminates different levels of neuropathy severity. J Diabetes Sci Technol. 2008;2(6): 1075-1086.
- [43] Vinik EJ, Vinik AI. Trascending tradition: quality of life as the inextricable link between activities of daily living and specific organ and disease states. In: Farquhar I, Summers KH, Sorkin A, editors. The value of innovation: impact on health, life quality, safety, and regulatory research in human capital and development. Bingley, UK: Emerald Group Publishing Limited; 2007. p. 29-52.
- van Reenen MJ. EQ-5D-5L user guide: basic information on [44]how to use the EQ-5D-5L instrument. 2015 [cited 2020 Jan 27]. Available from: https://euroqol.org/wp-content/uploads/2016/ 09/EQ-5D-5L_UserGuide_2015.pdf.
- [45] Overdorp EJ, Kessels RP, Claassen JA, et al. The combined effect of neuropsychological and neuropathological deficits on instrumental activities of daily living in older adults: a systematic review. Neuropsychol Rev. 2016;26(1):92-106.
- [46] van Nes SI, Vanhoutte EK, van Doorn PA, et al. Rasch-built Overall Disability Scale (R-ODS) for immune-mediated peripheral neuropathies. Neurology. 2011;76(4):337-345.

- Sletten DM, Suarez GA, Low PA, et al. COMPASS 31: a refined and abbreviated Composite Autonomic Symptom Score. Mayo Clin Proc. 2012;87(12):1196-1201.
- [48] Mauermann M, Adams D, Gonzalez-Duarte A, et al. Impact of patisiran on autonomic neuropathy in hereditary transthyreinmediated amyloidosis patients. 15th International Congress on Neuromuscular Diseases (ICNMD); 2018 Jul 6-10; Vienna, Austria
- [49] Ng Wing Tin S, Planté-Bordeneuve V, Salhi H, et al. Characterization of pain in familial amyloid polyneuropathy. J Pain. 2015;16(11):1106-1114.
- [50] Lane T, Fontana M, Martinez-Naharro A, et al. Natural history, quality of life, and outcome in cardiac transthyretin amyloidosis. Circulation. 2019;140(1):16-26.
- [51] Ruberg FL, Berk JL. Transthyretin (TTR) cardiac amyloidosis. Circulation. 2012;126(10):1286-1300.
- [52] Adler BL, Russell JW, Hummers LK, et al. Symptoms of autonomic dysfunction in systemic sclerosis assessed by the COMPASS-31 questionnaire. J Rheumatol. 2018;45(8):1145-1152.
- Mitchell PM, Al-Janabi H, Richardson J, et al. The relative impacts of disease on health status and capability wellbeing: a multi-country study. PLOS One. 2015;10(12):e0143590.
- Hanmer J, Lawrence WF, Anderson JP, et al. Report of nation-[54] ally representative values for the noninstitutionalized US adult population for 7 health-related quality-of-life scores. Med Decis Making. 2006;26(4):391-400.
- [55] Yarlas A, Gertz MA, Dasgupta NR, et al. Burden of hereditary transthyretin amyloidosis on quality of life. Muscle Nerve. 2019;60(2):169-175.
- [56] Veresiu AI, Bondor CI, Florea B, et al. Detection of undisclosed neuropathy and assessment of its impact on quality of life: a survey in 25,000 Romanian patients with diabetes. J Diabetes Complications. 2015;29(5):644-649.
- Adams D, Coelho T, Conceição I, et al. Phase 2 open-label extension (OLE) study of patisiran, an investigational RNAi therapeutic for the treatment of polyneuropathy due to hereditary ATTR (hATTR) amyloidosis: final 24-month data. Boston, MA, USA: American Academy of Neurology (AAN); 2017.
- [58] Ziegler D, Low PA, Litchy WJ, et al. Efficacy and safety of antioxidant treatment with α-lipoic acid over 4 years in diabetic polyneuropathy: the NATHAN 1 trial. Dia Care. 2011;34(9): 2054-2060.
- [59] Dyck PJ, Kincaid JC, Dyck PJB, et al. Assessing mNIS + 7_{IONIS} and international neurologists proficiency in a familial amyloidotic polyneuropathy trial. Muscle Nerve. 2017;56(5):901-911.