# Rate-Splitting Multiple Access for Joint Radar-Communications with Low-Resolution DACs

Onur Dizdar<sup>1</sup>, Aryan Kaushik<sup>2</sup>, Bruno Clerckx<sup>1</sup>, Christos Masouros<sup>2</sup>

<sup>1</sup>Department of Electrical and Electronic Engineering, Imperial College London (ICL), United Kingdom.

<sup>2</sup>Department of Electronic and Electrical Engineering, University College London (UCL), United Kingdom.

Emails: {o.dizdar, b.clerckx}@imperial.ac.uk, {a.kaushik, c.masouros}@ucl.ac.uk

Abstract—In this paper, we introduce the design of a multiantenna Joint Radar-Communication (JRC) system with Rate Splitting Multiple Access (RSMA) and low resolution Digital-to-Analog Converter (DAC) units. Using RSMA, the communication messages are split into private and common parts, then precoded and quantized before transmission. We use a problem formulation to design the JRC system with RSMA and low resolution DACs by maximizing communication sum-rate and the proximity of the resulting JRC waveform to an optimal radar beampattern under an average transmit power constraint. We solve the joint sumrate maximization and beampattern error minimization problem using Alternating Direction Method of Multipliers (ADMM) method. The numerical results show that RSMA achieves a significantly higher sum-rate compared to SDMA while providing the same Normalized Mean Square Error (NMSE) for the designed radar beampattern.

Index Terms—Rate splitting multiple access, joint radar-communication, radar beampattern, low resolution DACs.

# I. INTRODUCTION

Joint Radar-Communication (JRC) systems share the common spectral and hardware resources to efficiently use the limited radio frequency spectrum [1]–[3]. Some existing JRC systems focus on the single-antenna radar systems [4], [5], which can be upgraded to multi-antenna systems to obtain improved radar performance [6]. In this direction, the use of multiple antennas has been discussed in existing literature to exploit more degrees of freedom in joint sensing and communication systems [7]–[9]. For the multi-antenna JRC systems, managing the interference among the communication users and radar targets efficiently has significant importance.

Rate-Splitting Multiple Access (RSMA) is a multiple access technique for multi-antenna systems that relies on linearly precoded RS at the transmitter and successive interference cancellation (SIC) at the receivers [10], [11]. RSMA manages interference in a flexible and robust manner by partially decoding interference and treating the remaining interference as noise. The RSMA technique outperforms existing multiple access schemes such as Space Division Multiple Access (SDMA) and Non-Orthogonal Multiple Access (NOMA) [11]–[13]. Therefore, RSMA is a natural candidate to be employed in JRC system to manage the interference efficiently.

In addition to the interference management, reducing the hardware complexity and designing a power efficient system is also of high importance in JRC systems. In [14]–[16], the authors provide energy efficient frameworks using low-resolution

Digital-to-Analog Converters (DACs) and Analog-to-Digital Converters (ADCs) for communication-only Multiple-Input Multiple-Output (MIMO) systems. The authors provide radio-frequency chain optimization for MIMO based JRC systems in [17]. Low resolution sampling can be implemented to further save power consumption, as discussed in [18] for a communication-only system. References [19], [20] suggest the use of low resolution ADVs for the JRC systems. However, the use of low resolution DAC sampling has not been widely exploited for multi-antenna JRC systems.

RSMA was first considered for JRC in [21]. However, the impact of low resolution DACs in such JRC system has not been investigated. In this paper, we formulate an optimization problem for the communication rate and the proximity of the JRC waveform to a designed radar beampattern, by involving the RSMA strategy and the impact of low resolution DAC distortion. The resulting non-convex problem is solved using Alternating Direction Method of Multipliers (ADMM) method. We analyze the sum-rate and Normalized Mean Square Error (NMSE) performances, all with respect to the variation in the number of DAC quantization bits. We consider a total transmit power budget to be shared among the transmit precoders and the DACs. By simulation results, we demonstrate that the maximum sum-rate is achieved by a number of quantization bits which is smaller than the maximum number allowed under the total transmit power budget. Furthermore, we show that RSMA achieves a significantly higher sum-rate than SDMA for all considered numbers of quantization bits.

Notation: Vectors and matrices are denoted by bold lower-case letters and bold uppercase letters, respectively; |.| and  $||.||_2$  are the absolute value of a scalar and  $l_2$ -norm of a vector, respectively. The vector  $\mathbf{a}^H$  is the Hermitian transpose of a vector  $\mathbf{a}$ .  $\mathcal{CN}(0,\sigma^2)$  denotes the Circularly Symmetric Complex Gaussian distribution with zero mean and variance  $\sigma^2$ . The matrix  $\mathbf{I}_n$  denotes the n-by-n identity matrix. The operator  $\mathrm{Diag}(X_1,\ldots,X_K)$  builds a matrix X by placing the matrices  $X_1,\ldots,X_K$  diagonally and setting all other elements to zero. The operator  $\mathrm{diag}(X)$  builds a vector x from the diagonal elements of X.

# II. RSMA AND QUANTIZATION BASED SYSTEM MODEL

# A. System Model

We consider a JRC system consisting of one transmitter with  $N_t$  transmit antennas serving K single-antenna users indexed

by  $K = \{1, ..., K\}$  while detecting a single target. We employ RSMA to perform multiple-access communications. Fig. 1 shows the RSMA based JRC system with low resolution DAC quantization.

RSMA splits the user messages into common and private parts, encodes the common parts of the user messages into a common stream to be decoded by all receivers, encodes the private parts of the user messages into private streams and superposes them in a non-orthogonal manner. We consider that the messages intended for the communication users,  $W_k$ , are split into common and private parts, i.e.,  $W_{c,k}$  and  $W_{p,k}$ ,  $\forall k \in \mathcal{K}$ . The common parts of the messages,  $W_{c,k}$ , are combined into the common message  $W_c$ . The common message  $W_c$  and the private messages are independently encoded into streams  $s_c$  and  $s_k$ ,  $\forall k \in \mathcal{K}$ , respectively. Linear precoding is applied to all streams with  $\mathbf{P} = [\mathbf{p}_c, \mathbf{p}_1, \dots, \mathbf{p}_K]$ , where  $\mathbf{p}_c$ ,  $\mathbf{p}_k \in \mathbb{C}^{n_t}$  are the precoders for the common and private stream for the k-th user, respectively. The communication signal at the transmitter is expressed as

$$\mathbf{x} = \mathbf{p}_c s_c + \sum_{k=1}^{K} \mathbf{p}_k s_k. \tag{1}$$

We assume that the streams have unit power, so that  $\mathbb{E}\left\{\mathbf{s}(\mathbf{s})^H\right\} = \mathbf{I}$ , where  $\mathbf{s} = [s_c, s_1, \dots, s_K]$ . We assume  $s_c^f$ ,  $s_k^f$  and  $s_j^e$ ,  $\forall k \in \mathcal{K}$ ,  $\forall j \in \mathcal{J}$  are chosen independently from a Gaussian alphabet for theoretical analysis. The signal received by k-th user is written as

$$\mathbf{y}_k = \mathbf{h}_k^H \mathbf{x} + z_k, \quad \forall k \in \mathcal{K}, \tag{2}$$

where  $\mathbf{h}_k \in \mathbb{C}^{n_t}$  is the channel vector and  $z_k \sim \mathcal{CN}(0, \sigma_n^2)$  is the Additive White Gaussian Noise (AWGN) component for the k-th user.

The detection of the messages is carried out using the SIC algorithm. The common stream is detected first to obtain the common message estimate  $\hat{W}_c$  by treating the private streams as noise. The common stream is then reconstructed using  $\hat{W}_c$  and subtracted from the received signal. The remaining signal is used to detect the private messages  $\hat{W}_{p,k}$ . Finally, the estimated message for the kth user,  $\hat{W}_k$ , is obtained by combining  $\hat{W}_{c,k}$  and  $\hat{W}_{p,k}$ .

# B. Quantization Model

We consider a linear model approximation for the quantization noise of the DACs, as also discussed in [22]. We define the uniform scalar quantizer function  $\mathcal{Q}(x)$  for an RF chain as

$$Q(u) \approx \delta u + \epsilon,$$
 (3)

where the parameter  $\delta$  represents the quantization resolution of b bits and is expressed in terms of b as

$$\delta = \sqrt{1 - \frac{\pi\sqrt{3}}{2}} 2^{-2b}. (4)$$

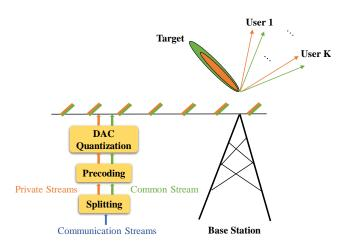


Fig. 1: JRC system with RSMA and Low Resolution DACs.

The quantization noise  $\epsilon \sim \mathcal{CN}(0, \sigma_e^2)$  is uncorrelated with the input signal u. The quantization noise variance is expressed as  $\sigma_e = \delta^2 (1 - \delta^2)^2$ .

We assume that each RF chain has identical number of quantization bits and quantization error variances. Then, following (1), the transmitted signal x is written as

$$Q(\mathbf{x}) \approx \delta \mathbf{x} + \boldsymbol{\epsilon},\tag{5}$$

where  $\epsilon \sim \mathcal{CN}(0, \sigma_e^2 \mathbf{I}_{n_t})$  and independent of  $\mathbf{x}$ . The power consumption of each active DAC is proportional to the number of quantization bits. The power consumption model is expressed as

$$P(\delta) = \left[ P_{\text{DAC}} \sqrt{\frac{\pi\sqrt{3}}{2(1-\delta^2)}} \right], \tag{6}$$

with  $P_{\rm DAC}$  being the power consumption coefficient. In the next section, we discuss the sum-rate maximization and radar beampattern design problem which includes the impact of low resolution DACs, and present the ADMM-based solution.

# III. SUM-RATE MAXIMIZATION AND TRANSMIT RADAR BEAMPATTERN DESIGN

## A. Problem Formulation

We can express the transmitted signal for RSMA under the quantization effects of the DACs from (1) and (5) as

$$\tilde{\mathbf{x}} = Q(\mathbf{x}) = \delta(\mathbf{p}_c s_c + \sum_{k=1}^K \mathbf{p}_k s_k) + \epsilon = \delta \mathbf{P} \mathbf{s} + \epsilon. \quad (7)$$

Using (2) and (7), the received RSMA signal at the *i*-th user under DAC quantization error is written as

$$\tilde{\mathbf{y}}_i = \mathbf{h}_i^H \tilde{\mathbf{x}} + z_i = \mathbf{h}_i^H \delta \mathbf{p}_c s_c + \sum_{k=1}^K \mathbf{h}_i^H \delta \mathbf{p}_k s_k + \underbrace{\mathbf{h}_i^H \epsilon + z_i}_{\eta_i}, \quad (8)$$

where  $\eta_i \sim \mathcal{CN}(0, \sigma_{\eta,i}^2)$  and  $\sigma_{\eta,i}^2 = \sigma_e^2 \mathbf{h}_i^H \mathbf{h}_i + \sigma_n^2$ . As it can be observed from the expression in (8), the effects of DAC

quantization is reflected by a multiplicative factor  $\delta$  on the precoders and an increased noise variance.

We express the received SINR values for the common and private streams as

$$\gamma_{c,k}(\mathbf{P}, \delta, \sigma_{e}) = \frac{\delta^{2} |\mathbf{h}_{k}^{H} \mathbf{p}_{c}|^{2}}{\sigma_{\eta,i}^{2} + \delta^{2} \sum_{i \in \mathcal{K}} |\mathbf{h}_{k}^{H} \mathbf{p}_{i}|^{2}}, 
= \frac{|\mathbf{h}_{k}^{H} \mathbf{p}_{c}|^{2}}{\frac{\sigma_{\eta,i}^{2}}{\delta^{2}} + \sum_{i \in \mathcal{K}} |\mathbf{h}_{k}^{H} \mathbf{p}_{i}|^{2}}, 
\gamma_{k}(\mathbf{P}, \delta, \sigma_{e}) = \frac{\delta^{2} |\mathbf{h}_{k}^{H} \mathbf{p}_{k}|^{2}}{\sigma_{\eta,i}^{2} + \delta^{2} \sum_{i \in \mathcal{K}, i \neq k} |\mathbf{h}_{k}^{H} \mathbf{p}_{i}|^{2}} 
= \frac{|\mathbf{h}_{k}^{H} \mathbf{p}_{k}|^{2}}{\frac{\sigma_{\eta,i}^{2}}{\delta^{2}} + \sum_{i \in \mathcal{K}, i \neq k} |\mathbf{h}_{k}^{H} \mathbf{p}_{i}|^{2}}.$$
(10)

We extend the optimization problem in [21] to obtain the optimal precoders for JRC with DAC quantization. Our objective function jointly maximizes the sum-rate and minimizes the radar beampattern error  $\sum_{m=1}^{M} |\alpha P_d(\theta_m) - \mathbf{a}^H(\theta_m) \mathbf{R} \mathbf{a}(\theta_m)|^2, \text{ with } \theta_m \text{ representing the } m\text{-th azimuth angle grid in degrees, for } m = \{1, 2, \ldots, M\}, P_d(\theta_m) \text{ representing the desired beampattern amplitude at } \theta_m \text{ and } \mathbf{R} = \mathbb{E}\left\{\tilde{\mathbf{x}}\tilde{\mathbf{x}}^H\right\} \text{ is the covariance matrix of the signal at the transmitter [23], calculated as}$ 

$$\mathbf{R} = \mathbb{E}\left\{ (\delta \mathbf{P} \mathbf{s} + \boldsymbol{\epsilon})(\delta \mathbf{P} \mathbf{s} + \boldsymbol{\epsilon})^H \right\} = \delta^2 \mathbf{P} \mathbf{P}^H + \sigma_e^2 \mathbf{I}_{N_t}. \quad (11)$$

The cross-correlation terms do not appear in (11) due to the random quantization error being zero-mean and independent of the transmit symbols. Substituting (11) into the error metric, the radar beampattern error is obtained as  $\sum_{m=1}^{M} |\alpha P_d(\theta_m) - \delta^2 \mathbf{a}^H(\theta_m) \mathbf{P} \mathbf{P}^H \mathbf{a}(\theta_m) - \sigma_e^2 N_t|^2$ . Note that the effect of the random quantization noise  $\epsilon$  on the radar beampattern error is independent of the precoder matrix.

The transmit steering vector  $\mathbf{a}(\theta_m)$  is defined as  $\mathbf{a}(\theta_m) = [1, e^{j2\pi sin(\theta_m)d}, \dots, e^{j2\pi(N_t-1)sin(\theta_m)d}]$ , where d is the normalized distance between adjacent array elements with respect to wavelength. We substitute the SINR expressions (9) and (10) and the multiplicative factor  $\delta$  into the considered formulation to capture the effects of quantization. Furthermore, we include the power consumption of each DAC,  $P(\delta)$ , in the total transmitter power budget to be shared with power allocated to the precoders. The problem formulation is given as

$$\max_{\alpha, \mathbf{c}, \mathbf{P}} \sum_{k \in \mathcal{K}} (C_k + R_k(\mathbf{P}, \delta, \sigma_e))$$
$$- \lambda \sum_{m=1}^{M} |\alpha P_d(\theta_m) - \delta^2 \mathbf{a}^H(\theta_m) \mathbf{P} \mathbf{P}^H \mathbf{a}(\theta_m) - \sigma_e^2 N_t|^2$$

s.t. 
$$\sum_{k \in \mathcal{K}} C_k \le R_{c,k}(\mathbf{P}, \delta, \sigma_e), \quad k \in \mathcal{K}$$
 (12b)

$$c \ge 0$$
 (12c)

$$\operatorname{diag}\left(\mathbf{P}\mathbf{P}^{H}\right) + P(\delta)\mathbf{1} = \frac{P_{\text{total}}\mathbf{1}}{N_{t}}$$
(12d)

$$\alpha > 0.$$
 (12e)

# Algorithm 1: ADMM-Based Algorithm

$$\begin{array}{l} t \leftarrow 0, \mathbf{v}_r^0, \mathbf{u}_r^0, \mathbf{d}^0 \\ \textbf{while} \ ||\mathbf{r}^t||_2 \leq \epsilon \ \text{and} \ ||\mathbf{q}^t||_2 \leq \epsilon \ \textbf{do} \\ &| \mathbf{v}_r^{t+1} \leftarrow \arg\min_{\mathbf{v}_r} \mathcal{L}_\rho(\mathbf{v}_r, \mathbf{u}_r^t, \mathbf{d}^t) \ \text{via} \\ &| \mathbf{WMMSE\text{-}AO} \ \text{algorithm} \\ &| \mathbf{u}_r^{t+1} \leftarrow \arg\min_{\mathbf{u}_r} \mathcal{L}_\rho(\mathbf{v}_r^t, \mathbf{u}_r, \mathbf{d}^t) \ \text{via} \ \text{SDR} \\ &| \text{algorithm} \\ &| \mathbf{y}^{t+1} \leftarrow \mathbf{y}^t + \rho \mathbf{D}_{pr}(\mathbf{v}_r^{t+1} - \mathbf{u}_r^{t+1}) \\ &| \mathbf{r}^{t+1} \leftarrow \mathbf{D}_{pr}(\mathbf{v}_r^{t+1} - \mathbf{u}_r^{t+1}) \\ &| \mathbf{q}^{t+1} \leftarrow \mathbf{D}_{pr}(\mathbf{u}_r^{t+1} - \mathbf{u}_r^t) \\ &| t \leftarrow t+1 \\ \\ \textbf{end} \end{array}$$

The rates  $C_k$  and  $R_k(\gamma_k)$  are the common and private rates of user-k, respectively, and  $\mathbf{c} = [C_1, C_2, \dots C_K]^T$  is the vector of common rates. The parameter  $\lambda$  in the objective function is the regularization parameter that performs weighting between the communication sum-rate and radar beampattern error.  $P_{\text{total}}$  denotes the total transmit power budget to be shared between the transmit precoders and the DACs at each antenna. From the constraint (12d) and the expressions (4) and (6), the power allocated to the precoders is obtained as

$$\operatorname{tr}(\mathbf{P}\mathbf{P}^H) = P_{\text{total}} - P(\delta) = P_{\text{total}} - 2^b P_{\text{DAC}}.$$

Next, we discuss the ADMM approach to solve problem formulation (12).

## B. ADMM-Based Solution

For a given number of bits b, or equivalently  $\delta$ , the optimization problem in (12) can be solved by the ADMM method [24]. Such a solution has been also discussed in the context of RSMA for JRC in [21] without considering the effects of

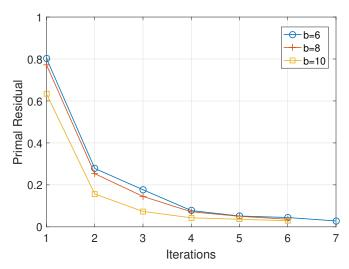
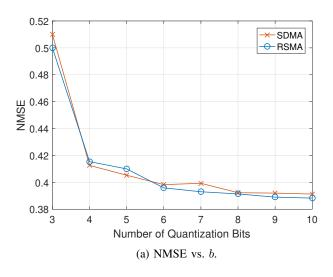


Fig. 2: Convergence behaviour of the algorithm



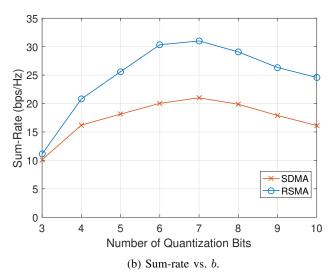


Fig. 3: Sum-rate and NMSE performances of RSMA and SDMA.

low resolution DACs in the system. First, we reformulate the problem (12) into an equivalent form

$$\min_{\mathbf{v}, \mathbf{u}} f_c(\mathbf{v}) + g_c(\mathbf{v}) + f_r(\mathbf{u}) + g_r(\mathbf{u})$$
 (13a)

s.t. 
$$\mathbf{D}_p(\mathbf{v} - \mathbf{u}) = \mathbf{0},$$
 (13b)

where  $\mathbf{v} = [\alpha, \mathbf{c}^T, \text{vec}(\mathbf{P})^T]^T$ ,  $\alpha \in \mathbb{R}_{++}$ ,  $\mathbf{c} \in \mathbb{R}_+^K$  and  $\mathbf{D}_p = [\mathbf{0}^{(K+1)N_t \times (K+1)}, \ \mathbf{I}_{(K+1)N_t}]$ . The vector  $\mathbf{u}$  is introduced to split the problem according to the ADMM procedure. The function  $f_c(\mathbf{v})$  is the objective function for sum-rate maximization expressed as a minimization problem and in terms of v as

$$f_c(\mathbf{v}) = -\sum_{k \in \mathcal{K}} (\mathbf{e}_{k+1} \mathbf{v} + R_k(\mathbf{D}_p \mathbf{v}, \delta, \sigma_e)), \qquad (14)$$

where  $e_k$  is the k-th standard basis vector of length  $N_t(K+1) + K + 1$ . Similarly,  $f_r(\mathbf{u})$  is the objective function for radar beampattern error minimization expressed as

$$f_r(\mathbf{u}) = \lambda \sum_{m=1}^{M} |\alpha P_d(\theta_m) - \delta^2 \mathbf{a}^H(\theta_m) (\mathbf{D}_c \mathbf{u} \mathbf{u}^H \mathbf{D}_c^H) + \sum_{k \in \mathcal{K}} \mathbf{D}_k \mathbf{u} \mathbf{u}^H \mathbf{D}_k^H) \mathbf{a}(\theta_m) - \sigma_e^2 N_t|^2,$$

where

$$\begin{split} \mathbf{D}_c &= [\mathbf{0}^{N_t \times (K+1)}, \ \mathbf{I}_{N_t}, \ \mathbf{0}^{N_t \times (KN_t)}], \\ \mathbf{D}_k &= [\mathbf{0}^{N_t \times (K+1+kN_t)}, \ \mathbf{I}_{N_t}, \ \mathbf{0}^{N_t \times ((K-k)N_t)}]. \end{split}$$

The functions  $q_c(\mathbf{v})$  and  $q_r(\mathbf{u})$  are the feasible sets for the set of vectors v satisfying the constraint (12b) and set of vectors u satisfying the constraint (12d), respectively.

We express the augmented Lagrangian function for the optimization problem (13) as

$$\mathcal{L}_{\rho}(\mathbf{v}_r, \mathbf{u}_r, \mathbf{d}) = f_c(\mathbf{v}_r) + g_c(\mathbf{v}_r) + f_r(\mathbf{u}_r) + g_r(\mathbf{u}_r) + \mathbf{y}^T(\mathbf{D}_{pr}(\mathbf{v}_r - \mathbf{u}_r)) + (\rho/2)||\mathbf{D}_{pr}(\mathbf{v}_r - \mathbf{u}_r)||_2^2.$$

The vectors  $\mathbf{u}_r$  and  $\mathbf{v}_r$  are real valued vectors consisting of the real and imaginary parts of the corresponding complex-valued vectors to match with the definition of ADMM [24], which are defined as  $\mathbf{v}_r = [\Re(\mathbf{v}^T), \Im(\mathbf{v}^T)]^T$ ,  $\mathbf{u}_r = [\mathfrak{R}(\mathbf{u}^T), \mathfrak{I}(\mathbf{u}^T)]^T$  and  $\mathbf{D}_{pr} = \mathrm{Diag}(\mathbf{D}_p, \mathbf{D}_p)$ . The updates of the iterative ADMM procedure steps are written as

$$\mathbf{v}_r^{t+1} = \arg\min_{\mathbf{r}} \mathcal{L}_{\rho}(\mathbf{v}_r, \mathbf{u}_r^t, \mathbf{d}^t)$$
 (15)

$$\mathbf{v}_r^{t+1} = \underset{\mathbf{v}_r}{\operatorname{arg\,min}} \mathcal{L}_{\rho}(\mathbf{v}_r, \mathbf{u}_r^t, \mathbf{d}^t)$$

$$\mathbf{u}_r^{t+1} = \underset{\mathbf{u}_r}{\operatorname{arg\,min}} \mathcal{L}_{\rho}(\mathbf{v}_r^t, \mathbf{u}_r, \mathbf{d}^t)$$
(15)

$$\mathbf{y}^{t+1} = \mathbf{y}^t + \rho \mathbf{D}_{pr} (\mathbf{v}_r^{t+1} - \mathbf{u}_r^{t+1})$$
 (17)

The ADMM-based algorithm to solve the problem formulation (13) is given in Algorithm 1. The algorithm benefits from the Weighted Minimum Mean Square Error - Alternating Optimization (WMMSE-AO) based algorithm in [12] to solve the sum-rate maximization problem and Semi-Definite Relaxation (SDR) method to solve the radar beampattern error minimization problem [25]. In the next section, we evaluate the performance the described algorithm by simulation results.

#### IV. SIMULATION RESULTS

In this section, we present simulation results to evaluate the performance of RSMA in a JRC system under DAC quantization, and compare it with SDMA. We note that the optimal precoders for SDMA are obtained by turning off the common stream in the optimization problem. We set the system and antenna settings as K = 2,  $N_t = 4$ , d = 0.5. The total transmit budget is  $P_{total} = 1$ W, the DAC power consumption coefficient is  $P_{\rm DAC}=100\mu{\rm W}$  and the noise power at the receiver is  $N_0 = 10 \mu W$ . We generate single realizations of Rayleigh fading channels independently for each user and perform the simulations over these specific realizations.

The convergence behaviour of the Algorithm 1 is demonstrated in Figure 2 in terms of the primary residual  $||\mathbf{r}^t||_2$ 

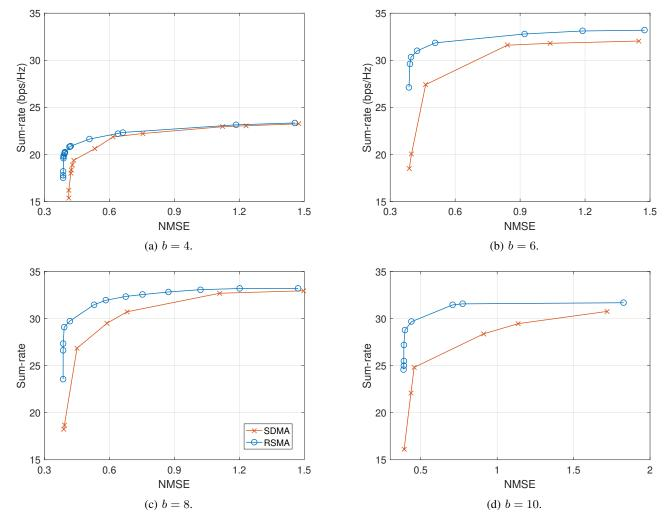


Fig. 4: NMSE vs. sum-rate for varying b.

for  $\lambda=1$  and varying b. As observed from the figure, the algorithm converges for the investigated b values, with different number of iterations for each b.

We investigate the Normalized Mean Square Error (NMSE) of the radar beampattern to evaluate the radar performance, which is defined as

$$NMSE = \frac{\sum_{m=1}^{M} |\alpha P_d(\theta_m) - \delta^2 \mathbf{a}^H(\theta_m) \mathbf{P} \mathbf{P}^H \mathbf{a}(\theta_m) - \sigma_e^2 N_t|^2}{\sum_{m=1}^{M} |\alpha P_d(\theta_m)|^2}$$

Figures 3a and 3b present the sum-rate and NMSE performances of RSMA and SDMA for  $\lambda=10$ . As observed from Figure 3a, the NMSE of the radar waveform retains a monotonic decreasing behaviour with increasing b. On the other hand, the sum rate performances in Figure 3b do not follow a monotonic behaviour. Such phenomenon is explained as follows. The sum-rate depends on the SINR of the streams, as given in (9) and (10), and the power allocated to the precoders as in the constraint (12d). As discussed in Section III-A, the power allocated to the precoders decreases with increasing b. The improvement in the quality of the precoders with increasing b improves the sum-rate performances of

both RSMA and SDMA. The improvement in the quality of the precoders become limited after a certain number of quantization bits, leading to a saturation in the sum-rate with increasing b. In turn, the affect of the decreasing transmit power is observed and the sum-rate performances of both RSMA and SDMA decrease with increasing b.

As observed from Figures 3a and 3b, RSMA achieves significantly higher sum-rate than SDMA for similar NMSE values. The improved performance of RSMA is a result of its ability to manage the interference resulting from the radar beampattern under the strict per antenna power constraint (12d). The SINR expressions (9) and (10) show that the quantization error affects the sum-rate performance only by altering the operating SINR of the system and does not yield an additional source of manageable interference, since the additive random quantization noise  $\epsilon$  is independent of the transmitted signal. The performance gain of RSMA varies with b as the SINR is dependent on the number of quantization bits.

Finally, we investigate the sum-rate performance with respect to NMSE for varying number of quantization bits in Figures 4a-4d. As observed from the figures, RSMA achieves

significantly higher sum-rate compared to SDMA in the considered NMSE regions. The performance gain varies with the number of quantization bits, as also observed in Figure 3b.

#### V. CONCLUSION

In this work, we studied RSMA for JRC systems under DAC quantization errors. We designed optimal precoders which maximize the sum-rate and minimize the radar beampattern error jointly for given number of quantization bits and total transmit power budget. We analyzed the trade-off induced by increasing the number of quantization bits to improve the quality of the precoders, which in turn increases the power consumption of DACs in the system and decreases the transmit power due to the considered total transmit power budget. We demonstrate by simulations that the maximum sum-rate is achieved by a number of quantization bits that is less than the maximum number allowed by the transmit power budget. We further show that RSMA achieves a significant performance gain in terms of sum-rate with respect to SDMA for similar achieved radar beampattern NMSE. We conclude that RSMA outperforms SDMA in JRC systems with low-resolution DACs and a total transmit budget.

#### ACKNOWLEDGMENT

This work was supported by the Engineering and Physical Sciences Research Council of the UK (EPSRC) Grant numbers EP/S026622/1 and EP/S026657/1, and the UK MOD University Defence Research Collaboration (UDRC) in Signal Processing.

# REFERENCES

- [1] B. Paul et al., "Survey of RF communications and sensing convergence research," *IEEE Access*, vol. 5, pp. 252-270, Dec. 2017.
- [2] F. Liu et al., "Joint radar and communication designs: Applications, state-of-the-art, and the road Ahead," *IEEE Trans. Commun.*, vol. 68, no. 6, pp. 3834-3862, June 2020.
- [3] A. Hassanien et al., "Dual-function radar communication systems: A solution to the spectrum congestion problem," *IEEE Sig. Process. Mag.*, vol. 36, no. 5, pp. 115-126, Sept. 2019.
- [4] B. Tang and J. Liang, "Efficient algorithms for synthesizing probing waveforms with desired spectral shapes," *IEEE Trans. Aero. Elec. Sys.*, vol. 55, no. 3, pp. 1174-1189, June 2019.
- [5] L. Zheng et al., "Joint design of overlaid communication systems and pulsed radars," *IEEE Trans. Sig. Process.*, vol. 66, no. 1, pp. 139-154, Jan. 2018.
- [6] J. Li and P. Stoica, "MIMO radar with colocated antennas," *IEEE Sig. Process. Mag.*, vol. 24, no. 5, pp. 106-114, Sept. 2007.
- [7] F. Liu et al., "Robust MIMO beamforming for cellular and radar coexistence," *IEEE Wireless Commun. Lett.*, vol. 6, no. 3, pp. 374–377, Jun. 2017.
- [8] Y. Cui et al., "Interference alignment based spectrum sharing for MIMO radar and communication systems," *IEEE Int. Workshop Sig. Process.* Adv. Wireless Commun. (SPAWC), pp. 1-5, Jun. 2018.
- [9] F. Liu et al., "MIMO radar and cellular coexistence: A power-efficient approach enabled by interference exploitation," *IEEE Trans. Sig. Pro*cess., vol. 66, no. 14, pp. 3681-3695, July 2018.
- [10] B. Clerckx et al., "Rate splitting for MIMO wireless networks: a promising PHY-layer strategy for LTE evolution," *IEEE Commun. Mag.*, vol. 54, no. 5, pp. 98-105, May 2016.
- [11] Y. Mao et al., "Rate-splitting multiple access for downlink communication systems: bridging, generalizing, and outperforming SDMA and NOMA," EURASIP Jour. Wireless Commun. Netw., vol. 2018, no. 1, p. 133, May 2018.

- [12] H. Joudeh and B. Clerckx, "Sum-rate maximization for linearly precoded downlink multiuser MISO systems with partial CSIT: a rate-splitting approach," *IEEE Trans. Commun.*, vol. 64, no. 11, pp. 4847-4861, Nov. 2016
- [13] B. Clerckx et al., "Rate-splitting unifying SDMA, OMA, NOMA, and multicasting in MISO broadcast channel: a simple two-user rate analysis," *IEEE Wireless Commun. Lett.*, vol. 9, no. 3, pp. 349-353, Mar. 2020.
- [14] A. Kaushik et al., "Joint bit allocation and hybrid beamforming optimization for energy efficient millimeter wave MIMO systems," *IEEE Trans. Green Commun. Netw.*, Early Access, Sept. 2020.
- [15] A. Kaushik et al., "Dynamic RF chain selection for energy efficient and low complexity hybrid beamforming in millimeter wave MIMO systems," *IEEE Trans. Green Commun. Netw.*, vol. 3, no. 4, pp. 886-900, Dec. 2019.
- [16] E. Vlachos et al., "Radio-frequency chain selection for energy and spectral efficiency maximization in hybrid beamforming under hardware imperfections," *Proc. Royal Soc. A*, vol. 476, no. 2244, pp. 1-20, Dec. 2020.
- [17] A. Kaushik et al., "Hardware efficient joint radar-communications with hybrid precoding and RF chain optimization," *IEEE Int. Conf. Commun.* (ICC), pp. 1-6, June 2021.
- [18] A. Kaushik et al., "Energy efficient ADC bit allocation and hybrid combining for millimeter wave MIMO systems," *IEEE Global Commun. Conf.*, HI, USA, pp. 1-6, Dec. 2019.
- [19] P. Kumari et al., "Low resolution sampling for joint millimeterwave MIMO communication-radar," *IEEE Stat. Sig. Process. Workshop*, Freiburg, Germany, pp. 193-197, June 2018.
- [20] P. Kumari et al., "A low-resolution ADC proof-of-concept development for a fully-digital millimeter-wave joint communication-radar," *IEEE Int. Conf. Acous. Speech Sig. Process.*, Barcelona, Spain, pp. 8619-8623, May 2020.
- [21] C. Xu et al., "Rate-splitting multiple access for multi-antenna joint communication and radar transmissions," *IEEE Int. Conf. Commun.* (ICC) Workshops, Dublin, Ireland, pp. 1-6, June 2020.
- [22] A. Kaushik et al., "Energy efficiency maximization of millimeter wave hybrid MIMO systems with low resolution DACs," *IEEE Int. Conf. Commun. (ICC)*, Shanghai, China, pp. 1-6, May 2019.
- [23] P. Stoica, J. Li and Y. Xie, "On probing signal design for MIMO radar," IEEE Trans. Signal Proc., vol. 55, no. 8, pp. 4151–4161, Aug. 2007.
- [24] S. Boyd, N. Parikh, E. Chu, B. Peleato, and J. Eckstein, "Distributed optimization and statistical learning via the alternating direction method of multipliers," *Found. Trends Machine Learning*, vol. 3, no. 1, pp. 1-122, 2011.
- [25] W.-K. Ma, "Semidefinite relaxation of quadratic optimization problems," IEEE Signal Proc. Mag., vol. 1053, no. 5888/10, 2010.