REVIEW ARTICLE



Use of Primary Care Data in Research and Pharmacovigilance: Eight Scenarios Where Prescription Data are Absent

Grace N. Okoli¹ · Puja Myles² · Tarita Murray-Thomas² · Hilary Shepherd² · Ian C. K. Wong³ · Duncan Edwards⁴

Accepted: 28 June 2021 © The Author(s) 2021

Abstract

The use of primary care databases has been integral in pharmacoepidemiological studies and pharmacovigilance. Primary care databases derive from electronic health records and offer a comprehensive description of aggregate patient data, from demography to medication history, and good sample sizes. Studies using these databases improve our understanding of prescribing characteristics and associated risk factors to facilitate better patient care, but there are limitations. We describe eight key scenarios where study data outcomes can be affected by absent prescriptions in UK primary care databases: (1) out-of-hours, urgent care and acute care prescriptions; (2) specialist-only prescriptions; (3) alternative community prescribing, such as pharmacy, family planning clinic or sexual health clinic medication prescriptions; (4) newly licensed medication prescriptions; (5) medications that do not require prescriptions; (6) hospital inpatient and outpatient prescriptions; (7) handwritten prescriptions; and (8) private pharmacy and private doctor prescriptions. The significance of each scenario is dependent on the type of medication under investigation, nature of the study and expected outcome measures. We recommend that all researchers using primary care databases be aware of the potential for missing prescribing data and be sensitive to how this can vary substantially between items, drug classes, patient groups and over time. Close liaison with practising primary care clinicians in the UK is often essential to ensure awareness of nuances in clinical practice.

1 Introduction

Routinely collated primary care data from electronic health records (EHRs) are the most frequently used data source for research into medical prescribing practices and pharmacovigilance and pharmacoepidemiological studies [1]. The

Grace N. Okoli g.okoli@qmul.ac.uk

- ¹ Centre for Primary Care and Mental Health, Institute of Population Health Sciences, Barts and The London School of Medicine and Dentistry, Queen Mary University of London, Yvonne Carter Building, 58 Turner Street, London E1 2AB, UK
- ² Clinical Practice Research Datalink, Medicines and Healthcare Products Regulatory Agency, London, UK
- ³ Research Department of Practice and Policy, Centre for Medicines Optimisation Research and Education (CMORE), School of Pharmacy, University College London, London, UK
- ⁴ Department of Public Health and Primary Care, Strangeways Research Laboratory, University of Cambridge, London, UK

Key Points

Databases derived from digital patient records can provide valuable information about patient care.

Since primary care accounts for a majority of patient contacts in the healthcare setting, prescribing data from this setting can improve patient care in a number of ways, such as monitoring prescribing practice to improve drug safety.

Best use of primary care prescribing data requires an appreciation of clinical practice, standards and culture within primary care.

use of EHRs in the United Kingdom (UK) was initiated in primary care, with 96% of all general practices using them by 1996 [2]. Currently, all UK-wide general practice consultations are recorded within EHRs [3]. Hence, we have a vast repository of health data that spans decades and has enormous value for patient safety, quality improvement and cost-effectiveness research [4]. Primary care databases such as those managed by the Secure Anonymised Information Linkage (SAIL) Databank [5], The Health Improvement Network (THIN) [6] and the Clinical Practice Research Datalink (CPRD) are a rich source of patient data. For example, CPRD is a UK-wide network of over 2000 general practices and includes over 60 million patients, of which 16 million were actively registered as of May 2021. It provides longitudinal data, with 20 years of follow-up for 25% of patients [7]. In June 2020, there were over 2700 publications investigating drug safety, use of medicines, effectiveness of health policy, healthcare delivery and disease risk factors using CPRD [8]. The wealth of prescribing information from such routinely collated primary care datasets is undeniable, but there are several scenarios to consider where the data can be susceptible to misinterpretation due to absent prescriptions. This review will describe eight key scenarios resulting in absent prescription data that can significantly affect outcomes and interpretation of research findings. The relevance of each scenario will vary based on the type of research and drug(s) under investigation.

2 Common Scenarios Where Prescription Data are Absent

2.1 Scenario I: Out-of-Hours, Urgent Care and Acute Care Prescriptions

Out-of-hours primary care services are a fundamental part of primary care provision in the UK. These providers manage cases that would have been seen by their general practice had they presented in normal hours, which is usually between 0800 hours and 1830 hours on weekdays, excluding bank holidays [9]. Demand for out-of-hours and urgent care services has risen consistently over the last 5 years, possibly due to increased patient numbers, organisational restructuring and funding issues within the National Health Service (NHS) [10]. Out-of-hours and urgent care prescriptions are rarely included in primary care databases as these settings may not have authorization to update patients' primary care EHR. Potential absence of prescriptions due to out-of-hours prescribing is particularly relevant in studies investigating the management of acute infections and medication adherence for chronic disease. A study found that 23.7% of all out-of-hours encounters resulted in antibiotic prescriptions [11]. Another study found that, up to 30% of all calls to out-of-hours weekend services over a single day were documented as urgent requests for repeat medication for chronic disease management [8]. Since out-of-hours prescribing is not routinely recorded in the primary care EHR prescribing data, the clinical concern here is disruption of medication monitoring for prescribing safety due to interruptions in the

2.2 Scenario II: Specialist-only Prescriptions

general practice prescribing audit cycle.

Primary care provides the majority of long-term repeat prescriptions for chronic conditions [12, 13], but there are some medications, particularly medications that require close safety monitoring, that are prescribed by specialist clinicians. These prescriptions will not appear in primary care databases. Over time, prescribing of these medications may be transferred to primary care under a "shared-care" agreement, whereby the general practice may provide prescriptions while sharing the care of the patient with the specialist team. In this scenario, a proportion of prescriptions will not appear in primary care databases, as a specialist may have prescribed the initial prescriptions. These agreements vary geographically based on locally agreed policy [14]. Moreover, general practitioners are not obliged to agree to shared-care prescribing, in which case, the specialist team would continue providing medication prescriptions. This scenario can affect primary care prescribing data and pharmacovigilance.

Examples of medications that are commonly prescribed under shared-care agreements include (1) disease-modifying anti-rheumatic drugs (DMARDs), (2) atypical antipsychotic medications and (3) cancer treatments.

Some DMARDS used to treat autoimmune conditions such as inflammatory bowel disease, rheumatic disease and psoriasis require regular monitoring. Examples include DMARDs such as azathioprine and methotrexate, which can be prescribed in general practice under shared-care arrangements after specialist initiation [12, 13].

Atypical antipsychotic medications such as clozapine used to treat resistant schizophrenia are often initiated by a specialist psychiatrist in a secondary care setting. Close monitoring is required because there is a risk of serious side effects such as arrhythmias and agranulocytosis [15]. As with DMARDs, once stable, clozapine can be prescribed and monitored by general practitioners within local sharedcare prescribing agreements [16].

Cancer treatments such as long-term chemoprophylaxis after initial treatment in specialist centres can be prescribed in general practice. Examples include tamoxifen when prescribed after breast cancer [17] and gonadotrophin-releasing hormone prescribed as part of prostate cancer treatment.

Further examples of medications that may be prescribed within a shared-care agreement between specialist and primary care are tuberculosis and human immunodeficiency virus medications, in vitro fertilisation treatment and injectable medications such as prescribing for insulin pumps, desferrioxamine and total parenteral nutrition. This is not an exhaustive list of medications prescribed under sharedcare agreements, but it does highlight the importance of considering these cases and their absence from primary care databases. Electronic records for secondary or tertiary care dispensing data are available for individual, patient-level cases in most hospitals, but unlike primary care data, they are not yet widely accessible for research purposes to establish evidenced-based understanding of prescribing practices in these settings [18].

2.3 Scenario III: Alternative Community Prescribing Such as Pharmacy, Family Planning Clinic or Sexual Health Clinic Medication Prescriptions

Health service users in the UK can access family planning clinic (FPC) and sexual health clinic (SHC) services directly without referrals, and any medications prescribed in these settings are not routinely represented in primary care databases. An example is long-acting reversible contraception (LARC) prescribing; this contraception can be prescribed in both primary care and FPC/SHC, and the latter is not represented in primary care records. The number of prescriptions issued in primary care versus FPC/SHC is variable. It can be influenced by external factors such as governmentbacked incentives awarded to general practices, such as the Quality Outcomes Framework (QOF), where financial incentives are awarded to encourage quality care. Financial incentives for LARC prescribing in general practice led to more than 100,000 additional primary care prescriptions in 600 practices, 3 years after these QOF incentives were introduced [19, 20]. Studies that utilise primary care databases to investigate medications that can be prescribed in alternative community settings must consider the prescribing trends in general practice and how these can be influenced by external factors such as incentive payments and health campaigns.

In this scenario, we can also consider prescribing by community pharmacies. Since 2015/2016, in addition to influenza vaccination in primary care settings, the NHS has funded the provision of influenza vaccinations to atrisk groups by community pharmacies [21, 22]. During the 2015/2016 flu season, September to March, community pharmacies prescribed 486,897 influenza vaccines compared with 10,447,651 prescribed in general practice. Those numbers increase to 1,524,753 prescribed by community pharmacies and a slight decrease to 10,326,783 prescribed in general practice during the 2019/2020 flu season, based on data from PharmaOutcomes®, Sonar informatics and NHS Business Services Authority (NHSBSA) data published by the Pharmaceutical Services Negotiating Committee (PSNC) and OpenPrescribing.net, EBM DataLab, University of Oxford, 2020 [23, 24]. Details of vaccinations provided outside general practice in the past have not routinely been included in primary care databases. This may have represented a subset of absent prescriptions in the past, but as of December 2020, there have been significant changes in the recording and management of immunisation vaccination data, due to the current coronavirus disease 2019 (COVID-19) pandemic. Roll out of the COVID-19 vaccination programme has facilitated changes in the recording and management of immunisation vaccination data in England. The centralised service for the management of seasonal influenza vaccination programmes has been upgraded to include the National Immunisation Vaccination System (NIVS), a webbased app that is accessible at the point of delivery for realtime recordings. As a result, COVID-19 vaccinations are recorded in the NIVS app or Outcomes4Health (known as Pinnacle) web-based system in all community sites, including pharmacies and pop-up vaccination sites. An equivalent app is also available for secondary care settings, the National Immunisation Management System (NIMS). Therefore, all vaccinations can be recorded at the point of delivery; these data are then sent directly to the general practice EHR or the Data Processing Service (DPS) and subsequently recorded in primary care databases. This upgraded process is still subject to some degree of missingness, but it is expected to improve the accessibility, versatility and connectivity of primary care databases, this process will capture vaccination data more effectively than the previous IT systems [25]. System changes of this type can influence whether community prescribing outside of general practice is recorded in primary care prescribing datasets.

2.4 Scenario IV: Newly Licensed Medication Prescriptions

New medications may be prescribed by specialist clinicians initially, before being prescribed in primary care. During this initial period, a proportion of prescriptions will be absent from primary care EHR. Novel oral anticoagulants (NOACs), medications used to prevent stroke and thrombosis, provide an example of this scenario. On first introduction to clinical practice in 2008, NOAC prescribing took place in secondary care as post-operative prophylaxis [26]. Data show a delay in NOAC prescribing within primary care until 2012, when National Institute for Health and Care Excellence (NICE) guidelines highlighted the benefits of NOAC use in the management of non-valvular atrial fibrillation (AF) [26]. In addition, the ARISTOTLE study demonstrated that the NOAC apixaban was superior to warfarin at preventing strokes in patients with AF [27]. NHS Digital data demonstrate that in 2011/2012, 1.10% of all apixaban prescribing by the NHS in England was in primary care. By 2013/2014, 65% of apixaban prescribing occurred in primary care, and further increased to 92% by 2017/2018 (Fig. 1) [3].

This trend in NOAC prescribing in primary care has been described in various studies [28, 29] and has implications for pharmacovigilance and pharmacoepidemiology studies using these data. Research studies assessing newly licensed medication prescribing using primary care databases should consider associated prescribing guidance and implementation of guidance by primary care clinicians. NHS Digital prescribing data are derived from the NHSBSA through the electronic Prescribing Analysis and Cost Tool 2 (ePACT2), which covers all NHS general practice prescribing and dispensing in the UK. There is no central NHS collection of information on all prescribing in NHS hospitals in England, but NHS Digital does have limited access to some hospital prescribing data through organisations such as IOVIA. Hence, NHS Digital prescribing data for primary and secondary care are not available for all medications [30, 31].

2.5 Scenario V: Medications that Do Not Require Prescriptions

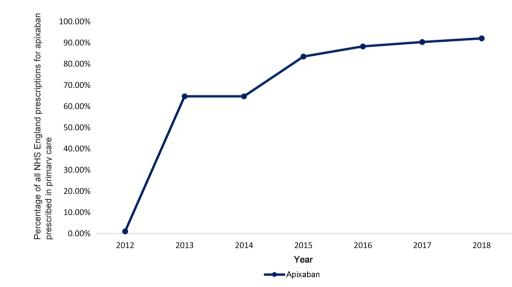
Medications that are deemed safe, efficacious and less amenable to misuse can sometimes be available to purchase over the counter (OTC) without a prescription. These will not appear in primary care databases, and the proportion of any particular medication or item that is prescribed versus purchased OTC can change over time. In 2018, the cost of medicines prescribed and dispensed in primary care in England reached £9.2 billion [32]. Subsequently, NHS England and NHS Clinical Commissioners (NHSCC) devised changes in primary care prescribing practices to support a more costeffective approach [33]. From April 2019, in accordance with national recommendations from NHS England and NHSCC, to reduce prescribing for self-limiting conditions and encourage people to manage their conditions with selfcare when appropriate, general practices were strongly advised to stop routinely prescribing medications that are available OTC, such as ibuprofen for minor conditions presenting with pain or fever [34]. Therefore, any study using primary care databases involving such medications would underestimate their use and potentially be limited by misclassification bias.

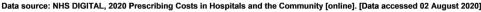
Prescribing studies that do not include any OTC use of non-steroidal anti-inflammatory drugs (NSAIDs) may underestimate the risk of adverse events associated with these drugs [35–37]. For example, data from the nationwide Danish Cardiac Arrest Registry showed that in 11.66% of 28,947 identified cases of out-of-hospital cardiac arrest (OHCA), patients had taken either ibuprofen or an alternative NSAID within 30 days prior to their OHCA. However, since ibuprofen is also available without prescription OTC in Denmark, this figure is likely an underestimation of the associated risk [36].

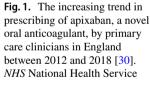
Every month, NHS Digital provides anonymised prescribing data from NHS England, which are summarised on the open prescribing website https://openprescribing.net/. Figure 2, this website shows a decrease in primary care prescriptions for ibuprofen in England over the last 5 years, an overall decline of 52.85 % [24]. This may be indicative of increased OTC use of ibuprofen rather than an actual decline in use.

2.6 Scenario VI: Hospital Inpatient and Outpatient Prescriptions

During hospital admissions and outpatient clinic attendance, patients will have their prescriptions provided by their hospital team. These include prescriptions issued in the









emergency department. One implication is that acute hospital prescriptions such as intravenous antibiotic prescriptions for severe infections are missing from primary care databases. Another implication is that the first record of important long-term medications, such as secondary prevention medications associated with cardiac events or stroke, e.g. clopidogrel prescribed to treat acute presentation of stroke, will not appear in primary care databases until up to 90 days after the acute event [38].

2.7 Scenario VII: Handwritten Prescriptions

Electronic prescribing systems (EPS) are first-line primary care prescribing tools that are integrated with EHRs used in England. Handwritten prescriptions are not integrated and are used only in exceptional circumstances. There are two notable reasons for preferential use of EPS: (1) patient safety and medicines monitoring, as there is a clear audit trail for root cause analysis [39], and (2) security of the prescribing process to ensure that prescription details outlined by the prescriber cannot be modified or accessed by any unauthorized individuals. All general practices should have a standard operating procedure for the use and storage of handwritten prescriptions [40]. Electronic prescriptions sent via EPS represent 85% of all dispensed prescriptions in primary care [41]. Instances where general practices may issue handwritten prescriptions include home visits to housebound patients or EPS failure. Although prescribers are advised to update the details of any handwritten prescriptions in EPS retrospectively, this may not always occur. In scenarios where handwritten prescriptions have not been updated in EPS, the data will not be available in primary care databases.

2.8 Scenario VIII: Private Pharmacy and Private Doctor Prescriptions

Private prescriptions are not a component of routinely collated data, but there are an increasing number of medical prescriptions issued in these settings. Since 2010, a growing number of internet-based services supported by private doctors have been providing patient care, from acute care (e.g. antibiotics) to lifestyle (e.g. recreational use of a phosphodiesterase type 5 inhibitor such as sildenafil) medications. Patients who can afford to pay and require a service that is not available on the NHS or want to avoid NHS waiting times may use this service.

In the UK, the NHS provides a routine immunisation schedule for endemic infections, but travel vaccines are not provided on the NHS. As a result, travel vaccines given privately may not always be recorded in EHRs. It is important to consider private prescriptions in any studies where they can affect research study outcomes and conclusions.

3 Implications for Pharmacoepidemiological Research, Benefits and Challenges

Primary care databases provide an invaluable resource for pharmacoepidemiological studies to inform clinical guidelines, pharmacovigilance, public health policy and improve the quality of patient care [1, 42]. However, this review describes eight key scenarios, summarised in Table 1, where absent prescriptions and missing data from primary care databases can cause errors in interpretation of study outcomes. In descriptive studies that aim to investigate incidence, prevalence and trends in prescribing or drug utilisation using primary care prescribing data, there will be a clear underestimate in the described scenarios. Thus researchers should make it clear in their publications that their estimates are only applicable to prescribing patterns in general practice, and should demonstrate awareness of the limitations of the data and their implications.

There is no broad overarching solution for addressing this missingness of data, and while the described scenarios are not an exhaustive list, they cover the more common scenarios that may result in misinterpretation of findings.

Define the prescribing scenario for item of interest to address absent prescriptions (eight key scenarios)	Examples of items
(i) Out-of-hours, urgent care and acute care prescriptions	Antibiotics, acute painkillers, emergency contraception
(ii) Specialist-only prescriptions	DMARDs, cancer treatments, clozapine
(iii) Alternative community prescribing, such as pharmacy, family planning clinic or sexual health clinic medication prescriptions	Long-acting reversible contraception, emergency contraception, influenza vaccination prescriptions (2015/2016–2020)
(iv) Newly licensed medications prescriptions	Novel oral anticoagulants in the early 2010s
(v) Medications that do not require prescriptions	Ibuprofen, paracetamol, laxatives, topical antifungals, emollients
(vi) Hospital inpatient and outpatient prescriptions	Anticoagulants, antibiotics, clopidogrel
(vii) Handwritten prescriptions	Antibiotics, acute painkillers
(viii) Private pharmacy and private doctor prescriptions	Antibiotics, hair loss treatments, erectile dysfunction treatments

Table 1 Summary of the scenarios where primary care prescribing data are subject to absent prescriptions

DMARD disease-modifying anti-rheumatic drug

The statistical method used to ascertain missingness will depend on the drug or item, objectives, study design and expected outcome. Multiple imputation of missing data is not an option in these scenarios where the prescription data missingness can be classified as 'missing not at random' because we have already explained that there are systematic differences between the missing and observed values. On the other hand, missing data on the prescription categories we have highlighted in these scenarios will mostly lead to nondifferential misclassification of prescription status and could lead to a shifting of the relative risk/odds towards null, i.e. the observed estimate of an association between an exposure and outcome may be an underestimate in hypothesis-testing studies investigating the association between prescriptions and outcomes. As long as researchers take this into account in their interpretation, that should be sufficient, but possible solutions for addressing missingness include:

1. Linkage to prescribing data from other healthcare settings where possible. Currently, prescribing data from hospitals, out-of-hours services and specialist units are not available at a national level. However, data from the NHSBSA collated in NHS Digital can provide data on the level of prescribing in primary and secondary care for only some items, these data are publicly available [30, 31]. There is also the Hospital Treatment Insights (HTI) dataset, which links Hospital Episode Statistics to pharmacy records for 28.10% of hospital trusts in England [43]. This is a partial dataset mostly used to understand patient outcomes after treatment, but it could be used to estimate prescribing trends when linked to primary care datasets. In some instances, it may be beneficial to review open-access prescribing datasets for primary care prescribing trends [23, 24]. To date, there is no database available for aggregate primary and secondary care prescribing for all prescribed items in England.

2. Supplementing prescribing data from the primary care data using study-specific general practitioner and patient questionnaires could provide patient-level data on item prescribing in all settings, although this may have issues regarding anonymity and would require the appropriate ethical considerations and general data protection regulations.

An understanding of the strengths and limitations of primary care prescribing data is required for all studies and investigations using this data for research purposes.

4 Conclusion

The NHS is a UK-wide universal healthcare system, and > 95% of UK residents are registered with a general practice [44]. EHRs from general practice used to generate primary care databases are likely to remain an important research resource, driving quality improvement at the patient and population level. Although the scenarios described in this review highlight limitations of using primary care databases for pharmacovigilance and pharmacoepidemiological studies involving some medications in the UK, they also provide insights to inform study design and interpretation of data to yield more reliable and useful conclusions.

Declarations

Funding GO is funded by the <u>National Institute for Health Research</u> (<u>NIHR</u>). PM, TMT and HS are employees of CPRD. CPRD is jointly sponsored by the UK government's Medicines and Healthcare products Regulatory Agency and the NIHR. As a not-for-profit UK government body, CPRD seeks to recoup the cost of delivering its research services to academic, industry and government researchers through research user licence fees. For the writing of this manuscript, the authors received no funding.

Conflict of interest GO, IW and DE are members of the Independent Scientific Advisory Committee of the Medicines and Healthcare Products Regulatory Agency database research group, which is a nonstatutory expert advisory body giving advice on research-related requests to access data from the CPRD. PM, TMT and HS are employed by CPRD.

Availability of data and material Data sharing is not applicable to this article as no datasets were generated or analysed during the current study.

Ethics approval Not applicable to this type of study.

Consent to participate Not applicable to this type of study.

Consent for publication Not applicable to this type of study.

Code availability Not applicable.

Authors' contributions GO contributed to conception, planning, identification of data sources, presentation of data and writing. PM contributed to conception, planning and writing. HS contributed to the presentation of data. TMT contributed to conception, planning and identification of data sources. IW contributed to conception. DE contributed to conception, planning and writing. All authors contributed to editing and approved the final version of the manuscript.

Open Access This article is licensed under a Creative Commons Attribution-NonCommercial 4.0 International License, which permits any non-commercial use, sharing, adaptation, distribution and reproduction in any medium or format, as long as you give appropriate credit to the original author(s) and the source, provide a link to the Creative Commons licence, and indicate if changes were made. The images or other third party material in this article are included in the article's Creative Commons licence, unless indicated otherwise in a credit line to the material. If material is not included in the article's Creative Commons licence and your intended use is not permitted by statutory regulation or exceeds the permitted use, you will need to obtain permission directly from the copyright holder. To view a copy of this licence, visit http://creativecommons.org/licenses/by-nc/4.0/.

References

- Ghosh RE, Crellin E, Beatty S, Donegan K, Myles P, Williams R. How Clinical Practice Research Datalink data are used to support pharmacovigilance. Ther Adv Drug Saf. 2019;10:2042098619854010.
- Benson T. Why general practitioners use computers and hospital doctors do not—part 1: incentives. BMJ. 2002;325(7372):1086–9.
- NHS Digital. GP Systems of Choice. National Health Service. https://digital.nhs.uk/services/gp-systems-of-choice#more-infor mation. Accessed 21 Jan 2020.
- Bradley SH, Lawrence NR, Carder P. Using primary care data for health research in England—an overview. Future Healthc J. 2018;5(3):207–12.
- 5. Secure Anonymised Information Linkage Databank. Overview of SAIL Databank. https://saildatabank.com/about-us/overview/. Accessed 1 June 2021.
- 6. The Health Improvement Network. What is THIN® data? https://www.the-health-improvement-network.com/en/. Accessed 1 June 2021.

- 7. The Clinical Practice Research Datalink CPRD. www.cprd.com. Accessed 10 Feb 2020.
- The Clinical Practice Research Datalink. CPRD UK data driving real-world evidence. https://www.cprd.com/bibliography. Accessed 10 May 2021.
- National-Audit-Office. Out-of-hours GP services in England. In.: Press Office, National Audit Office, England London, UK; 2014: 1–66.
- Foster H, Moffat KR, Burns N, Gannon M, Macdonald S, O'Donnell CA. What do we know about demand, use and outcomes in primary care out-of-hours services? A systematic scoping review of international literature. BMJ Open. 2020;10(1):e033481–17.
- Colliers A, Adriaenssens N, Anthierens S, Bartholomeeusen S, Philips H, Remmen R, Coenen S. Antibiotic prescribing quality in out-of-hours primary care and critical appraisal of disease-specific quality indicators. Antibiotics. 2019;8(2):79.
- 12. NHS Executive. Responsibility for prescribing between hospitals and GPs. EL. 2014;127(91):1–18.
- 13. NHS England. Responsibility for prescribing between primary and secondary/tertiary care. In.; 2018.
- 14. NHS England. The interface between primary and secondary care: Key messages for NHS clinicians and managers. NHS 2017. In.
- 15. Filia SL, Wheelhouse A, Lee SJ, Main M, de Castella A, Wilkins S, Kulkarni J. Transitioning patients taking clozapine from the public to private/GP shared-care setting: barriers and criteria. Aust N Z J Psychiatry. 2012;46(3):225–31.
- Winckel K, Siskind D. Clozapine in primary care. Aust Prescr. 2017;40(6):231–6.
- Smith SG, Foy R, McGowan JA, Kobayashi LC, de Censi A, DeCensi A, Brown K, Side L, Cuzick J. Prescribing tamoxifen in primary care for the prevention of breast cancer: a national online survey of GPs' attitudes. Br J Gen Pract J R Coll Gen Pract. 2017;67(659):e414–27.
- Goldacre B, MacKenna B. The NHS deserves better use of hospital medicines data. BMJ. 2020;370–374.
- Arrowsmith ME, Majeed A, Lee JT, Saxena S. Impact of pay for performance on prescribing of long-acting reversible contraception in primary care: an interrupted time series study. PLoS ONE. 2014;9(4):e92205.1–6.
- Morgan CR, Liu H. The relationship between area deprivation and prescription of long-acting reversible contraception in women of reproductive age in Lothian, Scotland, UK. J Fam Plan Reprod Health Care. 2017;43(4):281–8.
- Warner JG, Portlock J, Smith J, Rutter P. Increasing seasonal influenza vaccination uptake using community pharmacies: experience from the Isle of Wight, England. Int J Pharm Pract. 2013;21(6):362–7.
- Anderson C, Thornley T. Who uses pharmacy for flu vaccinations? Population profiling through a UK pharmacy chain. Int J Clin Pharm. 2016;38(2):218–22.
- Pharmaceutical Services Negotiating Committee. Flu Vaccination—Statistics. Pharmaceutical Services Negotiating Committee. https://psnc.org.uk/services-commissioning/advanced-services/ flu-vaccination-service/flu-vaccination-statistics/. Accessed 07 Aug 2020.
- OpenPrescribing.net, DataLab E, University of Oxford 2020. https://openprescribing.net/analyse/#org=CCG&numIds=10010 10J0AA&denom=nothing&selectedTab=chart. Accessed 19 Feb 2021.
- N H S Digital. COVID-19 vaccination record queries. https://digit al.nhs.uk/coronavirus/vaccinations/covid-19-vaccination-recordqueries. Accessed 17 May 2021.
- Loo SY, Dell'Aniello S, Huiart L, Renoux C. Trends in the prescription of novel oral anticoagulants in UK primary care. Br J Clin Pharmacol. 2017;83(9):2096–106.

- Granger CB, Alexander JH, McMurray JJ, Lopes RD, Hylek EM, Hanna M, Al-Khalidi HR, Ansell J, Atar D, Avezum A. Apixaban versus warfarin in patients with atrial fibrillation. N Engl J Med. 2011;365(11):981–92.
- 28. Medlinskiene K, Fay M, Petty D. Uptake of oral anticoagulants for stroke prevention in patients with atrial fibrillation in a single clinical commissioning group in England without restrictions to their use. Clin Drug Investig. 2019;39(4):401–5.
- Sabouret P, Bricard M, Hermann M-A, Cotté F-E, Deret-Bixio L, Rushton-Smith S. Discrepancy between guidelines for stroke prevention in atrial fibrillation and practice patterns in primary care. The nationwide French AFIGP survey. Arch Cardiovasc Dis. 2015;108(11):544–53.
- NHS Digital. Prescribing Costs in Hospitals and the Community. https://digital.nhs.uk/data-and-information/publications/statistical/prescribing-costs-in-hospitals-and-the-community. Accessed 02 Aug 2020.
- 31. NHS Digital. Practice level prescribing in England: a summary. 2020.
- 32. NHS England. Items which should not be routinely prescribed in primary care. https://www.england.nhs.uk/medicines-2/items-which-should-not-be-routinely-prescribed/. Accessed 17 June 2020.
- 33. NHS England and NHS Clinical Commissioning Group N. Conditions for which over the counter items should not routinely be prescribed in primary care: Guidance for CCGs. In.; 2018.
- 34. NHS England. Conditions for which over the counter items should not routinely be prescribed in primary care: guidance for CCGs. In.; 2019.
- 35. Bally M, Dendukuri N, Rich B, Nadeau L, Helin-Salmivaara A, Garbe E, Brophy JM. Risk of acute myocardial infarction with NSAIDs in real world use: Bayesian meta-analysis of individual patient data. BMJ. 2017;357–370.
- Schmidt M, Hallas J, Friis S. Potential of prescription registries to capture individual-level use of aspirin and other nonsteroidal antiinflammatory drugs in Denmark: trends in utilization 1999–2012. Clin Epidemiol. 2014;6:155–68.

- Sondergaard KB, Gislason G. NSAIDs and cardiac arrest: Nonsteroidal anti-inflammatory drug use is associated with increased risk of out-of-hospital cardiac arrest: a nationwide case-timecontrol study. Eur Heart J. 2017;38(23):1788–9.
- Yang Z, Edwards D, Massou E, Saunders C, Brayne C, Mant J. Statin use and high-dose statin use after ischemic stroke in the UK: a retrospective cohort study. Clin Epidemiol. 2019. https:// doi.org/10.2147/CLEPS;201983.
- 39. Avery AA, Barber N, Ghaleb M, Dean Franklin B, Armstrong S, Crowe S, Dhillon S, Freyer A, Howard R, Pezzolesi C. Investigating the prevalence and causes of prescribing errors in general practice: the PRACtICe study. 2012.
- 40. BMJ Group and the Royal Pharmaceutical Society. British National Formulary. https://www.medicinescomplete.com/#/ content/bnf/PHP97235?hspl=fp10ss2Ffp10mdass#content2Fb nf2FPHP9723523chapter-PHP97235-1. Accessed 17 June 2020.
- 41. Pharmaceutical Services Negotiating Committee. EPS prescriptions now over 85% of total items. https://psnc.org.uk/our-news/electronic-prescriptions-reach-more-than-85/. Accessed 1 July 2021.
- 42. Booth HP, Gallagher AM, Mullett D, Carty L, Padmanabhan S, Myles PR, Welburn SJ, Hoghton M, Rafi I, Valentine J. Quality improvement of prescribing safety: a pilot study in primary care using UK electronic health records. Br J Gen Pract. 2019;69(686):e605–11.
- 43. Rockenschaub P, Ansell D, Shallcross L. Linking individual-level data on diagnoses and dispensing for research on antibiotic use: evaluation of a novel data source from English secondary care. Pharmacoepidemiol Drug Saf. 2018;27(2):206–12.
- NHS Digital. Patients Registered at a GP Practice June 2020. https://digital.nhs.uk/data-and-information/publications/statistical/patients-registered-at-a-gp-practice/april-2019. Accessed 19 June 2020.