Modulation of elasto-inertial transitions in Taylor-Couette flow by small particles

Journal:	Journal of Fluid Mechanics		
Manuscript ID	JFM-21-RP-1237.R1		
Manuscript Type:	JFM Rapids		
Date Submitted by the Author:			
Complete List of Authors:	Lacassagne, Tom; University College London, Mechanical Engineering; IMT Nord Europe, Centre for Energy and Environment Boulafentis, Theofilos; University College London, Mechanical Engineering Cagney, Neil; Queen Mary University of London, School of Engineering and Materials Science Balabani, Stavroula; University College London, Mechanical Engineering		
JFM Keywords:	Taylor-Couette flow < Instability, Multiphase and Particle-laden Flows, Viscoelasticity < Non-Newtonian Flows		
Abstract:	Particle suspensions in non-Newtonian liquid matrices are frequently encountered in nature and industrial applications. We here study the Taylor-Couette flow (TCF) of semi-dilute spherical particle suspensions (volume fraction ≤ 0.1) in viscoelastic, constant viscosity liquids (Boger fluids). We describe the influence of particle load on various flow transitions encountered in TCF of such fluids, and on the nature of these transitions. Particle addition is found to delay the onset of first and second order transitions, thus stabilising laminar flows. It also renders them hysteretic suggesting an effect on the nature of bifurcations. The transition to elasto-inertial turbulence is shown to be delayed by the presence of particles, and the features of elasto-inertial turbulence (EIT) altered, with preserved spatio-temporal large scales. These results imply that particle loading and viscoelasticity, which are known to destabilize the flow when considered separately, can on the other hand compete with one-another and ultimately stabilize the flow when considered together.		

SCHOLARONE[™] Manuscripts

1

2

3

4

5

6

7

10

1

Modulation of elasto-inertial transitions in Taylor-Couette flow by small particles

Tom Lacassagne^{1,3}[†], Theofilos Boulafentis ¹ Neil Cagney², and Stavroula Balabani¹[‡]

¹FLUME, Department of Mechanical Engineering, University College London (UCL), London, WC1E 7JE, UK

²School of Engineering and Materials Science, Queen Mary University of London, UK

³IMT Nord Europe, Institut Mines-Télécom, Univ. Lille, Centre for Energy en Environment,
 F-59000 Lille, France

(Received xx; revised xx; accepted xx)

Particle suspensions in non-Newtonian liquid matrices are frequently encountered in 11 nature and industrial applications. We here study the Taylor-Couette flow (TCF) of 12 semi-dilute spherical particle suspensions (volume fraction ≤ 0.1) in viscoelastic, constant 13 viscosity liquids (Boger fluids). We describe the influence of particle load on various flow 14 transitions encountered in TCF of such fluids, and on the nature of these transitions. 15 Particle addition is found to delay the onset of first and second order transitions, thus 16 stabilising laminar flows. It also renders them hysteretic suggesting an effect on the 17 nature of bifurcations. The transition to elasto-inertial turbulence is shown to be delayed 18 by the presence of particles, and the features of elasto-inertial turbulence (EIT) altered, 19 with preserved spatio-temporal large scales. These results imply that particle loading 20 and viscoelasticity, which are known to destabilize the flow when considered separately, 21 can on the other hand compete with one-another and ultimately stabilize the flow when 22 considered together. 23

²⁴ Key words: Suspension, Elasto-inertial turbulence, Viscoelasticity, Taylor-Couette

²⁵ 1. Introduction and background

Particle suspensions in non-Newtonian liquids are frequently encountered in nature 26 and industrial applications, such as cement, toothpaste, 3D printing material or drilling 27 muds, (Ovarlez et al. 2015; Dagois-Bohy et al. 2015; Fang et al. 2017; Liu et al. 2015). 28 Multiple non-linear effects, such as non-linear dynamic behaviour of the liquid phase, 29 fluid-particle and particle-particle interactions, can co-exist in such systems giving rise 30 to complex rheology and macroscale flow dynamics. Significant efforts have been made in 31 recent years to derive constitutive equations to accurately describe the physical properties 32 of these complex fluid systems (Morris 2020; Yang & Shaqfeh 2018a,b; Gillissen & Wilson 33 2019). However, experimental data is still needed to better understand the effects of such 34 complex particle suspensions on the stability and transitions in macroscale flows, in order 35 to link microscopic and macrosopic behaviour. 36

³⁷ For that purpose, one can advantageously use the "hydrogen atom" of fluid mechanics

† Email address for correspondence: tom.lacassagne@imt-nord-europe.fr

‡ Email address for correspondence: s.balabani@ucl.ac.uk

Journal of Fluid Mechanics

 $\mathbf{2}$

T. Lacassagne, T. Boulafentis, N. Cagney and S. Balabani

(Fardin *et al.* 2014), Taylor-Couette flows (TCF): the flow developing between two 38 concentric cylinders at least one of which is rotating. This simplified geometry is widely 39 used in rheometry and also to investigate stability and transitions in various fluids, 40 including for example non-Newtonian polymeric solutions (see e.g. Martínez-Arias & 41 Peixinho (2017); Cagney et al. (2020); Dutcher & Muller (2013); Lacassagne et al. (2020, 42 2021) among many others), and particle suspensions in Newtonian solvents (Majji & 43 Morris 2018; Majji et al. 2018; Ramesh et al. 2019; Ramesh & Alam 2020; Morris 2020; 44 Gillissen & Wilson 2019; Gillissen et al. 2020). This last topic has recently benefited 45 from a set of comprehensive experimental studies describing the effects of low particle 46 concentrations on mixing in TCF (Rida et al. 2019; Dherbécourt et al. 2016), TCF 47 dynamics of dense particle suspensions with sedimentation and re-suspension (Saint-48 Michel et al. 2017, 2019), and the effects of intermediate particle concentrations on high 49 order flow transitions (Majji & Morris 2018; Majji et al. 2018; Ramesh et al. 2019; 50 Ramesh & Alam 2020; Dash et al. 2020; Baroudi et al. 2020). As part of the latter, it has 51 been shown that the presence of particles globally tends to destabilise the flow (Majji 52 et al. 2018; Ramesh et al. 2019; Dash et al. 2020), as predicted by modelling approaches 53 (Gillissen & Wilson 2019). It was also found to promote additional non-axisymetric flow 54 states (Ramesh et al. 2019; Dash et al. 2020) and the co-existence of flow states (Majji 55 et al. 2018; Ramesh & Alam 2020; Dash et al. 2020), thus altering the common Couette 56 Flow (CF) - Taylor Vortex Flow (TVF) - Wavy Taylor Vortex flow (WTVF) transition 57 encountered in TCF of Newtonian fluids with the inner cylinder only rotating. 58

When considering TCF of polymer solutions, it has been consistently shown that their 59 non-Newtonian features also tend to destabilize the base and first order laminar flows 60 (Cagney et al. 2020; Lacassagne et al. 2021), give rise to additional flow states (see 61 e.g. Dutcher & Muller (2013); Lacassagne et al. (2020); Groisman & Steinberg (1996)), 62 and transition to low Re turbulent-like states such as elastic (Groisman & Steinberg 63 2004) or elasto-inertial turbulence (Dutcher & Muller 2013; Lacassagne et al. 2020, 64 2021). However, it was recently highlighted experimentally that various non-Newtonian 65 features of the same fluid may not combine towards destabilizing the flows, but rather 66 compete, with shear-thinning mediating elasto-inertial transitions (Cagney et al. 2020; 67 Lacassagne et al. 2021). Questions then arise when considering TCF of suspensions in 68 non-Newtonian fluids. Are the two complex features of the fluid, namely elasticity and 69 the presence of particles, expected to act in synergy to destabilise the flow? Will the 70 presence of particles mediate elasto-inertial instabilities? To address these questions, 71 we here study the TCF of semi-dilute mono-disperse spherical particle suspensions 72 (polymethylmethacrylate particles, GoodFellow, United Kingdom, $0.01 \leq \phi \leq 0.1$, with 73 ϕ the particle volume fraction) in a viscoelastic, fluid with constant shear-viscosity (Boger 74 fluid made of polyacrylamide dissolved in a water glycerol mixture as in Lacassagne et al. 75 (2020)), the density of which matched that of the particles ($\rho = 1198 \text{ Kg.m}^{-3}$) 76

2. Experimental details 77

The steady-shear rheology of suspensions was measured using an ARES rheometer 78 (TA Instruments) equipped with a Couette geometry (1 mm gap). Characterisation was 79 systematically performed on the Boger matrix itself and on the particle suspension in 80 Boger fluid, before and after the Taylor-Couette experiments (the exact same sample 81 as that used for the TCF experiment). This last step allowed us to verify that the 82 samples did not experience polymer degradation during the experimental protocol. 83 Additional characterisation of the water-glycerol mixture with and without particles 84 were also performed separately. Examples of viscosity curves are reported in figures 1 85

Cambridge University Press

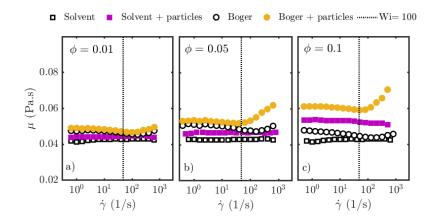


Figure 1: Steady shear viscosities, for particle-loaded solvent and particle-loaded Boger fluid, for all three values of ϕ , together with systematic characterisations of particle-free solvent and Boger matrix. Vertical dashed lines are plotted at Wi=100.

a to c. The suspensions in Boger fluids (full circles) exhibited constant viscosity for a 86 wide range of shear-rates. An increase in viscosity was observed for shear rates above 87 100 s^{-1} which could not be ascribed to inertial instabilities (which generally do not 88 occur when the inner cylinder is fixed, as was the case here), but rather to purely elastic 89 instabilities. The dashed lines in figure 1 highlight that this apparent thickening only 90 occurs when the Weissenberg number exceeds 100 ($Wi = t_e \dot{\gamma}$, where $\dot{\gamma}$ is the strain rate 91 and t_e is the relaxation time), in agreement with the results of Schaefer *et al.* (2018) at 92 similar curvatures. A similar behaviour was also observed for particle free Boger fluids 93 (empty circles on all sub-plots in figure 1), and for additional measurements performed 94 with a plate-plate geometry (not reported here, see also Groisman & Steinberg (2004)) 95 confirming this hypothesis. The effective viscosity was then taken as the average viscosity 96 value on the plateau region of the curve. Values for this average viscosity are reported 97 in table 1, averaged on all tests at similar ϕ . Oscillatory-shear measurements performed 98 with the same rheometer and geometry showed that the addition of particles did not 99 modify the elastic and storage moduli G' and G'' of the liquid. The apparent elastic 100 time-scale of the Boger fluid, which was estimated from the crossover point between G' 101 and viscosity corrected G" curves as detailed in Lacassagne et al. (2020), was thus not 102 altered by the presence of particles and found equal to $t_e = 0.21$ s. 103

The Taylor-Couette flow cell is displayed in figure 2 and is similar to the one used in 104 Cagney et al. (2020); Lacassagne et al. (2020, 2021) (the reader may refer to those works 105 for further details). The axial length was H = 135 mm, and the inner and outer radii 106 were $r_i = 21.66$ mm and $r_o = 27.92$ mm, respectively. This corresponds to a gap width 107 of d = 6.26 mm, a radius ratio of $\eta = r_i/r_o = 0.776$, curvature ratio $\epsilon = d/r_i = 0.289$ 108 and an aspect ratio AR = H/d = 21.56 (figure 2), which places the setup in the large 109 gap and high curvature limits. The particle nominal diameter was $d_p = 48 \ \mu m$. The 110 gap to particle diameter ratio was $d/d_p = 131$, well in the small particle limit. Three 111 types of experiments were performed: ramp-up (RU, acceleration of the inner cylinder), 112 ramp-down (RD, deceleration) and steady state experiments (STS, constant rotation 113 speed of the inner cylinder recorded for a given time span). RU and RD tests allowed the 114 flow transitions and instabilities to be characterised over a continuous range of cylinder 115 rotation speed and the nature of the bifurcations to be discussed. STS tests allowed a 116 Cambridge University Press

T. Lacassagne, T. Boulafentis, N. Cagney and S. Balabani

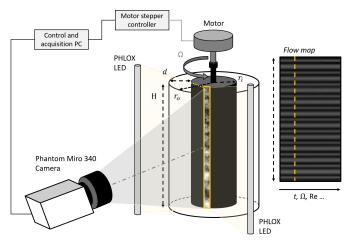


Figure 2: Schematic of the experimental set-up showing the Taylor-Couette cell, visualisation arrangement, and flow map construction.

specific flow state to be examined with greater temporal resolution. The rotation speed of 117 the inner cylinder, Ω , and the co-responding Reynolds number defined as $\mathrm{Re}=\rho\Omega r_i d/\mu$ 118 were the main control parameters in the experiments. The particle Reynolds number, 119 $\operatorname{Re}_p = \rho \Omega r_i d_p / \mu$, was $\operatorname{Re}_p \ll \operatorname{Re}$ and $\operatorname{Re}_p \sim \mathcal{O}(1)$ at maximum Ω . Two other non-120 dimensional groups can be used to decribe the experiments: the Weissenberg number, 121 defined with respect to the average strain rate across the fluid, $Wi = t_e \Omega r_i/d$, and the 122 Elastic number El=Wi/Re which does not depend on Ω but solely on fluid properties. El 123 ranged from 0.21 at $\phi = 0$ (see also Lacassagne *et al.* (2020)) to 0.28 at $\phi = 0.1$, due to 124 the change in viscosity (see table 1). Acceleration or deceleration of the inner cylinder was 125 performed in a quasi-steady fashion (with the non-dimensional rate $\Gamma_0 < 1$ as defined in 126 table 1, see also Dutcher & Muller (2009); Lacassagne et al. (2021)). The flow structure 127 was captured by adding a very small quantity (volume fraction of the order of 10^{-4} , with 128 negligible effect on the flow (Gillissen et al. 2020)) of reflective flakes to the fluid (Pearl 129 lustre pigments, L.Cornelissen & Son, United Kingdom) illuminating using a white light 130 source (PHLOX, France) and imaging using a high speed camera (Phantom Miro 340, 131 Vision Research, US) as detailed in previous works (Gillissen et al. 2020; Cagney et al. 132 2020; Lacassagne *et al.* 2021) (see figure 2). 133

The acquisition frequency was chosen, such that it was sufficiently high to capture all frequencies of the flow while allowing the experiment to be recorded in a single run, considering the limitations of camera memory. The recording frequencies and experimental parameters used with each working fluids for RU and RD experiments are summarized in table 1. STS experiments were recorded at a higher frequency than RU and RD experiments, 1000 fps. Flow maps and frequency maps were constructed with the protocol described in Lacassagne *et al.* (2021).

¹⁴¹ 3. Results and discussion

142

3.1. Overview and transitions

The data presented in this section relates only to Boger fluids with particle loading. A sample transition sequence for $\phi = 0.1$ is presented in figure 3, where a) is the flow

Cambridge University Press

ϕ	μ	N_{RU}	N_{RD}	Γ_0	f_{acq}
	(Pa s)				(fps)
0	0.0475	6	6	0.30	90
0.01	0.0494	6	5	0.35	200
0.05	0.0565	4	4	0.35	200
0.10	0.0627	7	4	0.31	180 or 250

Table 1: Summary of experimental parameter for ramp-up (RU) and ramp-down (RD) experiments. N_{RU} and N_{RD} correspond to the number of repeated experiments for RU and RD, respectively. $\Gamma_0 = \frac{dRe}{dt^*} = \frac{\rho^2 r_i d^3}{\mu^2} \frac{d\Omega}{dt}$ is the non-dimension acceleration rate, with $t^* = t/t_v$ the time scaled by the viscous time-scale $t_v = \rho d^2/\mu$.

¹⁴⁵ map (Re-space diagram) for $\phi = 0.1$ during a RU experiment, b) is the corresponding ¹⁴⁶ frequency map, and c) and d) are flow maps from STS experiments performed at ¹⁴⁷ Re=133 and Re=200, respectively. e) shows frequency spectra extracted from b) and ¹⁴⁸ corresponding to flow states described in c) and d). Finally, f) and g) display flow and ¹⁴⁹ frequency maps corresponding to a) and b) but for a RD experiment. A visual difference ¹⁵⁰ in flow transitions between RU and RD can be noted, and will be discussed later.

In CF the time-space diagrams (a,f) are homogeneous, with all flakes oriented in the azimuthal direction. When TVF arises, the flakes orientation in relation to Taylor Vortices gives rise to a banded structure. CF (or TVF) are steady in time and not associated with any characteristic frequencies on the frequency map (figure 3 b,g), other than the inner cylinder rotation frequency, that is captured by the method. The end of CF is identified from the flow maps when spatial structures appear.

In the rotating spiral waves (RSW) regime, a base TVF structure is visible, but 157 additional patterns appear due to axial non-axisymmetric elastic waves spiralling either 158 upward or downward (Lacassagne et al. 2020) (figure 3 a, c, f). This results in additional 159 and distinct ridges on the frequency maps (figure 3 b,g) that do not depend on Re, from 160 the onset of which the critical Re for transition from/to RSW can be detected. The 161 existence of TVF (that can be quite difficult to capture, see figure 3 a) thus spans from 162 the appearance of spatial structures to the appearance of these ridges. They correspond 163 to the temporal frequencies of RSW, i.e of the primary elastic instability, and their 164 frequency scales as $f^k = k \times f_e$ with $f_e = 2c_e/\lambda$ the elastic frequency, $\lambda \simeq d$ a spatial 165 wavelength, and $c_e = \sqrt{\mu/(\rho t_e)}$ the elastic wave celerity. The two first f^k frequencies 166 are illustrated by horizontal dashed lines in figure 3 b and 3 g. Vertical dashed lines in 167 figure 3 e for Re=133 denote the peaks corresponding to horizontal lines in figure 3 b. 168 The related k values are reported in the figure caption. 169

Finally, in the elasto-inertial turbulence domain (EIT), the random alignment of 170 flakes with a set of various spatial flow structures translates into an increasingly chaotic 171 intensity signal and space-time plot (figure 3 a, d, f). The distinct peaks in the frequency 172 maps that were present in RSW gradually merge into continuous spectra (figure 3 b, 173 g, e). EIT thus consists in the appearance of spatial and temporal chaos on top of the 174 organised TVF structure, through RSW and the multiplication of vortex merging and 175 splitting events. Critical Re for RSW \leftrightarrow EIT transitions are identified from the frequency 176 maps (figure 3b, g), when secondary RSW peaks can no longer be distinguished. Note 177 that some of the spectral signature of RSW may persist into the EIT regime in the form 178 of a consistent smoother peak (see figure 3 g), Re>170). 179

In RD experiments, an additional flow state is encountered in the form of upward spiralling vortices, and labelled SVF for Spiral Vortex flow (see figure 3 f). A summary Cambridge University Press 6

T. Lacassagne, T. Boulafentis, N. Cagney and S. Balabani

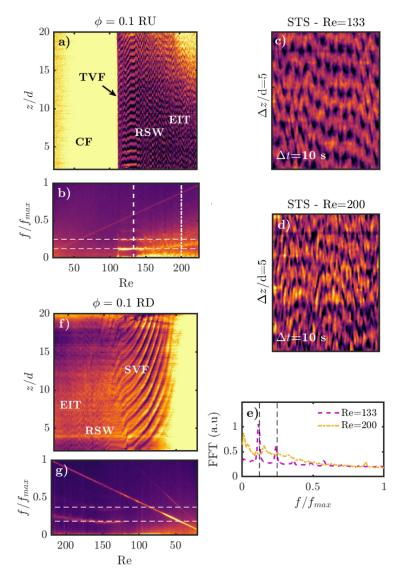


Figure 3: Example of ramp-up (RU, a,b), steady state (STS, c,d), and ramp-down experiments (RD,f,g) for a $\phi = 0.1$ fluid (false colors). a,f) are Re-space diagrams (flow maps), b,g) are frequency maps, c) and d) are space time diagrams at fixed Re, and e) shows temporal spectra extracted from the b) frequency map at Re corresponding to c) and d). Horizontal dashed lines in b) and g), and vertical dashed lines in e) denote elastic wave frequencies $f^k = k \times f_e$ with $k = [\frac{1}{3}, \frac{2}{3}]$ and $k = [\frac{1}{2}, 1]$ for the two first peaks in RU (b,e) and RD (g) respectively.

of critical Re for transitions is provided in figure 4 for RU and RD experiments (sub figures a and b, respectively). The experiments were repeated at least four times (see
 table 1) and excellent consistency on the succession of flow states was encountered. The
 reported visualisations correspond to single experimental runs, but critical Re values are
 Cambridge University Press

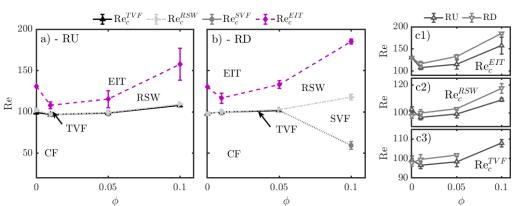


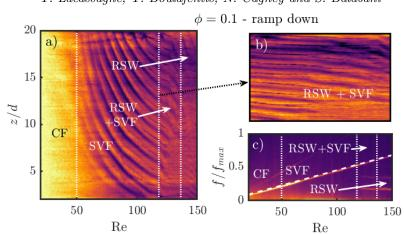
Figure 4: Critical Re- ϕ maps for transitions to TVF, RSW, EIT and SVF in RU (a) and RD (b) experiments. Hysteretic behaviours are illustrated for transitions to/from EIT, RSW and TVF in sub-figures c1, c2 and c3, respectively (triangles pointing upwards for RU, downwards for RD).

averaged over all repeats, and the standard deviations over critical Re provide error bars
 for figure 4.

It can be seen that the addition of particles initially decreases the critical Re for the 188 $CF \longrightarrow TVF$ transition at the lowest particle volume fraction, but as ϕ is increased above 189 0.01, the critical Re increases, stabilising the flow. The same trend is observed in figure 4 190 b) for the RD experiments for $\phi < 0.1$. Note that in Newtonian suspensions, the addition 191 of particles in the same volume fraction range mostly leads to a minor destabilisation 192 of the CF with respect to TVF (Majji et al. 2018; Ramesh et al. 2019; Gillissen & 193 Wilson 2019). The opposite trend observed here must therefore be attributed to the 194 combination of particles and viscoelastic fluid matrix; while both properties in isolation 195 tend to destabilise CF compared to the Newtonian case, they have the opposite effect 196 when combined. 197

For the $\phi = 0.1$ RD experiments, SVF is observed at Re values much lower than the 198 critical Re for CF-TVF transition in RU. This new state is illustrated in the flow map 199 and corresponding frequency map of figure 5. It appears to co-exist with RSW in the 200 Re range from 120 to 140 (figure 5 a), close-up in 5 b)). We also note that SVF is not 201 associated with any spectral signature on its own: the frequency map in the Re range of 202 20-120 is similar to that expected for TVF (figure 5 c)). Such spiralling behaviour was 203 previously reported in particle suspensions in Newtonian fluids in RD (Majji et al. 2018) 204 but also RU (Ramesh et al. 2019; Ramesh & Alam 2020), sometimes inter-penetrating or 205 co-existing with other flow states (Majji et al. 2018; Ramesh & Alam 2020; Majji et al. 206 2018). The fact that the new state is found only in RD tests suggests a modification of 207 the nature of primary instabilities in particle loaded Boger fluids at non-dilute volume 208 fractions ($\phi \succeq 0.05$). SVF is unlikely to be caused by buoyancy or particle migration 209 effects, since it arises when ramping down from chaotic states (EIT-RSW) in which 210 particles are expected to be well mixed by strong axial flow velocity fluctuations. The co-211 existence of flow states, which was already observed for particles in Newtonian solvents 212 (Ramesh et al. 2019; Ramesh & Alam 2020; Dash et al. 2020), is for the first time reported 213 here for particle suspensions in Boger fluids. 214

The higher order transition to RSW (4 a and b) arises very soon after the onset of TVF (Lacassagne *et al.* 2020). After a slight destabilisation at $\phi = 0.01$, a stabilising Cambridge University Press



T. Lacassagne, T. Boulafentis, N. Cagney and S. Balabani

Figure 5: Illustration of the SVF state for RD experiments at $\phi = 0.1$, on the flow map (a) and frequency map (c) (focus from figure 3 f and g). Vertical dotted lines highlight transitions from RSW, RSW+SVF, SVF and CF from right to left (decreasing Re). A close-up of the frequency map in the coexisting state range RSW+SVF is provided in sub-figure b (Re axis ranging from 118 to 136, z/d axis from 5 to 20).

effect by particle addition is again reported, with critical Re values increasing with ϕ . 217 RD results in figure 4 b) follow the same trend. Averaging on all experiments, TVF has 218 a very narrow Re range of existence $\Delta \text{Re}_{TVF} \sim 1$ with yet $\Delta t_{TVF} > 10 \times t_e$. It is the 219 first in a series of transitions leading to more complex flow states. In some higher ϕ cases, 220 TVF can sometimes not be seen clearly (figure 3 a) and the primary transition could be 221 either $CF \leftrightarrow TVF$ or $CF \leftrightarrow RSW$ within the margin of error of this study. The results thus 222 suggest that increasing particle concentration reduces ΔRe_{TVF} , promoting CF-RSW as 223 the primary instability upon particle addition. However a precise understanding of this 224 effect calls for a more accurate investigation in the Re=[100-120] range. 225

For the RSW to EIT transition, the trends for critical Re are globally similar to those 226 previously reported for transition to RSW, i.e. a destabilisation by $\phi = 0.01$ followed 227 by a stabilisation both in RU and RD cases, upon increased ϕ . This non-monotonic 228 trend is more pronounced for the $RSW \leftrightarrow EIT$ transition compared to those observed for 229 lower order transitions. The combined effects of particles and viscoelasticity, which would 230 have been expected to separately lead to earlier second order flow transitions, here again 231 appear to delay transition to chaotic patterns. 232

233

3.2. Effect of particle loading on RSW and EIT properties

The effects of particle loading on EIT features can be characterised using spatio-234 temporal flow properties at a constant Reynolds number. Figure 6 shows two dimensional 235 FFTs in time and space of STS experiments. Peaks of such spectra correspond to 236 dominant time and length-scales of the flow. RSW is described by a set of discrete and 237 identifiable peaks in space but also in time (see for example figure 6 c). On the other 238 hand, EIT displays a broadband behaviour characteristic of a turbulent state, with no 239 distinct peak (see e.g. figure 6 b). The temporal spectra projected on upper-right panels 240 allow to distinguish between RSW (clear temporal peak, c) and EIT (no clear temporal 241 peak, a,b,d). Figure 6 shows that the collapse of RSW spectra into broadband EIT, which 242 occurs as Re is increased, is delayed by the increase in ϕ . In the $\phi = 0.01$ case (top line) 243 **Cambridge University Press**

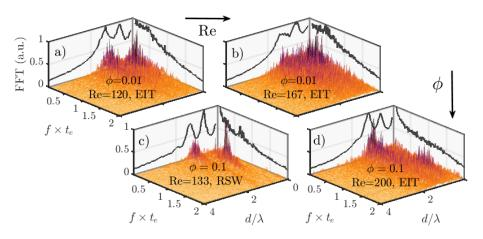


Figure 6: Two dimensional FFTs (time and space) of STS experiments for $\phi = 0.01$ (a,b) and $\phi = 0.1$ (c,d). Top left and top right panels on each sub-figure display mean spectra in the frequency and space dimensions, respectively. The spatial wavelength axis is scaled by the gap size d and the temporal frequency axis by $1/t_e$.

Re=167 (b) already corresponds to a turbulent signature without peaks, while for $\phi = 0.1$ (bottom line), peaks are still visible at Re=200 (d), although they are less distinct than at Re=133 (c). In other words, the presence of particles delays the transition to EIT, as previously observed, but also preserves the large scale spatial structure of RSW into EIT.

3.3. Hysteretic behaviour

At $\phi = 0$, critical Re for CF-TVF and TVF-RSW transitions are higher for RU 250 experiments than for RD experiments (see figure 4 c2 and c3). This is the signature 251 of a (moderately) sub-critical bifurcation (Martínez-Arias & Peixinho 2017). Particle 252 addition reverses the hysteresis; even at the lower ϕ values, the critical Re values in RD 253 experiments become larger than those found in RU tests, for both transitions. The flow 254 transitions back to lower order states at higher Re that are seen in the RU tests, and the 255 difference in critical Re values due to this reversed hysteretic behaviour increases with 256 the order of the transition (larger for RSW-EIT transition than for CF-TVF transition), 257 and with increasing ϕ . 258

The origin of such a reversed hysteretic behaviour may, at first, be attributed to elastic 259 or inertial particle migration. Indeed, particles migrating away from the inner cylinder 260 in CF during RU tests would induce lower inner viscosity and higher Re, leading to a 261 lower apparent critical Re in ramp up compared to the ramp down case where particles 262 are expected to be evenly dispersed and the viscosity homogeneous. This is in qualitative 263 agreement with a similar reverse hysteresis observed by Ramesh et al. (2019) for the 264 CF-TVF primary transition in Newtonian particle suspensions, suggesting that inertial 265 migration may play a role. Moreover, the shortest time-scale at which elastic migration 266 effects would arise, estimated according to the modelling of D'Avino et al. (2017), is found 267 to be of about 50 s, comparable to and even shorter than the typical times particles spent 268 in CF during a RU experimental protocol. Thus, elastic migration may also be at play 269 when considering primary instabilities. 270

However, a stronger reversed hysteresis is observed for higher order RSW↔EIT tran sition, for which particles are expected to be well mixed in both states, which suggests
 Cambridge University Press

249

T. Lacassagne, T. Boulafentis, N. Cagney and S. Balabani

that migration alone cannot explain the observed hysteretic phenomena. This new and striking result suggests that the particles act on elasto-inertial patterns with mechanisms other than migration, and more importantly that this action corresponds to a damping or attenuation of elasto-inertial features. Recent findings on local stress concentration and elastic thickening (see e.g. Yang & Shaqfeh (2018*a*,*b*)) in particles suspended in viscoelastic media might further explain this macroscopic behaviour.

4. Summary and conclusion

The results reported in this work show that particle addition to Boger fluids can 280 significantly affect the elasto-inertial transitions and patterns in TC flow. Firstly, it tends 281 to globally stabilise flow states with respect to the first and second order transitions, 282 and delays the onset of elasto-inertial turbulence, thus stabilizing flows (after a small 283 destabilisation in very dilute suspensions). Secondly, it modifies the spectral signature of 284 EIT, by promoting energy concentration in large scale steeper peaks. Finally, it modifies 285 the nature of flow transitions, with a reverse hysteresis behaviour and the occurrence of 286 SVF in RD experiments. 287

All the previous observations underpin a damping of elastoinertial features by the 288 presence of particles: a delay of their onset with increasing ϕ , a reduction of EIT chaotic 289 features at constant Re for increased ϕ , and their reduction leading to a reverse hysteretic 290 behaviour. An explanation for this could be that of an elastic thickening mechanism, 291 that is to say an increase in viscosity associated with polymer-particle interactions. This 292 phenomenon is due to the local elongation of polymer chains in inter-particle gaps, where 293 strong shear or strain rates can be encountered; this leads in turn to strain hardening, a 294 local increase in extensional viscosity (see for example Yang & Shaqfeh (2018a,b)) and 295 a global increase in shear-viscosity. 296

Combining the presence of particles and viscoelasticity, which on their own would be 297 expected to lead to flow destabilisation does not necessarily lead to stronger destabili-298 sation. On the contrary, the destabilising effect of one complex fluid property may be 299 cancelled out or reversed by the presence of another such property, as has recently been 300 illustrated for the competition between shear-thinning and viscoelasticity (Lacassagne 301 et al. 2021). Future work on this topic should in our opinion be focused on bridging the 302 gap between local observation at the particle scale (Yang & Shaqfeh 2018 a, b) and global 303 flow characterisation in complex conditions and with non-negligible inertia. Further 304 large scale experiments with various polymer chain extensional properties, together with 305 the measurement of the shear-and strain rates in particle-free or particle loaded RSW 306 and EIT flows, could bring further understanding on the role of extensional or elastic 307 thickening. Practical considerations and industrial applications might also call for studies 308 of particle suspensions at higher volume fractions, or higher blockage ratio (lower d_p/d 309 ratio) for which particle particle interactions may become dominant (Rover et al. 2016). 310

311 Acknowledgements

Financial support for this work from the Engineering and Physical Sciences Research Council (EPSRC) Manufacturing the Future programme (No.EP/N024915/1) as well as the EPSRC DTP award EP/R513143/1 is gratefully acknowledged.

315 Declaration of interests

316 The authors report no conflict of interest.

¹⁰

Journal of Fluid Mechanics

REFERENCES

- BAROUDI, L., MAJJI, M. V. & MORRIS, J. F. 2020 Effect of inertial migration of particles
 on flow transitions of a suspension Taylor-Couette flow. *Physical Review Fluids* 5 (11), 114303.
- CAGNEY, N., LACASSAGNE, T. & BALABANI, S. 2020 Taylor-Couette flow of polymer solutions
 with shear-thinning and viscoelastic rheology. *Journal of Fluid Mechanics* 905.
- DAGOIS-BOHY, S., HORMOZI, S., GUAZZELLI, E. & POULIQUEN, O. 2015 Rheology of dense
 suspensions of non-colloidal spheres in yield-stress fluids. *Journal of Fluid Mechanics* 776,
 R2.
- DASH, A., ANANTHARAMAN, A. & POELMA, C. 2020 Particle-laden Taylor-Couette flows:
 higher-order transitions and evidence for azimuthally localized wavy vortices. Journal
 of Fluid Mechanics 903.
- D'AVINO, G., GRECO, F. & MAFFETTONE, P. L. 2017 Particle Migration due to Viscoelasticity
 of the Suspending Liquid and Its Relevance in Microfluidic Devices. Annual Review of
 Fluid Mechanics 49 (1), 341–360.
- DHERBÉCOURT, D., CHARTON, S., LAMADIE, F., CAZIN, S. & CLIMENT, E. 2016 Experimental
 study of enhanced mixing induced by particles in Taylor-Couette flows. *Chemical Engineering Research and Design* 108, 109-117.
- DUTCHER, C. S. & MULLER, S. J. 2009 Spatio-temporal mode dynamics and higher order
 transitions in high aspect ratio Newtonian Taylor-Couette flows. Journal of Fluid
 Mechanics 641, 85-113.
- DUTCHER, C. S. & MULLER, S. J. 2013 Effects of moderate elasticity on the stability of co and counter-rotating Taylor-Couette flows. *Journal of Rheology* 57 (3), 791-812.
- FANG, F., AABITH, S., HOMER-VANNIASINKAM, S. & TIWARI, M. K. 2017 9 High-resolution
 3D printing for healthcare underpinned by small-scale fluidics. In 3D Printing in Medicine
 (ed. Deepak M. Kalaskar), pp. 167–206.
- FARDIN, M. A., PERGE, C. & TABERLET, N. 2014 "The hydrogen atom of fluid dynamics" –
 introduction to the Taylor-Couette flow for soft matter scientists. Soft Matter 10 (20),
 344 3523-3535.
- GILLISSEN, J. J. J., CAGNEY, N., LACASSAGNE, T., PAPADOPOULOU, A., BALABANI, S.
 & WILSON, H. J. 2020 Taylor-Couette instability in disk suspensions: Experimental observation and theory. *Physical Review Fluids* 5 (8), 083302.
- GILLISSEN, J. J. J. & WILSON, H. J. 2019 Taylor-Couette instability in sphere suspensions.
 Physical Review Fluids 4 (4), 043301.
- GROISMAN, ALEXANDER & STEINBERG, VICTOR 1996 Couette-Taylor Flow in a Dilute Polymer
 Solution. *Physical Review Letters* 77 (8), 1480–1483.
- GROISMAN, A. & STEINBERG, V. 2004 Elastic turbulence in curvilinear flows of polymer
 solutions. New Journal of Physics 6, 29–29.
- LACASSAGNE, T., CAGNEY, N. & BALABANI, S. 2021 Shear-thinning mediation of elasto-inertial
 taylor-couette flow. Journal of Fluid Mechanics -.
- LACASSAGNE, T., CAGNEY, N., GILLISSEN, J. J. J. & BALABANI, S. 2020 Vortex merging
 and splitting: A route to elastoinertial turbulence in Taylor-Couette flow. *Physical Review Fluids* 5 (11), 113303.
- LIU, Z., LIU, L., ZHOU, H., WANG, J. & DENG, L. 2015 Toothpaste microstructure and rheological behaviors including aging and partial rejuvenation. *Korea-Australia Rheology Journal* 27 (3), 207–212.
- MAJJI, M. V., BANERJEE, S. & MORRIS, J. F. 2018 Inertial flow transitions of a suspension in
 Taylor-Couette geometry. *Journal of Fluid Mechanics* 835, 936-969.
- MAJJI, M. V. & MORRIS, J. F. 2018 Inertial migration of particles in Taylor-Couette flows.
 Physics of Fluids 30 (3), 033303.
- MARTÍNEZ-ARIAS, B. & PEIXINHO, J. 2017 Torque in Taylor-Couette flow of viscoelastic
 polymer solutions. Journal of Non-Newtonian Fluid Mechanics 247, 221-228.
- MORRIS, J. F. 2020 Toward a fluid mechanics of suspensions. Physical Review Fluids 5 (11), 110519.
- OVARLEZ, G., MAHAUT, F., DEBOEUF, S., LENOIR, N., HORMOZI, S. & CHATEAU, X. 2015
 Flows of suspensions of particles in yield stress fluids. *Journal of Rheology* 59 (6), 1449–1486.

Journal of Fluid Mechanics

12T. Lacassagne, T. Boulafentis, N. Cagney and S. Balabani RAMESH, P. & ALAM, M. 2020 Interpenetrating spiral vortices and other coexisting states in 373 374 suspension Taylor-Couette flow. *Physical Review Fluids* 5 (4), 042301. RAMESH, P., BHARADWAJ, S. & ALAM, M. 2019 Suspension Taylor-Couette flow: co-existence 375 of stationary and travelling waves, and the characteristics of Taylor vortices and spirals. 376 Journal of Fluid Mechanics 870, 901–940. 377 RIDA, Z., CAZIN, S., LAMADIE, F., DHERBÉCOURT, D., CHARTON, S. & CLIMENT, E. 2019 378 Experimental investigation of mixing efficiency in particle-laden Taylor–Couette flows. 379 Experiments in Fluids 60(4), 61. 380

- ROYER, J. R., BLAIR, D. L. & HUDSON, S. D. 2016 Rheological Signature of Frictional Interactions in Shear Thickening Suspensions. *Physical Review Letters* 116 (18), 188301.
- SAINT-MICHEL, B., BODIGUEL, H., MEEKER, S. & MANNEVILLE, S. 2017 Simultaneous
 Concentration and Velocity Maps in Particle Suspensions under Shear from Rheo-Ultrasonic Imaging. *Physical Review Applied* 8 (1), 014023.
- SAINT-MICHEL, B., MANNEVILLE, S., MEEKER, S., OVARLEZ, G. & BODIGUEL, H. 2019 X-ray
 radiography of viscous resuspension. *Physics of Fluids* 31 (10), 103301.
- SCHAEFER, C., MOROZOV, A. & WAGNER, C. 2018 Geometric scaling of elastic instabilities in the Taylor-Couette geometry: A theoretical, experimental and numerical study. Journal of Non-Newtonian Fluid Mechanics 259, 78–90.
- YANG, M. & SHAQFEH, E. S. G. 2018a Mechanism of shear thickening in suspensions of rigid
 spheres in Boger fluids. Part I: Dilute suspensions. Journal of Rheology 62 (6), 1363–1377.
- YANG, M. & SHAQFEH, E. S. G. 2018b Mechanism of shear thickening in suspensions of rigid
 spheres in Boger fluids. Part II: Suspensions at finite concentration. Journal of Rheology
 62 (6), 1379–1396.