Local Attitudes and Perceptions towards Large Carnivores in a Human-dominated Landscape of Northern Tanzania

Felix J. Mkonyi<sup>1, 2</sup>, Anna B. Estes<sup>1, 3</sup>, Maurus J. Msuha<sup>4</sup>, Laly L. Lichtenfeld<sup>5</sup> & Sarah M. Durant<sup>6</sup>

<sup>1</sup>School of Life Sciences and Bioengineering, The Nelson Mandela African Institution of Science and Technology, P. O. Box 447, Arusha, Tanzania

<sup>2</sup>Department of Biological Sciences, Dar es Salaam University College of Education, P. O. Box 2329, Dar es Salaam, Tanzania

<sup>3</sup>The Huck Institutes of the Life Sciences, Pennsylvania State University, University Park, PA 16802 USA

<sup>4</sup>Tanzania Wildlife Research Institute, P.O. Box 661, Arusha, Tanzania

<sup>5</sup>Tanzania People & Wildlife Fund, Box 11306, Arusha, Tanzania

<sup>6</sup>Institute of Zoology, Zoological Society of London, UK Regent's Park, London, NW1 4RY;

United Kingdom (UK)

<sup>1</sup>Corresponding author: Tel: + 255 (0) 763 741620, e-mail: <u>mkonyif@nm-aist.ac.tz</u>

Running title: Attitudes and perceptions towards large carnivores

# Acknowledgements

We thank the St. Louis Zoo's Wildcare Institute, the Wildlife Conservation Society and Zoological Society of London for funding this research. We also thank the Tanzania Commission for Science and Technology (COSTECH), Tanzania National Parks authority (TANAPA), Tanzania Wildlife Research Institute (TAWIRI) and Simanjiro District Council authority for granting us the research permits to conduct this study and the Nelson Mandela African Institution of Science and Technology for institutional support. We thank two anonymous reviewers, whose comments improved the manuscript. We also wish to acknowledge S. Leposo for his invaluable assistance in conducting the interviews and local communities where this research took place for their time and invaluable information. The research was cleared by the Tanzanian authorities. The Tanzania Commission for Science and Technology reviewed and approved the research protocol (Ref. # 2014-370-NA-97-20). This research also underwent clearance and approval by the Joint Management Research Committee (JMRC) and Research Program Committee (RPC) of the Tanzania Wildlife Research Institute. Verbal Informed Consent was obtained from all the subjects prior to participation and data were kept anonymously.

#### Abstract

We conducted 300 semi-structured interviews with local people adjacent to Tarangire National Park, northern Tanzania, to determine their attitudes and perceptions towards large carnivores. We analyzed the relationships between attitudes and age, gender, education, occupation, years at residence, income, distance from protected area, livestock owned, livestock lost to predators and knowledge of carnivores. Three-quarters of respondents (79%) held negative attitudes towards large carnivores, while 20% were generally positive. Three variables were positively associated with attitudes towards different species: formal education (all carnivore species), years at residence (lions and cheetahs) and knowledge of carnivores (cheetahs). Attitudes towards large carnivores were not significantly related to distance from protected area, livestock owned or livestock lost to predators. Findings suggested that interventions aimed at fostering positive attitudes towards large carnivores should focus on improving formal education and securing long-term residency for people in the region.

Keywords Attitudes, large carnivores, local people, perceptions, Tarangire National Park

## Introduction

Understanding people's attitudes, perceptions of risk associated with large carnivores and the factors that influence these attitudes is critical for developing effective human-carnivore conflict mitigation strategies for carnivore conservation. Large carnivores populations have declined around the world (Ripple et al., 2014). For example, in East Africa, cheetah Acinonyx *jubatus* and African wild dogs *Lycaon pictus* have experienced major contractions in their geographic range, with resident populations now found in only 6% and 7% of their historic ranges (IUCN, 2016). Tanzania has lost 66% of its lion Panthera leo population from 1993 to 2014 (IUCN, 2016), and leopard *Panthera pardus* populations have also declined (Packer et al., 2011). The major threats facing large carnivores include habitat loss and fragmentation, human population growth, depletion of prey, unsustainable trophy hunting and persecution by humans associated with livestock depredation (Packer et al., 2011; IUCN, 2016). Conflict occurs when people and carnivores live in close proximity (Inskip & Zimmermann, 2009; Sogbohossou, de Iongh, Sinsin, de Snoo, & Funston, 2011). Human-carnivore conflict typically occurs in association with livestock depredation (Dickman, 2008) and occasionally attacks on humans (Packer, Ikanda, Kissui, & Kushnir, 2005).

The large home ranges of large carnivores relative to the size of protected areas (PAs) makes many PAs insufficient to maintain viable carnivore populations (Woodroffe & Ginsberg, 1998). Thus, non-protected and human-dominated landscapes, where large carnivores coexist with humans, may be essential for the persistence of viable populations (Breitenmoser et al., 2005), which presents a challenge to their conservation. Outside PAs, agro-pastoral communities have strong negative attitudes and risk perceptions of large carnivores due to livestock depredation associated with economic loss, which often leads to retaliatory or preventative

carnivore killing (Dickman, 2008; Kissui, 2008). This is likely to have potentially severe implications for populations of threatened species that can undermine large carnivore conservation efforts. For example, a study in Namibia attributed 47% of cheetah mortality to persecution by humans on farmland (Thorn, Green, Marnewick, & Scott, 2014). Between 2004 to July 2005, 85 lions were killed in retaliation for livestock depredation in the Maasai Steppe, Tanzania (Kissui, 2008). People's tolerance for large carnivores depends on their attitudes and risk perceptions, which may vary by culture, religious beliefs, income, education level and knowledge about carnivores (Dickman, 2010; Mishra, 1997). In Nepal, for example, Buddhists are tolerant of livestock depredation by snow leopards *Panthera uncia* due to their cultural or religious beliefs, killing them is considered a sin (Ale, 1998). Wolves *Canis lupus*, but not snow leopards, are highly persecuted in India even though both species prey on livestock, because of negative cultural beliefs associated with wolves (Mishra, 1997). In Maasai societies, spotted hyenas *Crocuta crocuta* are often viewed with hostility as they are associated with gluttony, stupidity and witchcraft (Maddox, 2003).

The theoretical framework for this article is built on the cognitive hierarchy where human perceptions are shaped by values, value orientations, attitudes and norms, behavioral intentions and behaviors (Fulton, Manfredo, & Lipscomb, 1996). We defined cognitions as "the collection of mental processes (e.g., values, beliefs, attitudes) used in perceiving, remembering, thinking, and understanding, as well as the act of using these processes"(Ashcraft, 2006). Such cognitions have been arranged in a "hierarchy" where there are connections between fundamental values at the base of a pyramid and overt behavior at the top (Fulton et al., 1996). Values are defined as enduring beliefs that form the foundation of a person's thoughts and actions that lead to specific attitudes and behaviors (Fulton et al., 1996). In this article, we examined the relationships

between general (fundamental) life values and attitudes towards large carnivores. An attitude was defined as a "psychological tendency that is expressed by evaluating a particular entity with some degree of favorability or unfavorability"(Ajzen, 2001).

Attitudes are commonly seen as people's evaluations of some object or animal (e.g., carnivore) that range from positive to negative (Ajzen, 2001). For example, attitudes towards carnivores can be positive when they are associated with tourist revenue (Dickman, Macdonald, & Macdonald, 2011), and can be negative where carnivores are perceived as a threat to livestock or human life (Dickman, 2008; Maddox, 2003; Røskaft et al., 2007). In this article, we also examined perceptions of carnivore-related risks to understand human-carnivore interactions. Risk perception refers to the innate risk judgments made by citizens as opposed to assessments by experts (Slovic, 1987). There are two constructs to such risk perceptions i.e., cognitive risk perception - the perceived probability of encounters with carnivores (e.g., depredation of livestock, attacks on humans), and affective risk perception - the emotional responses to a risk (e.g., concern or worry an individual feels regarding exposure to risks from carnivores) (Sjöberg, 1998).

Resolving human-carnivore conflict requires a better understanding of people's attitudes towards large carnivores and the drivers of these attitudes (Oli, Taylor, & Rogers, 1994). However, these drivers are often complex and may involve cultural, demographic, ecological, social, and economic components (Dickman, Hazzah, Carbone, & Durant, 2014) which can change over time (Fritts, Stephenson, Hayes, & Boitani, 2003). Variation in people's attitudes towards carnivores is based on the extent to which carnivores conflict with human interests and on inherent human prejudices (Lindsey, du Toit, & Mills, 2005).

Research has shown that knowledge and understanding of individual species (Lindsey et al., 2005), socio-economic characteristics (e.g., income, occupation) (Oli et al., 1994; Dickman, 2008), education (Røskaft, Händel, Bjerke, & Kaltenborn, 2007), number of livestock owned and livestock lost to predators (Naughton-Treves, Grossberg, & Treves, 2003; Kideghesho, Røskaft, & Kaltenborn, 2007) are associated with people's attitudes towards large carnivores. Other factors, such as demographics (e.g., age, gender) (Kellert & Berry, 1987), distance from PAs, experience with carnivores, benefits from conservation (Lindsey et al., 2005; Schumann, Watson, & Schumann, 2008), religious beliefs (Hazzah, 2006) and cultural beliefs (Maddox, 2003) are also influential in shaping people's attitudes towards large carnivores.

The area adjacent to Tarangire National Park (TNP) in northern Tanzania was an ideal site for the current study because of the interactions between people and large carnivores which give rise to human-carnivore conflicts. The current status of the conflict influences attitudes and perceptions of risk associated with large carnivores (Lichtenfeld, 2005; Msuha, 2009). Determinants of attitudes towards large carnivores are poorly known in the region (Lichtenfeld, 2005). This article addressed these gaps. Msuha (2009) indicated that Maasai in the region perceive large carnivores as a threat to livestock and suggested that level of wildlife knowledge, number of small stock lost to predators, number of income sources and density of wild animals near human settlements perceived to be problematic were associated with conflict with carnivores. Lichtenfeld (2005) found that Maasai communities had negative perceptions towards lions due to potential threats they pose to livestock and human life, and they expressed positive perceptions based on utilitarian value (benefits from tourism and sport hunting). Lichtenfeld (2005) also found that dislike of lions varied according to cultural group, with Maasai

communities, which were most reliant on livestock, being most likely to dislike lions, while women and wealthier individuals perceived higher level of risk associated with lions.

A sound understanding of people's attitudes and perceptions of risk associated with large carnivores, as well as the factors influencing these attitudes is essential for developing effective human-carnivore conflict mitigation strategies within communities. Specifically, our objectives were to (1) assess people's attitudes and perceptions of risk associated with large carnivores, (2) examine the underlying factors influencing people's attitudes towards large carnivores and (3) suggest potential interventions that may mitigate conflict and promote human-carnivore coexistence in the region.

## Methods

# **Study Area**

This study was conducted in five villages (Loiborsoit, Terat, Emboret, Sukuro, Loibor Siret) of the Simanjiro Plains in Simanjiro district, northern Tanzania (Figure 1). Simanjiro district lies within the Maasai Steppe with a land area of 20,591 km<sup>2</sup>. The Maasai Steppe is an important ecosystem in northeastern Tanzania that holds some of the highest diversity of large mammals in the world including populations of Africa's most threatened large carnivore species. On the western part of the Steppe lies the TNP that protects only 15% (2,850 km<sup>2</sup>) of the approximately 20,000 km<sup>2</sup> in the Tarangire-Simanjiro Ecosystem (TSE). Large mammalian fauna of the area includes lions, cheetahs, spotted hyenas, striped hyenas *Hyena hyena*, leopards and African wild dogs that may prey upon game and livestock. We focused our study on five large carnivore species existing in the area that are most associated with conflict: lions, cheetahs, leopards, spotted hyenas and African wild dogs. African wild dogs are listed as Endangered, lions, cheetahs and leopard are listed as Vulnerable, whereas spotted hyenas are Least Concern

(IUCN, 2016). The major ethnic groups in this area are the Maasai and the Waarusha. Traditionally, the Maasai are semi-nomadic pastoralists and dependent on livestock, although many are now agro-pastoralists, as they are increasingly practicing subsistence agriculture (McCabe, 2003). The Waarusha descended from the Maasai but have a higher frequency of practicing subsistence agriculture. These communities keep a variety of livestock including cattle, goats, sheep, and donkeys.

#### **Questionnaire Design**

From June to July 2014, we carried out the social survey using semi-structured interviews (SSIs). The questionnaire was adapted from the format used by Maddox (2003) in northern Tanzania, and by Dickman (2008) in southern Tanzania. The questionnaire was pre-tested on a sample of 15 respondents and revised based on the pre-test. SSIs consisted of both closed and open-ended questions to allow respondents to elaborate on their answers and to express their own ideas and views (Hunter & Brehm, 2003).

A total of 300 face-to-face interviews were conducted. Sixty respondents were selected from each village at random. We chose the household as the sampling unit, following Maddox (2003) and Dickman (2008), and interviews were restricted to one respondent per household. The sample included the head of the family (usually a man), the head's wife, or elder son according to seniority. Women often deferred to men, so respondents were predominantly male. During the interviews, we tested the respondents' knowledge of carnivores using cards with color photographs of the different species. Interviews were divided into two thematic sections: (a) socio-economic and demographic characteristics and (b) knowledge, attitudes and perceptions towards large carnivores.

We explored seven different types of attitudes towards large carnivores: (a) Respondents' attitudes towards large carnivores, (b) Respondents' attitudes towards wild animal presence around their village, (c) Respondents' attitudes the desired population change, (d) Respondents' attitudes towards control of wild animals, (e) Perceptions of problem status of large carnivores, (f) Perceived population trends of large carnivores, and (g) Perceptions towards livestock depredation and retaliatory or preventative carnivore killing. We included the following question as a proxy measure for attitudes towards carnivores: i.e., "In general do you like/dislike each of the following carnivore species?" The responses to this question were coded such that 1 = "like" and 0 = "dislike" and used to calculate an attitude index score. The perceived population trends/desired population change questions asked: (a) "What do you think has happened to the number of large carnivores in this area in the time period since you came to this household?" (b) "In your opinion, what would you like to see happening to the number of large carnivores in this area, and why?" The two questions (a) and (b) above were categorized as follows: (i.e., 1 = "increased/increase"; 2 = "decreased/decrease"; 3 = "disappeared/disappear"; 4 = "stayed/stay the same").

The problematic carnivore species question asked: "Which of the following carnivore species do you think are most problematic? And explain why?" We scored the responses to this question on a 3-point scale, where 0 = "no problem", 1 = "minor problem", 2 = "major problem", and a mean problem/conflict score was calculated for each respondent across all species. We used this score as the main index of conflict where values close to 0 and close to 2 indicated lower and greater perceived conflicts respectively for a particular species. The attitudes towards wildlife question asked: "Do you enjoy seeing wild animals living around your village?" while

the control for wildlife question asked: "Would you like someone to control some of the wild animals?" Responses to these questions were therefore coded as 1 = "yes" and 0 = "no".

We recorded the GPS location of each interviewed household. This was used to determine the shortest distance between the interview location and protected area boundary in *ArcGIS v.10.3* (ESRI, Redlands, USA). Interviews were conducted in the Swahili language (with the aid of a translator speaking Maasai where needed) and took approximately one hour to complete.

# **Data Analysis**

Respondents' attitudes towards large carnivores were compared to socio-demographic attributes, livestock holding, total reported livestock losses and losses attributed to each carnivore species. Cross tabulations and chi-squares were used to determine whether an association existed between dependent and explanatory variables. Independent-sample *t*-tests were used to compare salience scores between carnivore species. Spearman Rank correlation coefficients ( $r_s$ ) were used to assess correlation among variables.

To determine which variables were associated with people's attitudes, we used Generalized Linear Models (GLMs) with binomial distribution and logit link function. Our dependent variable was binary, 1 like, 0 dislike for each predator species. GLMs were used to identify which combination of potential explanatory variables - i.e., number of livestock owned, number of livestock lost to all predators and to each predator species, age (years), gender (male or female), occupation (pastoralist or agro-pastoralist), education level (formal or without formal education), number of income sources per household (1 to 5), knowledge score (for attitudes towards cheetahs only), residency time or years at residence (number of years since the respondent had arrived in the area) and distance from protected area (in km) - best predicted

people's attitudes towards large carnivores. We included only knowledge for cheetahs vs. leopard in the model since all other carnivore species were exclusively identified by all respondents. The general importance of carnivores in relation to other wildlife was investigated by looking at the relative frequency of mentions and by an index of salience (*S*) measured using an index of 0-1 representing the relative position on each list (*Sj*) and the number of times each animal was mentioned (Borgatti, 1990). Salience index value (*S*) was calculated using the following formula:

$$S = \frac{\sum S_j}{N}$$
 Where  $S_j = 1 - \frac{r_j - 1}{n - 1}$ 

S = saliency index value, N = number of free lists, rj = position of item j in list, n = number of items in list. Spearman Rank correlation coefficients were used to test for multicollinearity between explanatory variables. We selected only one variable as a proxy for the others to use in statistical analysis when two or more explanatory variables significantly correlated with each other. The level of education was negatively correlated with age ( $r_s = -.259$ , p < .001) and gender ( $r_s = -.204$ , p < .001), while occupation was positively correlated with income sources ( $r_s = .132$ , p = .022). Therefore, age, gender and occupation were excluded from the model to improve the precision of the estimated model parameters. We ranked candidate models in order of parsimony using Akaike's Information Criterion corrected for small sample size (AICc) and Akaike weights (wi) (Burnham & Anderson, 2002). We computed model-averaged coefficients of predictor variables based on top-ranked models with ( $\Delta$ AICc < 2). All tests were two-tailed and significance was measured at p < .05.

#### Results

## **Demographic and Socio-Economic Characteristics**

Respondents comprised 96% (n = 288) Maasai and 4% (n = 12) Waarusha. Respondents' age ranged from 18-92 years old, with an overall mean age of 35.85±13.99 (*SD*) years. Overall, 57% (n = 170) of respondents were between 18-35 years, 28% (n = 84) between 36-50 years, 9% (n = 27) between 51-60 years and 6% (n = 19) above 60 years. Eighty-eight percent (n = 265) of respondents were male and 12%, (n = 35) were female. The education level ranged from illiterate (i.e., no formal education) 51% (n = 154) to formal education (i.e., 36% (n = 108) primary, 11% (n = 34) secondary and 1% (n = 4) tertiary education). On average, women were less educated than men ( $\chi^2 = 12.45$ , df = 1, p < .001).

Ninety-five percent (n = 285) of respondents were agro-pastoralists and 5% (n = 15) were pastoralists. The main source of cash income was the sale of livestock (91%, n = 272), selling crops (27%, n = 82), off-farm activities (35%, n = 105) and other income-generating activities (1% i.e., operating a restaurant business, sewing beads, construction and beekeeping).

Nearly all respondents (99%) reported owning cattle with a mean number of  $23.13 \pm (SE$  3.06) cattle per household and a mean number of  $38.01 \pm (SE 4.67)$  small stock per household while 89% reported owning donkeys with a mean number of  $1.12 \pm (SE 0.06)$  donkeys per household. The overall mean number of livestock holding per household was  $62.25 \pm (SE 7.60)$ .

#### **Knowledge about Wildlife Species**

Among the five carnivore species, lions, spotted hyenas and African wild dogs were the most well-known and recognized by all respondents. Sixty-three percent (n = 188) of respondents were able to correctly differentiate cheetahs from leopards, while 37% (n = 112) failed to do so. The ability to differentiate between cheetahs and leopards (i.e., knowledge score

index) was significantly influenced by the level of education ( $\chi^2 = 10.40$ , df = 1, p = .001) and gender ( $\chi^2 = 26.84$ , df = 1, p < .001). We asked the respondents to list all of the wild animals they can think of that live in the area or around their households. The number of wildlife species freelisted was used as an indicator of knowledge. A total of 27 species were listed by the respondents of which seven were carnivores. The number of species listed differed significantly by gender, with men listing more species than women ( $\chi^2 = 21.32$ , df = 10, p = .019) and by the level of education, with educated respondents listing more species than less educated ( $\chi^2 = 33.05$ , df = 10, p < .001). Lions, spotted hyenas and leopards were major components of the local people's perception of wildlife, with all recording high salience scores. Cheetahs and wild dogs had lower salience scores (0.06 and 0.12 respectively) in comparison to other carnivore species (t = 7.82, df= 4, p = .001).

#### **Attitudes and Perceptions of Local People towards Large Carnivores**

On average, 20% of respondents liked the focal carnivore species while 79% disliked them and 1% offered no clear opinion. All five carnivore species were disliked by a similar percentage of people ( $\chi^2 = 3.82$ , df = 4, p = .431, Figure 2). Respondents who showed a negative perception about one species tended to do so about the other species. The main reasons given by respondents for disliking focal carnivores were threats they pose to livestock and human life (81%, n = 298). Respondents expressed positive attitudes towards focal carnivores primarily either because they had no problem with them at present (5%, n = 298) or because they generate revenue through tourism (11%, n = 298). Other reasons given included the perceptions that 'people are used to having these animals around for many years'? (2%, n = 298) and 'proud to see them around'? (1%, n = 298). Overall, the mean attitude scores did not differ significantly between focal carnivore species ( $\chi^2 = .008$ , df = 16, p = 1.00) or between villages ( $\chi^2 = .008$ , df = 16, p = 1.00).

# General Attitudes and Perceptions towards Wildlife

More than half (57%, n = 172) of respondents disagreed with the statement 'I enjoy seeing wild animals on my land', while 43% (n = 128) were happier to see them on their land. Females expressed more negative attitudes towards wild animals than males ( $\chi^2 = 8.32$ , df = 1, p = .004). The main reasons given for negative attitudes were that they were a threat to livestock (41%, n = 123), followed by threats to livestock and crops (17%, n = 50). Conversely, positive attitudes towards wildlife were mainly attributed to expected benefits from ecotourism (16%, n =48) and people considered them part of their natural heritage (10%, n = 30). Respondents with less education were less likely to enjoy seeing wild animals on village land ( $\chi^2 = 8.81$ , df = 1, p =.003). Nearly, 99% (n = 296) of respondents stated a desire for wildlife to be controlled in the area while 1% (n = 4) were against wildlife control.

#### **General Perceptions of Problem Status of Large Carnivores**

When the respondents were asked to rank carnivore species in terms of how problematic they were, spotted hyena was cited as the single most problematic species, followed by leopards, African wild dogs, lions and cheetahs, in that order ( $\chi^2 = 395.82$ , df = 8, p < .0001, Figure 3). Most respondents agreed that the main problem with large carnivores is perceived risk associated with depredation on livestock. The number of livestock lost to predators correlated positively with the problem score assigned to focal carnivores: cheetahs ( $r_s = .172$ , p = .003), lions ( $r_s = .328$ , p < .001), leopards ( $r_s = .330$ , p < .001), spotted hyenas ( $r_s = .439$ , p < .001) and wild dogs ( $r_s = .286$ , p < .001).

#### **Population Trends of Large Carnivores**

On average, two-thirds (65%) of respondents perceived that large carnivore populations had decreased, 30% perceived they had increased, 22% that they had remained constant, and 1% perceived they had completely disappeared from the area ( $\chi^2 = 73.07$ , df = 3, p < .001, Table 1). This reported decline was most pronounced for lions, cheetahs, leopards and wild dogs while the reported increase was most pronounced for spotted hyenas. The main reasons as to why these carnivore species have declined were attributed primarily to human persecution (40%, n = 119, followed by habitat degradation and fragmentation (18%, n = 55) and increased human settlement (7%, n = 20).

# Attitudes towards the Desired Population Change of Large Carnivores

On average, over two-thirds (67%) of respondents wanted large carnivores to decrease, 13% wanted them to disappear, 12% wanted them to increase, 7% wanted them to stay the same, and 1% offered no clear opinion ( $\chi^2 = 97.29$ , df = 3, p < .001, Table 1). The main reasons given for wanting large carnivore populations to decline or disappear were to reduce carnivore-related risks, particularly livestock depredation, and attacks upon humans. Conversely, the main reasons given for wanting the population of large carnivores to increase was the capacity to generate revenue from tourists (43%, n = 129), lack of genuine problems at current population levels (11%, n = 34) and being valuable for children's education (2%, n = 5).

# Perceptions towards Livestock Depredation and Retaliatory/Preventative Carnivore Killing

Seventy-two percent (n = 218) of the respondents perceived that livestock attacks by carnivores had diminished since they arrived in the area, 25% perceived an increase, 1% perceived no change and 1% had no clear opinion ( $\chi^2 = 410.93$ , df = 3, p < .001). The main

reason given for a perceived decline in depredation was the aforementioned reduction in carnivore populations. Nine percent (n = 26) of the respondents admitted to having killed predators since they arrived in the area.

## Factors Influencing Local People's Attitudes towards Large Carnivores

Respondents with formal education expressed more positive attitudes than those without towards cheetahs ( $\chi^2 = 16.49$ , df = 1, p < .001), lions ( $\chi^2 = 20.32$ , df = 1, p < .001), leopards ( $\chi^2 = 16.49$ , df = 1, p < .001), leopards ( $\chi^2 = 16.49$ , df = 1, p < .001), leopards ( $\chi^2 = 16.49$ , df = 1, p < .001), leopards ( $\chi^2 = 16.49$ , df = 1, p < .001), leopards ( $\chi^2 = 16.49$ , df = 1, p < .001), leopards ( $\chi^2 = 16.49$ , df = 1, p < .001), leopards ( $\chi^2 = 16.49$ , df = 1, p < .001), leopards ( $\chi^2 = 16.49$ , df = 1, p < .001), leopards ( $\chi^2 = 16.49$ , df = 1, p < .001), leopards ( $\chi^2 = 16.49$ , df = 1, p < .001), leopards ( $\chi^2 = 16.49$ , df = 1, p < .001), leopards ( $\chi^2 = 16.49$ , df = 1, p < .001), leopards ( $\chi^2 = 16.49$ , df = 1, p < .001), leopards ( $\chi^2 = 16.49$ , df = 1, p < .001), leopards ( $\chi^2 = 16.49$ , df = 16.49, 19.51, df = 1, p < .001), spotted hyenas ( $\chi^2 = 14.27$ , df = 1, p < .001) and wild dogs ( $\chi^2 = 17.36$ , df= 1, p < .001). In addition, respondent's residency time was significantly associated with positive attitude towards cheetahs ( $\chi^2 = 49.33$ , df = 30, p = .015) and lions ( $\chi^2 = 43.76$ , df = 30, p = .050) but not wild dogs ( $\chi^2 = 44.53$ , df = 30, p = .063), leopards ( $\chi^2 = 42.04$ , df = 30, p = .071) or spotted hyenas ( $\chi^2 = 42.59$ , df = 30, p = .064). Similarly, attitude towards cheetahs was significantly positively associated with the knowledge score ( $\chi^2 = 11.78$ , df = 1, p < .001). Model-averaged coefficient estimates indicated that education and residency time were the most important predictors of attitudes towards lions (Table 2). However, model-averaged coefficients indicated that only education was significantly related to attitudes towards leopards and spotted hyenas. The same trend was found in wild dogs. Attitudes towards cheetahs were positively associated with education, residency time and knowledge score. Overall, attitudes towards large carnivores were positively associated with education level (for all carnivore species), respondent's residency time (for lions and cheetahs) and knowledge of carnivores (cheetahs) (Table 2). Our results showed that attitudes towards large carnivores were not significantly associated with age, gender, number of livestock owned, distance from protected area, number of income sources, number of total stock lost to all predators or stock lost to each predator species.

## Discussion

## **Attitudes towards Large Carnivores**

Human-carnivore conflict often engenders negative attitudes and low levels of tolerance towards carnivores (Oli et al., 1994). We found that attitudes towards large carnivores were not influenced by reported livestock depredation incidents, suggesting that the depredation impact was not significant enough to influence people's attitudes towards large carnivores. This finding contradicts previous studies (Dickman, 2008; Kissui, 2008; Maddox, 2003; Røskaft et al., 2007) where negative attitudes towards large carnivores were associated with carnivore-induced livestock losses. However, in our study livestock depredation was cited as the main reason for antagonism towards large carnivores. Thus, the lack of a direct relationship between attitudes towards carnivores and depredation experiences, suggests that underlying drivers of conflict may be more complex and deep-seated than direct depredation. Despite an apparent logical link between stock depredation and human-carnivore conflict (Mishra, 1997), there is not always a simple, consistent relationship between the levels of stock loss and negative perceptions towards large carnivores (Dickman, 2008). In South Africa, on the border of the Kruger National Park, people who experienced depredation were not significantly more hostile towards carnivores than people who did not, due to cultural or aesthetic appreciation of large carnivores (Lagendijk & Gusset, 2008). In Tanzania, around Ruaha National Park, Dickman (2008) found that although people may not have personally experienced livestock depredation by large carnivores, they can still dislike carnivores as they pose a potential threat. By contrast, we found that positive attitudes towards large carnivores were mainly associated with tangible benefits people receive from having them in their area (i.e., revenue from tourism-related activities), as has been shown in other studies (Lindsey et al., 2005; Romañach, Lindsey, & Woodroffe, 2007).

Contrary to expectations, we did not find any significant difference in attitudes between carnivore species. This could be explained by the 'contagious conflict' where respondents who showed a negative perception about one group of species may do so with other species (Dickman, Hazzah, Carbone, & Durant, 2014).

# Factors Influencing Local People's Attitudes towards Large Carnivores and Other Wild Animals

Our results showed that respondents with formal education expressed more positive attitudes towards large carnivores than those without any formal education. This finding was in line with previous studies which showed that formal education can improve attitudes and increase tolerance levels for large carnivores (Lindsey et al., 2005; Woodroffe et al., 2005; Røskaft et al., 2007; Parker, Whittington-Jones, Bernard, & Davies-Mostert, 2014). Oli et al. (1994) argued that people with higher levels of education are expected to be relatively more conversant with wildlife protection laws and have greater awareness of the benefits of large carnivores. On the other hand, the level of wildlife knowledge can also influence negative attitudes towards wildlife. For example, Dickman (2008) found that the intensity of reported conflict between people and wildlife increased with people's level of wildlife knowledge around Ruaha National Park in southern Tanzania.

Our findings showed that people who had a long exposure to large carnivore-related risks (i.e., long-term residency) were more likely to express positive attitudes towards them than people with short time exposure. These findings were inconsistent with previous studies in other regions (Newmark, Leonard, Sariko,& Gamassa, 1993; Arjunan, Holmes, Puyravaud,& Davidar, 2006), in which increased exposure to wildlife-related risks (i.e., long-term residency) has been associated with negative attitudes. One possible explanation for our findings is that long-term

residents might have enough time to develop more effective livestock management strategies (e.g., construction of sturdier enclosures and improved herding practices) to cope with carnivore conflicts than short-term residents. However, an alternative explanation is that prolonged residency is associated with an increased exposure to large carnivores, and this personal experience results in a reduction of negative attitudes. This was suggested by Ericsson and Heberlein (2003) to explain public attitudes to wolves and later demonstrated by Røskaft, Bjerke, Kaltenborn, Linnell, and Andersen (2003) for members of the public exposed to large carnivores in Norway. Consistent with other studies (Kellert & Berry, 1987, Røskaft et al., 2007; Li et al., 2010), our findings showed that men were more positive towards wildlife and more experienced or knowledgeable about wildlife compared with women.

We found that attitudes towards large carnivores were neither positively associated with number of livestock owned (an index of wealth) nor negatively associated with number of livestock lost to predators. These findings differ from previous studies which have shown that people's attitudes towards carnivores are positively associated with numbers of livestock owned and negatively associated with livestock lost to predators (Kideghesho et al., 2007; Naughton-Treves et al., 2003).

#### **Knowledge of Local People about Large Carnivores**

Our results showed that local people had a better knowledge of lions, spotted hyenas and leopards than cheetahs or wild dogs, as evaluated by the salience score indices. This is possibly explained by the commonality of lions, spotted hyenas and leopards around the village. In Pendjari Biosphere Reserve, Benin (Sogbohossou et al., 2011), and in Kruger National Park, South Africa (Lagendijk & Gusset, 2008), better knowledge of species such as lion and spotted hyena was related to their commonality around villages and responsibility for attacks on

livestock. Attitude towards cheetahs and knowledge score were significantly associated, which concurs with other studies (Romañach et al., 2007). However, attitudes towards cheetahs and leopards must be treated with due caution, because attitudes and experiences with one species may unintentionally be affecting their responses regarding the other (Dickman, 2008), and our results showed that people had most difficulty distinguishing between these two species.

#### **Conclusion and Management Implications**

Our findings provide insights and a better understanding of local people's attitudes and perceptions towards large carnivores, as well as factors that influence these attitudes in a humandominated landscape of northern Tanzania. Education, years at residency and knowledge were the most influential determinants (though dependent on species) of attitudes towards large carnivores than landscape, demographic or economic factors. The differences between our results and previous studies may be explained by the complexity of conflict and its drivers. Our findings suggest that negative attitudes towards large carnivores are driven not only by livestock loss, but by a complexity of other factors not accounted for by this study; such as fear evoked by its very presence (Lichtenfeld, 2005) and deep-seated cultural hostility resulting from past experiences, even if carnivores are not causing present problems (Røskaft et al., 2007; Lagendijk & Gusset, 2008). Dickman (2010) also suggests that conflict is not merely driven by stock losses, but is the result of a complex set of deep-rooted factors such as people's attitudes towards the PAs, autonomy over land which creates limitations on grazing and resource access imposed by nearby PAs and costs imposed by dangerous animals straying out of the park and onto village land. For instance, in Brazil, livestock depredation did not significantly affect local ranchers' attitudes towards jaguars (Panthera onca) and pumas (Puma concolor) (Conforti & De Azevedo, 2003), whereas in Namibia, cheetah removal from farmland persisted (an average of 14 cheetahs

per year) even where they were not thought to cause depredation (Marker, Mills & Macdonald, 2003). While some studies have shown that decreasing depredation can lead to change in attitudes (Parker et al., 2014), our findings suggest that reducing depredation alone is less likely to produce a substantial change in people's attitudes towards large carnivores. Given these results, further research to understand underlying factors influencing people's attitudes towards large carnivores in the study area is desirable. Our findings suggest that interventions aimed at fostering positive attitudes towards large carnivores should focus on improving formal education and securing long-term residency for people in the region. Although majority of respondents perceived the presence of large carnivores as being negative, the impact of the positive attitudes of the minority groups should not be ignored. Thus, securing benefits from large carnivores through ecotourism should be enhanced. Environmental education programs should focus more on people immigrating into the region and women - who are less positive, less educated and least knowledgeable about wildlife. In addition, educational programs aimed at improving knowledge about leopard and cheetah should also be prioritized. Based on our findings, we suggest improving conservation awareness education at all levels of education, as this could help improve attitudes towards wildlife in general and raise community awareness of wildlife conservation (Lindsey et al., 2005). Our findings that the majority of individuals perceived a decline of large carnivore depredation on livestock has implications for future decision-making on the coexistence of people, livestock, and large carnivores in the study area.

#### References

```
Ale, S. (1998). Culture and conservation: the snow leopard in Nepal. International Snow
Leopard Trust newsletter 16,10
```

Ajzen, I. (2001). Nature and operation of attitudes. Annual Review of Psychology, 52, 27-58.

Arjunan, M., Holmes, C., Puyravaud J.P., & Davidar, P. (2006). Do developmental initiatives influence local attitudes towards conservation? A case study from the Kalakad–
Mundanthurai Tiger Reserve, India. *Journal of Environmental Management 79*,188–197.

Ashcraft, M. H. (2006). Cognition (4th ed.). New Jersey: Pearson education.

Borgatti, S. P. (1990). Anthropac. Columbia: University of South Carolina

- Breitenmoser, U., Angst, C., Landary, J.-M., Breitenmoser-wursten, C., Linnell, J.D., & Weber, J.-M. (2005). Non-lethal techniques for reducing depredation, in: Rosie Woodroffe, S.T. and A.R. (Ed.), *People & Wildlife: Conflict or Coexistence*? Cambridge University Press, London, pp. 49–71.
- Conforti, V. A., & De Azevedo, F. C. C. (2003). Local perceptions of jaguars (*Panthera onca*) and pumas (*Puma concolor*) in the Iguaçu National Park area, south Brazil. *Biological Conservation*, 111, 215–221.
- Dickman, A. J. (2008). Key determinants of conflict between people and wildlife, particularly large carnivores, around Ruaha National Park, Tanzania, Ph.D. Thesis. University College London,.
- Dickman, A. J. (2010). Complexities of conflict: The importance of considering social factors for effectively resolving human-wildlife conflict. *Animal Conservation*, *13*, 458–466.
- Dickman, A. J., Hazzah, L., Carbone, C., & Durant, S. M. (2014). Carnivores, culture and "contagious conflict": Multiple factors influence perceived problems with carnivores in Tanzania's Ruaha landscape. *Biological Conservation*, *178*, 19–27.
- Dickman, A. J., Macdonald, E. A., & Macdonald, D. W. (2011). A review of financial instruments to pay for predator conservation and encourage human-carnivore coexistence. *Proceedings of the National Academy of Sciences*, *108*, 13937–13944.

- Ericsson, G., & Heberlein, T. A. (2003). Attitudes of hunters, locals, and the general public in Sweden now that the wolves are back. *Biological Conservation*, *111*, 149–159.
- Fulton, D. C., Manfredo, M. J.; & Lipscomb, J. (1996). Wildlife value orientations: a conceptual and measurement approach. *Human Dimensions of Wildlife 1*, 24-47
- Fritts S. H, Stephenson R. O, Hayes R. D., & Boitani L. (2003). Wolves and humans. In: Wolves: *behavior, ecology and conservation*. Mech D.L. and Boitani L. eds. The University of Chicago Press, Chicago and London: 289 - 316.
- Hazzah, L. N. (2006). Living among lions (Panthera leo): Coexistence or killing? Community attitudes towards conservation initiatives and the motivations behind lion killing in Kenyan Maasailand. MSc. Thesis. University of Wisconsin-Madison, Madison.
- Holmern, T., Nyahongo, J., & Røskaft, E. (2007). Livestock loss caused by predators outside the Serengeti National Park, Tanzania. *Biological Conservation*, 135, 534–542.
- Hunter, L. M., & Brehm, J. (2003). Qualitative Insight Into Public Knowledge of, and ConcernWith, Biodiversity. *Human Ecology*, 31, 309–320.
- Inskip, C., & Zimmermann, A. (2009). Human-felid conflict: a review of patterns and priorities worldwide. *Oryx*, *43*, 18–34.
- IUCN. (2016). IUCN Red List of threatened species: A Global Assessment.Gland, Switzerland. Retrieved from http://www.iucnredlist.org/. accessed on November 2016.
- Kellert, S. R., & Berry, J. K. (1987). Attitudes, Knowledge and Behaviour towards wildlife as affected by Gender. *Wildlife Society Bulletin*, *15*, 363–371.
- Kideghesho, J., Røskaft, E., & Kaltenborn, B. (2007). Factors influencing conservation attitudes of local people in Western Serengeti, Tanzania. *Biodiversity and Conservation*, 16, 2213–2230.

- Kissui, B. M. (2008). Livestock predation by lions, leopards, spotted hyenas, and their vulnerability to retaliatory killing in the Maasai steppe, Tanzania. *Animal Conservation*, 11, 1–11.
- Lagendijk, D. D. G., & Gusset, M. (2008). Human–Carnivore Coexistence on Communal Land Bordering the Greater Kruger Area, South Africa. *Environmental Management*, 42, 971– 976.
- Li, L., Wang, J., Shi, J., Wang, Y., Liu, W., & Xu, X. (2010). Factors influencing local people's attitudes towards wild boar in Taohongling National Nature Reserve of Jiangxi Province, China. *Procedia Environmental Sciences*, 2, 1846–1856.
- Lichtenfeld, L. L., Trout, C., & Kisimir, E. L. (2014). Evidence-based conservation: predatorproof bomas protect livestock and lions. *Biodiversity Conservation*, *24*, 483–491.
- Lindsey, P. A., du Toit, J. T., & Mills, M. G. L. (2005). Attitudes of ranchers towards African wild dogs *Lycaon pictus*: Conservation implications on private land. *Biological Conservation*, 125, 113–121.
- Maddox, T. M. (2003). The ecology of cheetahs and other large carnivores in a pastoralistdominated buffer zone, Ph.D. Thesis. University College London.
- Marker, L.L., Mills, M.G.L., & Macdonald, D.W. (2003). Factors influencing perceptions and tolerance towards cheetahs (*Acinonyx jubatus*) on Namibian farmlands. *Conservation Biology*, 17, 1–9.
- McCabe T. J (2003). Disequilibrial ecosystems and livelihood diversification among the Maasai of Northern Tanzania: Implications for conservation policy in East Africa. *Nomadic Peoples*, **7**, 74–91.

Msuha, M. J. (2009). Human impacts on carnivore biodiversity inside and outside protected

areas in Tanzania. Ph.D. Thesis, University College London.

- Mishra C. (1997). Livestock Depredation by Large Carnivores in the Indian Trans-Himalaya:
   Conflict Perceptions and Conservation Prospects. *Environmental Conservation*, 24, 338-343.
- Naughton-Treves, L., Grossberg, R., & Treves, A. (2003). Paying for Tolerance: Rural Citizens' Attitudes towards Wolf Depredation and Compensation. *Conservation Biology*, 17, 1500–1511.
- Newmark, W.D., Leonard, N.L., Sariko, H.I., & Gamassa, D.-G.M. (1993). Conservation attitudes of local people living adjacent to five protected areas in Tanzania. *Biological Conservation* 63, 177–183.
- Oli, M. K., Taylor, K. R., & Rogers, M. E. (1994). Snow leopard *Panthera uncia* predation of livestock: An assessment of local perceptions in the Annapurna Conservation Area, Nepal. *Biological Conservation*, 68, 63–68.
- Packer, C., Ikanda, D., Kissui, B., & Kushnir, H. (2005). Conservation biology: Lion attacks on humans in Tanzania. *Nature*, *436*, 927–928.
- Packer, C., Brink, H., Kissui, B. M., Maliti, H., Kushnir, H., & Caro, T. (2011). Effects of Trophy Hunting on Lion and Leopard Populations in Tanzania. *Conservation Biology*, 25, 142–153.
- Parker, D. M., Whittington-Jones, B. M., Bernard, R. T. F., & Davies-Mostert, H.T. (2014).
   Attitudes of Rural Communities Towards Dispersing African Wild Dogs in South Africa.
   *Human Dimensions of Wildlife, 19*, 512-522.
- Ripple, W.J., Estes, J.A., Beschta, R.L., Wilmers, C.C., Ritchie, E.G., Hebblewhite, M., Berger, J., Elmhagen, B., Letnic, M., Nelson, M.P., Schmitz, O.J., Smith, D.W., Wallach, A.D.,&

Wirsing, A.J. (2014). Status and ecological effects of the world's largest carnivores. *Science 343*, 1241484–1 – 1241484–11.

- Romañach, S. S., Lindsey, P. A., & Woodroffe, R. (2007). Determinants of attitudes towards predators in central Kenya and suggestions for increasing tolerance in livestock dominated landscapes. *Oryx*, *41*, 185.
- Røskaft, E., Bjerke, T., Kaltenborn, B., Linnell, J. D. C., & Andersen, R. (2003). Patterns of self-reported fear towards large carnivores among the Norwegian public. *Evolution and Human Behavior*, 24, 184-198.
- Røskaft, E., Händel, B., Bjerke, T., & Kaltenborn, B. P. (2007). Human attitudes towards large carnivores in Norway. *Wildlife Biology*, *13*, 172–185.
- Schumann, M., Watson, L. H., & Schumann, B. D. (2008). Attitudes of Namibian commercial farmers towards large carnivores: The influence of conservancy membership. *South African Journal of Wildlife Research*, 38, 123–132.
- Sjöberg L. (1998). Worry and risk perception. *Risk Analysis 18*, 85–93.
- Slovic, P. (1987). Perception of risk. *Science*, 236, 280–285.
- Sogbohossou, E. A., de Iongh, H. H., Sinsin, B., de Snoo, G. R., & Funston, P. J. (2011). Human–carnivore conflict around Pendjari Biosphere Reserve, northern Benin. *Oryx*, 45, 569–578.
- Thorn, M., Green M., Marnewick K., & Scott, D.M. (2014). Determinants of attitudes to carnivores: implications for mitigating human-carnivore conflict on South African farmland. *Oryx* 49, 1 8.
- Woodroffe, R., & Ginsberg, J. R. (1998). Edge Effects and the Extinction of Populations Inside Protected Areas. Science 280, 2126–2128.

# Table 1

Respondents' perceptions of population trends and desired population change for each carnivore species (n = 300) (number, % in parentheses).

	Population trend				Desired population change				
				Stayed				Stay	
				the				the	Don't'
	Increased	Decreased	Disappeared	same	Increase	Decrease	Disappear	same	know
Lion	38 (12)	254(84)	1(0.3)	10(3)	43(14)	195(65)	33(11)	25(8)	4(1)
Cheetah	32(11)	251(83)	3(1)	17(6)	41(14)	198(66)	33(11)	24(8)	4(1)
Leopard	77(25)	211(69)	1(0.3)	15(5)	33(11)	203(68)	36(12)	24(8)	4(1)
Spotted									
hyena	220(77)	59(21)	0(0)	6(2)	26(9)	209(70)	46(15)	15(5)	4(1)
African									
wild dog	73(24)	208(68)	5(2)	19(6)	33(11)	199(66)	43(14)	21(7)	4(1)
Total/									
Average	88(30)	196.6(65)	2(1)	13.4(4)	35.2(12)	200.8(67)	38.2(13)	21.8(7)	4(1)

# Table 2

Summary statistics of the model-averaged coefficients ( $\beta$ ), Standard errors (*SE*) and Wald statistic (which has a  $\chi^2$  distribution) calculated for variables explaining variation in attitude of respondents towards large carnivores.

Coefficients	Estimate (ß)	SE	Wald $\chi^2$	p value	
~Lion~					
(Intercept)	-2.287	0.311	53.92	<.001	
Education_formal <sup>a</sup>	1.286	0.295	19.06	<.001	
Residency time	0.042	0.019	5.14	.023	
~Leopard~					
(Intercept)	-2.424	0.329	53.98	<.001	
Education_formal <sup>a</sup>	1.340	0.315	18.13	<.001	
Residency time	0.032	0.019	2.81	.094	
~Spotted hyena~					
(Intercept)	-2.890	0.382	57.18	<.001	
Education_formal <sup>a</sup>	1.298	0.361	12.92	<.001	
Residency time	0.039	0.021	3.57	.059	
~Wild dog~					
(Intercept)	-2.803	0.376	55.64	<.001	
Education_formal <sup>a</sup>	1.415	0.358	15.67	<.001	
Residency time	0.032	0.021	2.32	.128	
~Cheetah~					
(Intercept)	-1.145	0.565	4.11	.043	
Education_formal <sup>a</sup>	1.077	0.307	12.32	<.001	
Residency time	0.044	0.019	5.32	.021	
Knowledge_correct cheetah ID <sup>b</sup>	0.095	0.347	6.64	.010	

# Note.

a"without-formal education" was the reference category.

<sup>b</sup>"respondents who failed to correctly differentiate cheetahs from leopards" was the reference category.

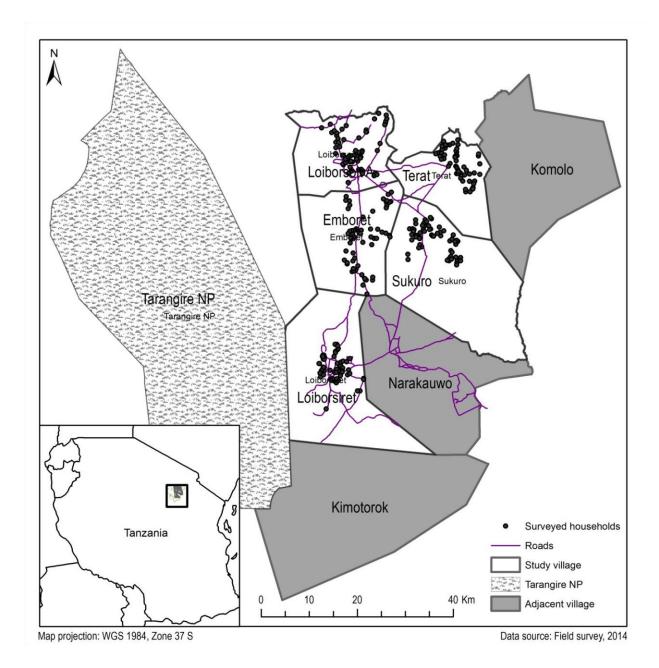
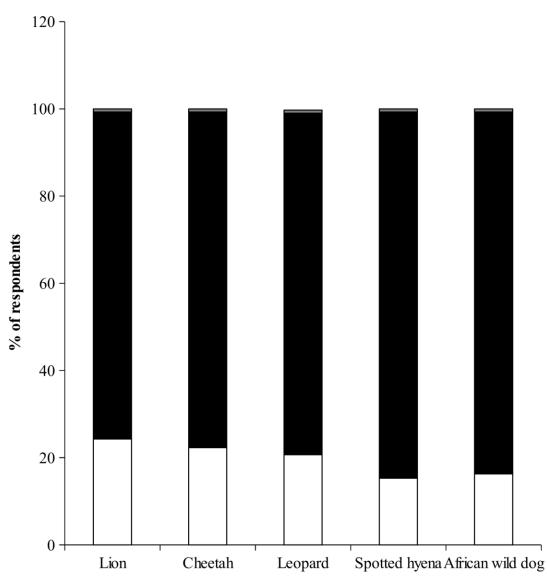
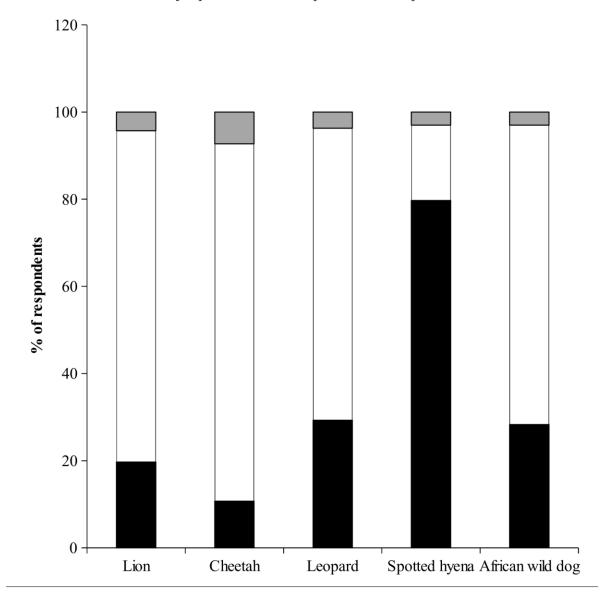


Figure 1



 $\Box$  Like  $\blacksquare$  Dislike  $\blacksquare$  Don't' know

Figure 2



# $\blacksquare$ Major problem $\Box$ Minor problem $\blacksquare$ No problem

Figure 3