Potential for reducing inappropriate antibiotic prescribing in English primary care.

Timo Smieszek^{1,2,*}, Koen B. Pouwels^{1,2,3}, F. Christiaan K. Dolk^{1,3}, David R. M. Smith¹, Susan Hopkins^{4,5}, Mike Sharland⁶, Alastair D. Hay⁷, Michael V. Moore⁸, Julie V. Robotham¹

 ¹Modelling and Economics Unit, National Infection Service, Public Health England, London, UK;
²MRC Centre for Outbreak Analysis and Modelling, Department of Infectious Disease Epidemiology, Imperial College School of Public Health, London, UK; ³PharmacoTherapy, -Epidemiology & -Economics, Department of Pharmacy, University of Groningen, Groningen, The Netherlands;
⁴Antimicrobial Resistance and Stewardship and Healthcare-Associated Infections Programme, Public Health England, London, UK; ⁵Royal Free London NHS Foundation Trust and Public Health England, London, UK; ⁶Paediatric Infectious Diseases Research Group, St George's University of London, London, UK; ⁷Centre for Academic Primary Care, NIHR School for Primary Care Research, Population Health Sciences, Bristol Medical School, University of Bristol, UK; ⁸Academic Unit for Primary Care and Population Sciences, University of Southampton, Southampton, UK

* Corresponding author. Tel: +44 20 8327 6707; E-mail: Timo.Smieszek@phe.gov.uk

Running title: Quantifying inappropriate antibiotic prescribing

Abstract

Objectives: To identify and quantify inappropriate systemic antibiotic prescribing in primary care in England, and ultimately to determine the potential for reduction in prescribing of antibiotics.

Methods: Primary care data from 2013-2015 recorded in The Health Improvement Network (THIN) database were used. Potentially inappropriate prescribing events in the database were identified by (i) comparing prescribing events against treatment guidelines, (ii) comparing actual proportions of consultations resulting in prescription for a set of conditions to the ideal proportions derived from expert opinion, (iii) identifying high prescribers and their number of prescriptions above an age- and body-system-specific benchmark.

Results: Applying the most conservative assumptions, 8.8% of all systemic antibiotic prescriptions in English primary care were identified as inappropriate and in the least conservative scenario, 23.1% of prescriptions were inappropriate. All practices had non-zero reduction potentials, ranging from 6.4% to 43.5% in the middle scenario. The four conditions which contributed most to inappropriate prescribing were sore throat (23.0% of identified inappropriate prescriptions), cough (22.2%), sinusitis (7.6%) and acute otitis media (5.7%). One third of all antibiotic prescriptions were lacking an informative diagnostic code.

Conclusions: This work demonstrates (i) the existence of substantial inappropriate antibiotic prescribing and (ii) poor diagnostic coding in English primary care. All practices (not just the high prescribers) should engage in efforts to improve antimicrobial stewardship. Better diagnostic coding, more precise prescribing guidelines, and a deeper understanding of appropriate long-term uses of antibiotics would allow identification of further reduction potentials.

Introduction

The use of antimicrobial drugs puts evolutionary pressure on both pathogens and commensals, which inevitably results in adaptation through and selection of antimicrobial resistance (AMR)¹ and represents a fundamental challenge to public health. There is a direct link between the magnitude of antimicrobial use and the burden of AMR,² suggesting that more prudent antimicrobial use may decelerate the emergence and subsequent spread of AMR. Nevertheless, global human consumption of antibiotics has increased by over a third since 2000,³ despite mounting consensus that a substantial share of antibiotic use is inappropriate.⁴⁻⁷ Although much of the global rise in human antibiotic underprescribing and lack of access to healthcare can also be found), substantial variation within and between developed countries⁸⁻¹¹ is indicative of antibiotic overuse and, hence, indicative of the potential for safe reductions in antibiotic prescribing in those counties and regions with comparatively high levels of use.

In the UK, the *Review on Antimicrobial Resistance*¹² highlighted the scale and urgency of the AMR threat, prompting the UK Prime Minister's pledge of "halving the inappropriate prescription of antibiotics in humans by 2020".¹³ In order to meet this ambition, England needed to quantify the extent of inappropriate prescribing. Although previous work has identified inappropriate prescribing for selected indications and syndromes in a variety of different countries,¹⁴⁻¹⁷ very few studies have attempted to quantify the totality of inappropriate prescribing in US ambulatory care⁵). Furthermore, it is necessary to quantify the relative contributions of different clinical syndromes and conditions to the overall level of inappropriate prescribing to allow decision makers and clinicians to prioritise reduction efforts.

The goal of this paper is to quantify inappropriate prescribing in English primary care to inform policy in the context of this government ambition. Inappropriate prescribing can involve different types of failings, e.g. prescribing when antibiotic treatment is not or only marginally beneficial, not prescribing an antibiotic when it is necessary, or selecting a suboptimal type of antibiotic¹⁸. This study concentrates exclusively on 'overprescribing' and defines inappropriate prescribing as any antibiotic prescribing that is likely to have marginal, if any patient benefit and be outweighed by the potential risks of prescribing.

This paper is the last in a series of papers on antibiotic use and inappropriate prescribing in primary care in England. Therefore, the findings of the preceding papers – which (i) illustrated the current use of antibiotics in primary care in England,¹⁹ (ii) presented approaches to define inappropriate prescribing,²⁰ (iii) analysed levels of antibiotic prescribing by condition and variation between practices,⁹ and (iv) modelled the influence of comorbidities, steroid prescriptions and consultation rates on practices' variation in antibiotic prescribing¹⁰ – were synthesized. First, guidelines and expert opinion were used to classify antibiotic prescribing as appropriate or inappropriate; second, the proportion of inappropriate prescribing between practices was analysed.

Material and methods

Ethics

The Health Improvement Network (THIN) data were used for this work. The data collection scheme for THIN is approved by the UK Multicentre Research Ethics Committee (reference number:

07H1102103). In accordance with this approval, the study protocol was reviewed and approved by an independent Scientific Review Committee (reference numbers 16THIN071 and 16THIN071-A1).

Data

Data were obtained from THIN, a primary care electronic database that contains anonymised patient, prescribing practice, and consultation data - for details see Dolk *et al.*¹⁹ Systemic antibiotic prescriptions, except anti-tuberculosis and anti-leprosy drugs, recorded during the years 2013-2015 were extracted for all participating English practices that met minimal data quality criteria (see below). These prescriptions were the totality against which reduction potentials were determined.

Practices were excluded from analyses if less than half of their antibiotic prescriptions could be linked with one or more informative diagnostic code(s) (prescription-diagnosis linkage is described in detail in Dolk *et al.*¹⁹), i.e. those practices that generally fail to document the clinical indications underlying their prescriptions. Further, practices were excluded if they were in the lowest decile of annual consultation rates for more than one (out of eleven) conditions included in the expert elicitation,¹⁸ i.e. those with atypically low consultation rates for common conditions (suggesting poor coding habits). Finally, practices were excluded if they had not been contributing to THIN for at least one full year during the study period. Comparisons between included and excluded practices were performed. Of note, inclusion and exclusion criteria for practices and prescriptions differed between the papers of this supplement^{9,10,19,20} and so some results like, e.g., the proportion of prescriptions without linked diagnostic code will also differ.

Approach for classifying appropriateness

The appropriateness of antibiotic prescriptions was determined in a three-step approach. First, prescriptions with a diagnostic code were compared against treatment guidelines.²⁰ Then, estimates from an expert elicitation²⁰ were used to determine appropriateness of additional prescriptions that could not be classified as appropriate or inappropriate using guidelines alone. Finally, for prescriptions covered neither by guidelines nor by the expert elicitation, distributions of prescribing proportions and rates were used to identify practices with very high prescribing and to flag their 'excess prescribing' as potentially inappropriate.

If a prescription was linked with multiple diagnostic codes that (potentially) justify antibiotic prescribing, the diagnostic code most likely to warrant antibiotic prescribing was assumed to underlie the prescription.

Guideline-based classification

Diagnostic codes linked with antibiotic prescriptions¹⁹ were compared with infection treatment guidance / guidelines issued by Public Health England (PHE), the National Institute for Health and Care Excellence (NICE) and professional societies.²⁰ For some codes, guidelines unambiguously indicate whether the use of antibiotics is clearly appropriate (prescribing is always warranted or necessary) or clearly inappropriate (prescribing is never indicated). For many codes, however, guidelines indicate that antibiotics should only be prescribed in certain circumstances (e.g., for upper respiratory tract infection (URTI), antibiotic prescribing is only warranted in the event of specific combinations of symptoms and/or a severe clinical presentation). Since severity markers and combinations of symptoms were mostly unavailable in the THIN dataset, using guidelines to reliably classify these prescriptions was not possible. Finally, in many cases diagnostic codes were missing, or the codes described conditions for which no English guidelines exist. Here, any judgement on

appropriateness based on guidelines was not possible, with the exception of nitrofurantoin being prescribed to men in the absence of a diagnostic code, because nitrofurantoin is only used to treat urinary tract infection (UTI) and antibiotics should always be prescribed to treat male UTI.²¹

Expert-based classification

For a defined list of common conditions that may or may not require antibiotic treatment depending on other factors, an expert elicitation was conducted to generate probability distributions of 'ideal' antibiotic prescribing proportions, i.e. the proportions of patients that should be prescribed systemic antibiotics when presenting to primary care with a given condition (described in detail elsewhere²⁰). For each of these conditions, all consultations were extracted for which patient characteristics matched the case description of the elicitation question. Some questions excluded comorbidities or focused on a specific age group or gender e.g., UTI is more frequent but typically less complicated in women; treatment guidelines for acute otitis media (AOM) are different for young children (described in detail elsewhere⁹). The main rationale for exclusions was to focus on seemingly uncomplicated presentations of conditions, with the exception of acute exacerbations of chronic obstructive pulmonary disease (COPD) and to separate demographic groups for which treatment guidelines differ.

The proportion of consultations that resulted in a systemic antibiotic prescription was calculated for these conditions in each practice included in the analysis. Practice- and condition-specific prescribing proportions were then compared to ideal prescribing proportions derived from the distributions of the pooled expert opinions.^{9,20} Different quantiles of these distributions were used as benchmarks of appropriate prescribing in different scenario analyses (see below). If the measured prescribing proportion of a practice was below the estimate of ideal prescribing for a specific condition, all prescriptions for that condition were deemed appropriate. Conversely, if a practice's prescribing proportion was higher than the expert estimate, then all excess prescribing, i.e., the proportion of all prescriptions above the ideal prescribing benchmark, was deemed inappropriate.

Distribution-based classification

A large proportion of prescriptions were not classifiable based on either guidelines or expert opinion partly due to poor coding. Therefore, differences in prescribing behaviour between practices were used as an additional means by which to identify more cases of suspected overprescribing. All prescriptions that were not covered by either guidelines or expert opinion were stratified by age group (<18, 18-65, >65 years) and body system according to diagnostic code (respiratory tract infection (RTI) including ear, nose and throat (ENT); urogenital; skin and wounds; gastrointestinal; miscellaneous). For each of these groups, all respective consultations were extracted from THIN to establish age group-specific prescribing proportions for these body systems. Age group-specific prescribing rates per practice were also established for prescriptions without a diagnostic code.

Then, different quantiles were determined for all groups as benchmarks, based on practice variation in prescribing (see below). If a practice was prescribing more antibiotics than given by these distribution-based benchmarks, then its excess prescribing was marked as inappropriate. This approach allowed quantification of the contribution of high prescribers to inappropriate prescribing.

Scenario construction

Both the expert- and distribution-based classifications require assumptions about the 'correct' threshold that separates appropriate from inappropriate prescribing. Experts' uncertainty regarding their estimates of ideal prescribing was measured and the distributions of each expert were pooled to

generate average estimates, but no value-free and objectively correct benchmark can be derived from these distributions. The same is true for the benchmarks derived from between-practice variation used in the distribution-based classification, for which no data exists to objectively inform a decision on where overprescribing begins and appropriateness ends.

Three different scenarios will be presented to capture a reasonable range of possible assumptions for these classification approaches. The most conservative scenario uses the third quartile of pooled expert estimates (i.e. the 'most generous' estimates of antibiotic appropriateness from the experts) as benchmarks for the expert-based classification and no distribution-based classification is used; the middle scenario uses the median of the expert-based classification and the third quartile of distribution-based classification (i.e. only the highest 25% of prescribers would be considered to be overprescribing in the distribution-based classification); and the least conservative scenario uses the first quartile of expert-based classification (i.e. the 'strictest' end of the expert opinion distribution) and the median of the distribution-based classification such that those practices prescribing more than 50% of practices were considered to be overprescribing.

Condition- and practice-level analyses

The main analyses present proportions of inappropriate and appropriate prescriptions at an aggregate level (i.e., proportions of *all* prescriptions of all English practices included in the analyses). In addition to these aggregate analyses, contributions of individual conditions to the overall proportion of inappropriate prescriptions are highlighted. Finally, scatter plots relate each included practice's antibiotic prescribing rate to their identified (i) proportion and (ii) rate of inappropriate prescriptions.

Results

Included versus excluded practices

The inclusion criteria were met by 260 out of 349 (74.5%) English practices that contributed to THIN in the study period. The included practices issued 3,740,186 prescriptions (81.8%; all practices: 4,574,373).

The following comparisons between included and excluded practices are based on the year 2013.

Excluded practices tended to be smaller than included practices, with a median of 6943 (IQR: 4498-11698) registered patients (mid-year) versus 10853 (IQR: 7476-15221) registered patients.

Excluded and included practices had similar prescribing rate distributions with medians of 48.5 per 100 practice population (excluded; IQR: 39.6-57.3) and 52.8 (included; IQR: 45.7-62.3) respectively. Also the trimethoprim to trimethoprim and nitrofurantoin ratio and the co-amoxiclav to co-amoxiclav and amoxicillin ratio – both indicators for good prescribing practice; for both the ratios should be low – were similar between excluded and included practices. Medians for trimethoprim were 0.70 (IQR: 0.60-0.74) in excluded and 0.67 (IQR: 0.59-0.73) in included practices. For co-amoxiclav, medians were 0.15 (IQR: 0.10-0.21) in excluded and 0.15 (IQR: 0.10-0.21) in included practices.

Coverage (guideline- and expert-based)

Only 22.6% of all prescriptions could be classified as appropriate or inappropriate: 6.4% were classified based on treatment guidelines and 16.2% were prescriptions for conditions included in the expert elicitation. An additional 33.2% of prescriptions were covered by guidelines, but appropriateness could not be determined because (i) appropriateness depended on often unavailable

patient-specific information (e.g. symptom severity) and (ii) they were not included in the expert elicitation. 11.0% of prescriptions were for conditions not covered by guidelines and not included in the expert elicitation and 33.2% of all prescriptions were not documented well enough to determine appropriateness – i.e., they had either no or only non-specific diagnostic codes. These figures differ slightly from those reported previously²⁰, because here some practices were excluded based on the quality of their coding.

Proportions of appropriate and inappropriate prescriptions

Using the medians of pooled expert opinions²⁰ as benchmarks for ideal prescribing proportions⁹ (as in the middle scenario) in combination with guidelines, 11.3% of all prescriptions were found to be inappropriate and 11.3% were found to be appropriate (Figure 1). The remaining 77.4% could not be directly classified based on guidelines or expert opinion. For the prescriptions that could not be directly classified as either appropriate or inappropriate, the distribution-based approach was used to identify excess prescribing.

Combining all three classification approaches (i.e., guideline-, expert-, and distribution-based), in the least conservative scenario, 23.1% of all prescriptions were classified as inappropriate, in the middle scenario 15.4%, and in the most conservative scenario 8.8% (Figure 2).

Contributions by condition

In the middle scenario, the conditions that contributed most to inappropriate prescribing were sore throat (23.0% of all identified inappropriate prescriptions), cough (22.2%), sinusitis (7.6%), acute otitis media in patients older than 6 months and younger than 18 years (5.7%), urinary tract infections (3.4%), acne (2.1%), impetigo (1.8%), and bronchitis (1.6%). In total, in the middle scenario, more than 60% of all identified inappropriate prescriptions were related to RTI and ENT conditions. In the other scenarios, the relative importance of some conditions shifted, but the ranking of the four most influential conditions remained the same.

Variation in inappropriate prescribing between practices

Practices varied in the proportions of their prescriptions that were determined to be inappropriate. All practices had a non-zero proportion of inappropriate prescriptions. In the least conservative scenario, inappropriate proportions of individual practices' prescribing ranged from 9.5% to 52.9%, in the middle scenario from 6.4% to 43.5%, and in the most conservative scenario from 3.6% to 16.9%.

Figure 3 shows the proportion (Figure 3a) and the rate (Figure 3b) of inappropriate prescriptions by practice, based on guidelines and expert opinion (median values) only. No relationship between practices' antibiotic prescribing rates and their proportions of inappropriate prescriptions was found (Figure 3a), when only considering inappropriateness based on guidelines and expert opinion (excess prescribing identified with the distribution-based approach is, by definition, dependent on the quantity of prescribing, since we defined excess prescribing as the prescribing of practices above a pre-defined threshold; cf. the "distribution-based classification" section within Methods).

Discussion

In all scenarios, inappropriate prescribing in English primary care could be identified, ranging from 8.8% to 23.0% of all prescriptions, while 33.2% of all prescriptions were without an informative diagnostic code and, hence, could not be assessed regarding their appropriateness. Furthermore,

inappropriate prescribing was identified in all included practices, ranging from 3.6% of a practice's prescriptions (minimum of most conservative scenario) to 52.9% (maximum of least conservative scenario). The conditions that contributed the most to inappropriate prescribing were sore throat, cough, sinusitis, and otitis media.

Strengths and limitations

To our knowledge, this is the first attempt to quantify inappropriate prescribing in English primary care, and, globally, is one of only a few attempts to quantify inappropriate prescribing at the national level.

Using guidelines and expert-opinion, only a relatively small percentage (22.6%) of all prescriptions could be classified as either appropriate or inappropriate, although this figure includes the conditions that are believed to contribute most to inappropriate prescribing. In particular, RTI consultations – many of which are covered in our work via guidelines and expert opinion – have repeatedly been proposed as main drivers of overprescribing since RTIs constitute a dominant part of all prescriptions,¹⁹ and, particularly in the case of URTI, only rarely warrant antibiotic use.^{20,22} Nonetheless, a substantial proportion of inappropriate prescribing could not be identified by our approach, in particular because of poor coding and because the expert elicitation was limited to a subset of common conditions and excluded complicated presentations. While potential inappropriate prescribing among unidentified prescriptions is covered by the distribution-based approach (in the middle and least conservative scenarios), this approach is not mechanistic and, hence, thresholds have been set relatively conservatively. Therefore, it is likely that the amount of inappropriate prescribing has been substantially underestimated for conditions not included in the expert elicitation and not unambiguously covered by guidelines.

One quarter of practices had to be excluded from the analysis for data quality reasons and the data quality of the included practices is not ideal. While excluding practices could, in principle, introduce bias, we found that excluded and included practices were reasonably similar regarding three different indicators for antibiotic prescribing quantity and quality (antibiotic prescribing rate, trimethoprim to trimethoprim and nitrofurantoin ratio and co-amoxiclav to co-amoxiclav and amoxicillin ratio). So we think the analysed sample is representative. Deficient coding in the included practices could also have resulted in an underestimation of the denominators of the prescribing proportions (e.g., if prescribers were more likely to enter a diagnostic code when prescribing). As a result, the fraction of inappropriate prescriptions would have been overestimated. However, as discussed elsewhere⁹, the very low prescribing proportions found for some conditions indicates that such a bias, if it exists, is unlikely to have been substantial.

Antibiotic prescribing is not equal to antibiotic consumption because patients do not always fill a prescription and dispensed antibiotics are not always used for the current illness (but may be kept and used for self-medication during another period of illness²³). One reason for the difference between antibiotic prescribing and consumption is delayed (or "back-up") prescribing, a strategy whereby prescribers issue an antibiotic prescription but advise the patient only to fill the prescription and use the antibiotic if symptoms worsen or fail to resolve within a certain period of time. Delayed prescribing has been proven to reduce antibiotic consumption, but its capacity to reduce consumption varies depending on the specific condition, how it is implemented, and other factors.²⁴ There are codes in THIN for delayed prescribing, but prescribers use them very rarely (~1.5‰ of prescriptions) and, hence, it was not possible to estimate the magnitude of delayed prescribing in this setting (previous work found that delayed prescribing was used in 14% of acute sore throat consultations²⁵ and in

13.3% of uncomplicated lower RTI consultations²⁶). Furthermore, it is still unclear how successful delayed prescribing is in reducing antibiotic dispensing²⁷. As a consequence, some proportion of prescriptions that were earmarked as inappropriate may have been delayed prescriptions that were never dispensed or consumed.

This work concentrated on the identification of inappropriate prescribing events among acute and seemingly uncomplicated presentations of a selection of RTIs, UTIs, and skin conditions²⁰. Antibiotic appropriateness in more complex cases, such as in patients receiving repeat prescriptions or having (sometimes multiple) co-morbidities, is very difficult to assess, in part because treatment decisions are influenced by a multitude of patient factors that are poorly captured in THIN. Nevertheless, previous work has shown that a substantial fraction of antibiotics are used in patients who receive antibiotics repeatedly and/or over long periods of time,^{19,28} and a substantial fraction of complex patients are likely to receive inappropriate prescriptions.²⁸ While reducing unnecessary prescriptions in uncomplicated presentations of, in particular, RTI can be seen as 'low-hanging fruit' in terms of reducing antibiotic prescribing, there will be further potential for reductions in patients with comorbidities and in long-term use of antibiotics that could not be assessed in this work.

Our working definition of inappropriateness was limited to unnecessary antibiotic prescriptions. There are other forms of inappropriate prescribing, including inappropriate choice of antibiotic (when prescribing is warranted), inappropriate duration or dose of antibiotic treatment, and the decision not to prescribe when an antibiotic would have been indicated. To avoid the development and spread of AMR, completely avoiding unnecessary antibiotic prescriptions in primary care seems to be the most promising initial strategy. Nonetheless, avoiding suboptimal drug choice, dosage or duration when antibiotic treatment is warranted will also help to decelerate the spread of AMR and mitigate adverse outcomes due to treatment failure. At the same time, minimizing the number of inappropriately withheld treatments is crucial for patient safety and wellbeing (however, in developed countries like England, under-prescribing can be expected to be a relatively rare event²⁹). While we have prioritised identifying unnecessary prescriptions, it will be important to comprehensively study the other aspects of inappropriate prescribing, too.

Implication for reducing inappropriate prescribing

Any target for reducing inappropriate prescribing in England will need to evolve as (i) better primary care data and more-precise guidelines will allow identification of more inappropriate prescribing events; (ii) better diagnostic and prognostic tools help general practitioners and nurses to better distinguish bacterial infections and poor prognosis illness that require antibiotic treatment from other cases;³⁰⁻³² and (iii) the incidence of bacterial infections as well as the prevalence of relevant comorbidities might change over time.³³⁻³⁵

The UK is in the lower half of European countries with respect to outpatient antibiotic use.³⁶ Nonetheless, the levels of prescribing of English practices are high across the board when compared to low-prescribing countries. Furthermore, even low-prescribing countries like Sweden and the Netherlands have recently identified reduction potentials and are aiming to further reduce prescribing of antibiotics in primary care.³⁷⁻³⁹ We found a non-zero proportion of inappropriate prescribing for all practices included in our analysis and, hence, almost all practices in England will have the potential to reduce antibiotic prescribing without withholding prescriptions to patients who truly need antibiotic therapy.

One would expect high-prescribing practices to have higher proportions of inappropriate prescriptions. This was not found in our analyses. While, obviously, absolute numbers of inappropriate prescriptions were higher in high-prescribing practices than in low-prescribing ones (Figure 3b), no association between prescribing rate and relative numbers could be found. This deviation from the expected may have multiple explanations. For example, high prescribers might document symptoms and diagnoses less frequently than low prescribers (a slight positive correlation between prescribing rate and proportion of prescriptions without informative diagnostic code was found; results not shown) and, hence, a larger fraction of their inappropriate prescribing might be hidden among prescriptions without useful diagnostic codes. Further, previous work has found an association between consultation and antibiotic prescribing rates¹⁰ and it has been suggested that generous antibiotic prescribing might encourage patients to consult more often (for, in principle, selflimiting conditions).⁴⁰⁻⁴² As a result, high prescribers might see relatively milder presentations of certain infections and should, ideally, prescribe to a lower proportion of consultations than lowprescribing practices. This work has not been able to prove that high prescribers have relatively more potential for safe reduction of antibiotic prescribing, even though this seems likely (cf. work presented in this supplement, which found that comorbidities do not explain much of the variation in practicelevel prescribing¹⁰).

Finally, we were able to identify conditions and syndromes for which a large volume of inappropriate prescriptions was issued. This allows practitioners and policy to prioritise their efforts in trying to reduce unnecessary prescribing. A particular focus should be on prescriptions for sore throat, cough, and sinusitis.

In conclusion, this work has shown there is potential for reduction in inappropriate antibiotic prescribing of between 8.8% and 23.0% of all prescriptions (relative to 2013-2015) in English primary care, depending on which assumptions were made. The real reduction potential is probably higher and it is important to note that the totality of inappropriate prescribing is a moving target that may change with better data, new scientific insights, and novel diagnostic tools becoming available. All practices included in the analyses had some potential to reduce their antibiotic prescribing, which suggests that currently all English practices can be expected to reduce antibiotic prescribing (without withholding appropriate and necessary prescriptions). For improving future assessment of antibiotic prescribing in primary care, substantially improved documentation of diagnoses and severity is vital. For the period 2013-2015, a third of all prescriptions completely lacked diagnostic information. Immediate versus delayed prescribing should also be clearly distinguished in data.

Acknowledgements

The authors are grateful for the support of a group of subject matter experts who formed a Modelling Oversight Group (MOG) that convened bimonthly to discuss and review this work: Charles Alessi, Eleanor Anderson, Diane Ashiro-Oredope, Chris Butler, Elizabeth Beech, André Charlett, Tim Chadborn, Mary Dixon-Woods, Heather Edmonds, Martin Gulliford, Alastair Hay, Susan Hopkins, Yingfen Hsia, Alan Johnson, Paul Little, Simon de Lusignan, Marion Lyons, Cliodna McNulty, Graham Mitchell, Michael Moore, Puja Myles, Rebecca Owens, Calum Semple, Mike Sharland, Karen Tan. NB: MOG membership does not automatically indicate endorsement of the findings presented here. Further, we thank Sandro Bösch for improving the figures presented in this paper.

Funding

This paper was published as part of a supplement supported and resourced by Public Health England (PHE). Only internal resources were used for this paper.

Transparency declarations

MS, ADH, and MVM are members of the UK Government Advisory Committee on Antimicrobial Prescribing, Resistance and Healthcare Associated Infection (APRHAI), JVR is a co-opted member of APRHAI. All other authors: none to declare.

References

[1] Davies J, Davies D. Origins and Evolution of Antibiotic Resistance. *Microbiol Molec Biol Rev* 2010; **74**: 417-33.

[2] Costelloe C, Metcalf C, Lovering A *et al*. Effects of antibiotic prescribing in primary care on antimicrobial resistance in individual patients: systematic review and meta-analysis. *BMJ* 2010; **340**: c2096.

[3] Van Boeckel TP, Gandra S, Ashok A *et al.* Global antibiotic consumption 2000 to 2010: an analysis of national pharmaceutical sales data. *Lancet Infect Dis* 2014; **14**: 742-50.

[4] Wang J, Wang P, Wang, X *et al.* Use and prescription of antibiotics in primary health care settings in China. *JAMA Intern Med* 2004; **174**: 1914-1920.

[5] Fleming-Dutra KE, Hersh AL, Shapiro DJ *et al.* Prevalence of inappropriate antibiotic prescriptions among US ambulatory care visits, 2010-2011. *JAMA* 2016; **315**: 1864-1873.

[6] Cully M. The politics of antibiotics. Nature 2014; 509: S16-S17.

[7] Shallcross LJ, Davies SC. Antibiotic overuse: a key driver of antimicrobial resistance. *Br J Gen Pract* 2014; **64**: 604-605.

[8] Goossens H, Ferech M, Vander Stichele R *et al*. Outpatient antibiotic use in Europe and association with resistance: a cross-national database study. *Lancet* 2005; **365**: 579-87.

[9] Pouwels KB, Dolk FCK, Smith DRM *et al.* Actual versus 'ideal' antibiotic prescribing for common conditions in English primary care. *J Antimicrob Chemother*. THIS SUPPLEMENT

[10] Pouwels KB, Dolk FCK, Smith DRM *et al.* Explaining variation in antibiotic prescribing between general practices in the UK. *J Antimicrob Chemother*. THIS SUPPLEMENT

[11] Wang KY, Seed P, Schofield P *et al.* Which practices are high antibiotic prescribers? A cross-sectional analysis. *Br J Gen Pract* 2009; **59**: e315–20.

[12] O'Neill J on behalf of the Review on Antimicrobial Resistance. *Tackling drug-resistant infections globally: final report and recommendations*. London: Review on Antimicrobial Resistance, 2016.

[13] Department of Health Media Centre. *UK leading the global fight against drug resistant bugs*. https://healthmedia.blog.gov.uk/2016/05/27/amr/.

[14] Ong DSY, Kuyvenhoven MM, van Dijk L *et al*. Antibiotics for respiratory, ear and urinary tract disorders and consistency among GPs. *J Antimicrob Chemother* 2008; **62**: 587-92.

[15] Akkerman AE, Kuyvenhoven MM, van der Wouden JC *et al.* Analysis of under- and overprescribing of antibiotics in acute otitis media in general practice. *J Antimicrob Chemother* 2005; **56**: 569-74.

[16] Hawker JI, Smith S, Smith GE *et al.* Trends in antibiotic prescribing in primary care for clinical syndromes subject to national recommendations to reduce antibiotic resistance, UK 1995-2011: analysis of a large database of primary care consultations. *J Antimicrob Chemother* 2014; **69**: 3423-30.

[17] Juhasz Z, Benko R, Matuz M *et al.* Treatment of acute cystitis in Hungary: comparison with national guidelines and with disease-specific quality indicators. *Scand J Infect Dis* 2013; **45**: 612-5.

[18] Spivak ES, Cosgrove SE, Srinivasan A. Measuring antimicrobial use: attempts at opening the black box. *Clin Infect Dis* 2016; **63**: 1639-44.

[19] Dolk FCK, Pouwels KB, Smith DRM *et al.* Antibiotics in primary care in England: which antibiotics are prescribed and for which conditions? *J Antimicrob Chemother*. THIS SUPPLEMENT

[20] Smith DRM, Dolk FCK, Pouwels KB *et al.* Defining the appropriateness and inappropriateness of antibiotics prescribing in primary care. *J Antimicrob Chemother*. THIS SUPPLEMENT

[21] Public Health England PHE. *Management of infection: guidance for consultation and adaptation*.

https://www.gov.uk/government/uploads/system/uploads/attachment_data/file/622637/Managing_common_infections.pdf.

[22] National Institute for Health and Care Excellence NICE. *Respiratory tract infections (self-limiting): prescribing antibiotics*. https://www.nice.org.uk/guidance/cg69

[23] Grigoryan L, Burgerhof JGM, Haaijer-Ruskamp FM *et al.* Is self-medication with antibiotics in Europe driven by prescribed use? *J Antimicrob Chemother* 2007; **59**: 152-6.

[24] Spurling GK, Del Mar CB, Dooley L *et al.* Delayed antibiotics for respiratory infections. *Cochrane Database Syst Rev* 2007; **3**: CD004417.

[25] Little P, Stuart B, Hobbs FDR *et al.* Antibiotic prescription strategies for acute sore throat: a prospective observational cohort study. *Lancet Infect Dis* 2014; **14**: 213-19.

[26] Little P, Stuart B, Smith S *et al.* Antibiotic prescription strategies and adverse outcome for uncomplicated lower respiratory tract infections: prospective cough complication cohort (3C) study. *BMJ* 2017; **357**: j2148.

[27] Ryves R, Eyles C, Moore M *et al.* Understanding the delayed prescribing of antibiotics for respiratory tract infection in primary care: a qualitative analysis. *BMJ Open* 2016; **6**: e011882.

[28] Shallcross L, Beckley N, Rait G *et al.* Antibiotic prescribing frequency amongst patients in primary care: a cohort study using electronic health records. *J Antimicrob Chemother* 2017; **72**: 1818-24.

[29] Gulliford MC, Moore MV, Little P *et al.* Safety of reduced antibiotic prescribing for self limiting respiratory tract infections in primary care: cohort study using electronic health records. *BMJ* 2016; **354**: i3410.

[30] Cals JWL, Butler CC, Hopstaken RM *et al.* Effect of point of care testing for C reactive protein and training in communication skills on antibiotic use in lower respiratory tract infections: cluster randomised trial. *BMJ* 2009; **338**:b1374.

[31] Little P, Stuart B, Francis N *et al.* Effects of internet-based training on antibiotic prescribing rates for acute respiratory-tract infections: a multinational, cluster, randomised, factorial, controlled trial. *Lancet* 2013; **382**: 1175-82.

[32] Little P, Hobbs FDR, Moore M *et al.* Clinical score and rapid antigen detection test to guide antibiotic use for sore throats: randomised controlled trial of PRISM (primary care streptococcal management). *BMJ* 2013; **347**: f5806.

[33] Rosello A, Pouwels KB, Domenech de Cellès M *et al.* Seasonality of urinary tract infections in the United Kingdom in different age groups: longitudinal analysis of The Health Improvement Network (THIN). *Epidemiol Infect.* In press.

[34] González ELM, Johansson S, Wallander M *et al.* Trends in the prevalence and incidence of diabetes in the UK: 1996–2005. *J Epidemiol Community Health* 2009; **63**:332-6

[35] Soriano JB, Maier WC, Egger P *et al.* Recent trends in physician diagnosed COPD in women and men in the UK. *Thorax* 2000; **55**:789-94.

[36] Adriaenssens N, Coenen S, Versporten A *et al.* European Surveillance of Antimicrobial Consumption (ESAC): outpatient antibiotic use in Europe (1997-2009). *J Antimicrob Chemother* 2011; **66**: vi3-vi12.

[37] Van den Broek d'Obrenan J, Verheij TJM, Numans ME *et al.* Antibiotic use in Dutch primary care: relation between diagnosis, consultation and treatment. *J Antimicrob Chemother* 2014; **69**: 1701-7.

[38] Ivanovska V, Hek K, Mantel Teeuwisse AK *et al.* Antibiotic prescribing for children in primary care and adherence to treatment guidelines. *J Antimicrob Chemother* 2016; **71**: 1707-14.

[39] Tyrstrup M, van der Velden A, Engstrom S *et al.* Antibiotic prescribing in relation to diagnoses and consultation rates in Belgium, the Netherlands and Sweden: use of European quality indicators. *Scand J Prim Health Care* 2017; **35**: 10-8.

[40] Little P, Gould C, Williamson I *et al.* Re-attendance and complications in a randomized trial of prescribing strategies for sore throat: the medicalising effect of prescribing antibiotics. *BMJ* 1997; **315**: 350-2.

[41] Ashworth M, Latinovic R, Charlton J *et al.* Why has antibiotic prescribing for respiratory illness declines in primary care? A longitudinal study using the General Practice Research Database. *J Public Health* 2004; **26**: 268-74.

[42] Gulliford M, Latinovic R, Charlton J *et al.* Selective decrease in consultations and antibiotic prescribing for acure respiratory tract infection in UK primary care up to 2006. *J Public Health* 2009; **31**: 512-20.




Figure 1. Proportions of appropriate, inappropriate, and indeterminate systemic antibiotic prescriptions as identified using treatment guidelines and expert opinion (medians of experts' pooled distribution).

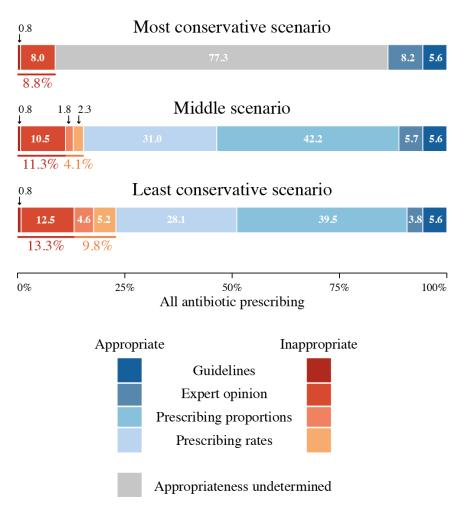


Figure 2. Proportions of inappropriate and appropriate antibiotic prescription in three scenarios: least conservative, middle, and most conservative. Appropriateness was determined using treatment guidelines, expert opinion of ideal prescribing proportions for defined conditions, and by identifying 'excess' prescribing based on unusually high prescribing proportions and rates.

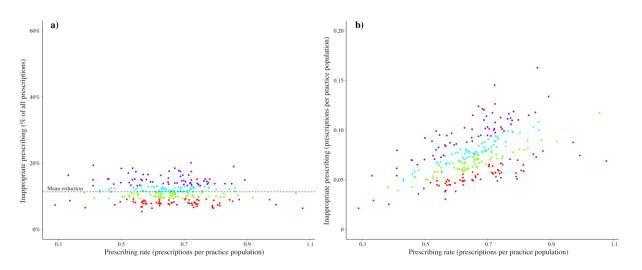


Figure 3. Prescribing rates of English practices versus their inappropriate prescribing (based on guidelines and expert opinion – medians – only). Subfigure a: inappropriate prescribing as percent of the totality of a practice's prescriptions; subfigure b: inappropriate prescriptions per practice population (mid-year). Purple: practices in the highest inappropriate prescribing quartile; turquoise: practices between median and third quartile; green: practices between first quartile and median; red: lowest quartile.