PROCEEDINGS OF SPIE

SPIEDigitalLibrary.org/conference-proceedings-of-spie

STROBE-X: a probe-class mission for x-ray spectroscopy and timing on timescales from microseconds to years

Paul S. Ray, Zaven Arzoumanian, Søren Brandt, Eric Burns, Deepto Chakrabarty, et al.

Paul S. Ray, Zaven Arzoumanian, Søren Brandt, Eric Burns, Deepto Chakrabarty, Marco Feroci, Keith C. Gendreau, Olivier Gevin, Margarita Hernanz, Peter Jenke, Steven Kenyon, José Luis Gálvez, Thomas J. Maccarone, Takashi Okajima, Ronald A. Remillard, Stéphane Schanne, Chris Tenzer, Andrea Vacchi, Colleen A. Wilson-Hodge, Berend Winter, Silvia Zane, David R. Ballantyne, Enrico Bozzo, Laura W. Brenneman, Edward Cackett, Alessandra De Rosa, Adam Goldstein, Dieter H. Hartmann, Michael McDonald, Abigail L. Stevens, John A. Tomsick, Anna L. Watts, Kent S. Wood, Abderahmen Zoghbi, "STROBE-X: a probe-class mission for x-ray spectroscopy and timing on timescales from microseconds to years," Proc. SPIE 10699, Space Telescopes and Instrumentation 2018: Ultraviolet to Gamma Ray, 1069919 (6 July 2018); doi: 10.1117/12.2312257



Event: SPIE Astronomical Telescopes + Instrumentation, 2018, Austin, Texas, United States

STROBE-X: A probe-class mission for X-ray spectroscopy and timing on timescales from microseconds to years

Paul S. Ray^a, Zaven Arzoumanian^b, Søren Brandt^c, Eric Burns^b, Deepto Chakrabarty^d, Marco Feroci^{e,f}, Keith C. Gendreau^b, Olivier Gevin^g, Margarita Hernanz^h, Peter Jenkeⁱ, Steven Kenyon^b, José Luis Gálvez^h, Thomas J. Maccarone^j, Takashi Okajima^b, Ronald A. Remillard^d, Stéphane Schanne^g, Chris Tenzer^k, Andrea Vacchi^l, Colleen A. Wilson-Hodge^m, Berend Winterⁿ, Silvia Zaneⁿ, David R. Ballantyne^o, Enrico Bozzo^p, Laura W. Brenneman^q, Edward Cackett^r, Alessandra De Rosa^e, Adam Goldstein^s, Dieter H. Hartmann^t, Michael McDonald^d, Abigail L. Stevens^u, John A. Tomsick^v, Anna L. Watts^w, Kent S. Wood^x, Abderahmen Zoghbi^y, and the STROBE-X Science Working Group^z

^aU.S. Naval Research Laboratory, Washington, DC, USA
 ^bNASA Goddard Space Flight Center, Greenbelt, MD, USA
 ^cNational Space Institute, Technical University of Denmark, Denmark
 ^dMIT Kavli Institute for Astrophysics and Space Research, Cambridge, MA, USA
 ^eIAPS/INAF, Rome, Italy

fINFN/Roma Tor Vergata, Rome, Italy gCEA Paris-Saclay, DRF/IRFU, Gif sur Yvette, France

^hInstitute of Space Sciences (ICE, CSIC) and IEEC, Bellaterra (Barcelona), Spain ⁱUniversity of Alabama in Huntsville, Huntsville, AL, USA

^jDepartment of Physics & Astronomy, Texas Tech University, Lubbock TX, USA ^kIAAT, University of Tuebingen, Germany

¹Univ. of Udine & INFN/Trieste, Italy

^mAstrophysics Branch, NASA Marshall Space Flight Center, Huntsville, AL, USA
 ⁿMullard Space Science Laboratory, University College London, Dorking, Surrey, UK
 ^oCenter for Relativistic Astrophysics, Georgia Institute of Technology, Atlanta, GA, USA
 ^pDepartment of Astronomy, University of Geneva, Versoix, Switzerland
 ^qSmithsonian Astrophysical Observatory, Cambridge, MA, USA

Department of Physics & Astronomy, Wayne State University, Detroit, MI, USA Science and Technology Institute, USRA, Huntsville, AL, USA

^tDepartment of Physics & Astronomy, Clemson University, Clemson, SC, USA

^uDepartment of Physics & Astronomy, Michigan State University, East Lansing, MI, USA

^vSpace Sciences Laboratory, University of California, Berkeley, CA, USA

^wAnton Pappalsola Institute for Astronomy, University of Amsterdam, The Netherlands

WAnton Pannekoek Institute for Astronomy, University of Amsterdam, The Netherlands
*Praxis, Inc, Arlington, VA, USA

^yDepartment of Astronomy, University of Michigan, Ann Arbor, MI, USA ^zhttps://gammaray.nsstc.nasa.gov/Strobe-X

Send correspondence to P.S.R, E-mail: paul.ray@nrl.navy.mil

ABSTRACT

We describe the Spectroscopic Time-Resolving Observatory for Broadband Energy X-rays (STROBE-X), a probeclass mission concept that will provide an unprecedented view of the X-ray sky, performing timing and spectroscopy over both a broad energy band (0.2–30 keV) and a wide range of timescales from microseconds to years. STROBE-X comprises two narrow-field instruments and a wide field monitor. The soft or low-energy band (0.2–12 keV) is covered by an array of lightweight optics (3-m focal length) that concentrate incident photons onto small solid-state detectors with CCD-level (85–175 eV) energy resolution, 100 ns time resolution, and low background rates. This technology has been fully developed for NICER and will be scaled up to take advantage of the longer focal length of STROBE-X. The higher-energy band (2–30 keV) is covered by large-area, collimated silicon drift detectors that were developed for the European LOFT mission concept. Each instrument will provide an order of magnitude improvement in effective area over its predecessor (NICER in the soft band and RXTE in the hard band). Finally, STROBE-X offers a sensitive wide-field monitor (WFM), both to act as a trigger for pointed observations of X-ray transients and also to provide high duty-cycle, high time-resolution, and high spectral-resolution monitoring of the variable X-ray sky. The WFM will boast approximately 20 times the sensitivity of the RXTE All-Sky Monitor, enabling multi-wavelength and multi-messenger investigations with a large instantaneous field of view. This mission concept will be presented to the 2020 Decadal Survey for consideration.

Keywords: X-ray, STROBE-X, silicon drift detectors, neutron stars, black holes, collimators

1. INTRODUCTION

High-throughput timing and spectroscopy in the X-ray band is an extremely powerful technique for probing the physics and astrophysics of energetic sources throughout the Universe, ranging from nearby stars and compact objects in our Galaxy to supermassive black holes and cosmic explosions at high redshift. The power of this technique was amply demonstrated by the highly successful Rossi X-ray Timing Explorer (RXTE) mission, which operated from 1995 to 2012. RXTE employed gas proportional counter detectors and covered the X-ray band above 2 keV. Since then, the development of large area silicon drift detectors (SDDs) and micropore X-ray collimators has enabled large area instruments that are much smaller and lighter per unit area. This technology was developed extensively for the European Large Observatory for X-ray Timing (LOFT) mission during a multi-year assessment phase study as part the ESA M3 process. Simultaneously in the U.S., lightweight X-ray concentrators paired with small SDDs were developed and deployed on the NICER mission, demonstrating that similar advances were possible in the soft band (0.2–12 keV, with effective area peaking around 1.5 keV).

Here we present the Spectroscopic Time-Resolving Observatory for Broadband Energy X-rays (STROBE-X), which brings these two technologies together into a uniquely powerful observatory that has over an order of magnitude more effective area than NICER in the soft band and RXTE in the hard band. This combination allows simultaneous measurements of thermal and non-thermal emission processes and precise characterization of the relationship between the two, and it also enables the effects of absorption to be clearly separated from continuum emission. A third instrument monitors the X-ray sky over a range of timescales that will both trigger observations by the pointed instruments and be a powerful instrument for discovering and characterizing rare transients on its own. In the following sections, we describe the science drivers, the designs of each of the three instruments, and the mission design resulting from our studies in the NASA/GSFC Integrated Design Center (IDC).

2. SCIENCE DRIVERS

The STROBE-X mission includes a versatile set of instruments optimized for fast timing and broadband, time-resolved spectroscopy of compact objects. The key science drivers are threefold: (1) measuring the spin distribution of accreting black holes, (2) understanding the equation of state of dense matter, and (3) exploring the properties of the precursors and electromagnetic counterparts of gravitational wave sources. A wide range of additional science is also enabled by STROBE-X's unique combination of instruments, from studies of the inner solar system to the high redshift Universe. Herein we outline the key science cases, with particular attention given to probing the counterparts of gravitational wave sources, as this area of study has expanded rapidly in the past two years.

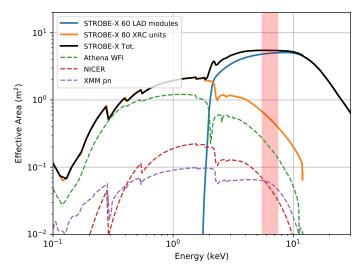


Figure 1. Effective area of the STROBE-X pointed instruments (solid curves), compared to some previous and planned missions (dashed curves). STROBE-X has the largest area over its entire bandpass. The Fe-K line region near 6.4 keV is denoted by the pink band.

2.1 Key goals

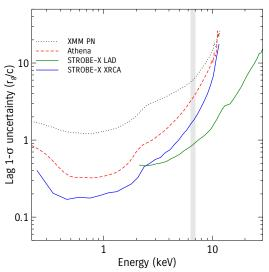
2.1.1 Black Hole Spins

There are strong astrophysical motivations for measuring black hole (BH) spins. A slowly-rotating accreting BH can only reach the maximal spin allowed in general relativity by doubling its mass.¹ Understanding the spin distribution of stellar-mass BHs (where such growth is unlikely) thus yields essential information on the BH formation process, and hence on the evolution of massive stars and the supernova mechanism.^{2,3} A comparison of the birth spin rates to the distribution of BH spins at the ends of their binary phase constrained via gravitational wave measurements^{4,5} is of special interest. In the case of supermassive BHs in active galactic nuclei (AGN), the distribution of spins encodes many epochs of growth via gas accretion and mergers with other BHs, thereby offering an intriguing probe of galaxy formation and evolution (see, e.g., Ref. 6).

STROBE-X is designed to probe the spins of BHs in several different ways. At the present time, BH spins are usually estimated either through spectral fitting of the accretion disk thermal continuum (e.g., Refs. 7–10) or by modeling the relativistic smearing of the reflection spectrum of the accretion disk (e.g., Refs. 11–13). These methods can be applied using integrated spectra with modest count rates, though both methods require that the BH is actively accreting, either from the surrounding gas (in an AGN) or from a binary companion (in an X-ray binary, or XRB).

Although current spectroscopic and timing measurements have resulted in tens of published spin values for stellar-mass BHs in XRBs and their supermassive counterparts in AGN over the past decade, systematic uncertainties related to both the instruments and models used hamper our ability to draw conclusions from this sample (e.g., Refs. 12, 14–16). STROBE-X's ability to simultaneously use different diagnostics to measure BH spin will allow us to overcome systematic uncertainties linked to spectral modeling in AGN studies.

In the case of XRBs with higher count rates and more rapid variability, spin measurements will be possible with seconds, rather than hours of data, making it possible to determine whether the model parameters are stable as sources vary. The use of relativistic reverberation mapping, which currently is strongly count-rate limited for XRBs, will provide an additional check on the reflection models by verifying that the time delays of different emission components compared to the continuum emission originate in different regions (namely the corona and disk), as expected for the combination of estimated spin and mass.¹⁷ Figure 2 illustrates the capabilities of STROBE-X for measuring reverberation lags.



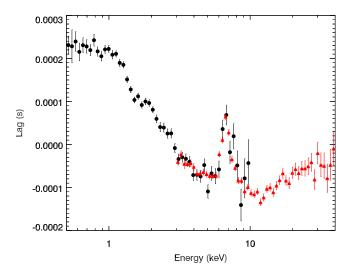


Figure 2. Sensitivity of STROBE-X for reverberation mapping. Left: STROBE-X (solid curves) compared with other satellites (dotted curves) for an AGN black hole, assuming a 2 mCrab source, 100 ks exposure, and a $10^6 M_{\odot}$ black hole. STROBE-X is more sensitive over the entire bandpass. The Fe-K line region near 6.4 keV is denoted by the grey band. Right: A simulated 1 ks STROBE-X observation of the XRB black hole GX 339-4 showing 1–10 Hz reverberation lags (XRCA shown as black circles, LAD as red triangles), with parameters following those of Ref. 18. The LAD lag precision at the Fe-K line is about 20 μ s per spectral bin in a 1 ks observation, significantly better than 1 R_g/c (a gravitational radius crossing time) for a $10 M_{\odot}$ black hole.

High frequency quasi-periodic oscillations (HFQPOs) will provide a complementary approach to estimating BH spins. The observed HFQPOs are often found to exist in 3:2 frequency ratios. Under a given assumption about the mechanism for producing the QPOs, they can be used to place tight constraints on the BH spins (e.g., Ref. 19), but at the present time the results from HFQPO modeling, thermal continuum fitting and the reflection fitting method are not in universal agreement with one another, so it is vital to collect new and better data to understand the systematics in the methods. It is also important to note that reliable measurements of supermassive BH spins have so far only been achieved with the reflection fitting method, whereas thermal continuum fitting, HFQPO modeling and reflection fitting have all yielded spin constraints in stellar-mass BHs. Cross-calibrating these techniques on XRBs will therefore prove broadly beneficial, yielding greater confidence that the measured supermassive BH spins are accurate.

2.1.2 Neutron Star Equation of State

Densities in the cores of neutron stars can reach up to ten times that of normal nuclear matter. In addition to nucleonic matter in conditions of extreme neutron richness, neutron stars may contain stable states of strange matter, either bound in the form of hyperons or in the form of deconfined quarks. Neutron stars are unique laboratories for the study of strong and weak force physics in cold, ultradense matter (see Ref. 20 for a recent review).

STROBE-X will deploy several techniques to study the equation of state (EOS) of ultradense matter in neutron stars. The pulse profile modelling that can be done for a few pulsars with NICER (sufficient to provide a proof of concept²¹) will be feasible for around 20 pulsars with STROBE-X (see Figure 3). By sampling more neutron stars, we can study the EOS across a wider range of central densities, mapping the EOS more fully and probing with finer resolution any potential phase transitions. STROBE-X can achieve this because its large collecting area enables us to apply the pulse profile technique to burst oscillation sources, which require long observation times to gather sufficient pulsed photons. Burst oscillation sources are particularly useful: they have the most rapid spin rates of all the target sources (so that the relativistic effects exploited are larger); and have a well-understood beaming function.²² The larger area also enables us to target pulsations from accretion-powered pulsars, and thermally-emitting pulsars that are too faint for NICER. The ability to target different source

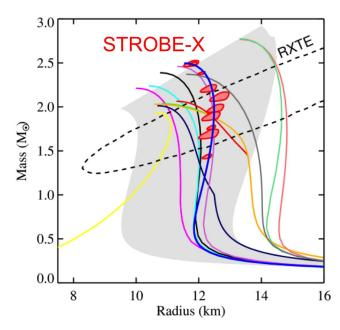


Figure 3. Simulated neutron star mass-radius constraints obtained with STROBE-X. The red ellipses illustrate how 5% measurements of M and R from many neutron stars, as expected from STROBE-X, will map out the full M-R relation and thus tightly constrain the ultradense matter equation of state (EOS). The current NICER mission will only measure ~ 4 neutron stars. An earlier RXTE constraint is also shown. The M-R curve for the "true" EOS (blue in this example) must be consistent with all observations. The other colored curves are M-R relations for other representative EOS models, and the grey band shows the range of EOS models based on chiral effective field theory.

classes is very important, since it allows us to cross-check techniques (several stars have two different types of pulsations), compare different source populations, and hence identify and combat any model systematics. This is a huge advance on *NICER*, which targets a single source class with a single type of pulsation.

The large area of STROBE-X will also deliver unprecedented sensitivity for measuring neutron star spin via the detection of accretion-powered pulsations and burst oscillations. EOS models are associated with a certain maximum spin rate (break-up), and the discovery of a neutron star with a spin rate of ~ 1 kHz or above would provide a very clean constraint on the EOS (the only model dependency being the assumption that GR is correct). Transient, short-lived and weak pulsations could all be targeted. At present the sample of accreting neutron stars with measured spins is small, and we have found pulsations all the way down to the sensitivity limit (see Ref. 22).

2.1.3 Gravitational Wave Source Progenitors and Counterparts

STROBE-X will provide a vital electromagnetic (EM) complement to all classes of gravitational wave studies. In the high-frequency (LIGO/VIRGO third generation) bands, the WFM on STROBE-X would instantly provide positions accurate enough for ground-based spectroscopy with integral field units for the subset of sources which are either beamed toward Earth or within about 40 Mpc. With the ground-based gravitational-wave community discussing trade-offs on the localization capability to deepen the detection horizon for third-generation instruments (e.g., Einstein Telescope, Cosmic Explorer), the prompt and precise localization of X-ray transient counterparts to compact binary mergers will be crucial. Current estimates indicate that the binary neutron star detection rate by LIGO/Virgo will be $\lesssim 10/\text{year}$ for the next few years, and because some fraction of those may not have prompt EM signals, uncertainties related to the emission physics of short duration gamma-ray bursts will likely remain. Indeed, the detection of GW170817 has raised the question about the nature of the EM emission—an off-axis structured relativistic jet or a trans-relativistic shock breakout—and there remains a considerable amount of uncertainty about the emission mechanism, jet physics, and range of properties of such mergers. As shown in Figure 4, STROBE-X will have the capability to detect ~ 10 short duration gamma-ray

bursts (compact binary mergers) per year, contributing to a larger statistical sample that can answer these questions.

Another outstanding question is whether binary neutron star mergers immediately coalesce into a black hole or if there is a short-lived compact object, such as a magnetar, that exists before such a collapse. For nearby mergers, STROBE-X will be able to detect such a short-lived object if it radiates soft X-rays or, alternatively, place constraining upper limits on such radiation. In addition to detecting binary neutron star mergers, gravitational-wave detectors are searching for merging neutron star-black hole systems, which might also be progenitors to some gamma-ray bursts. The expected detection rate is $\lesssim O(1)$ /year with current technology, though there are some expected sensitivity improvements to high-mass-ratio systems in third-generation detectors, so this will be a promising discovery space for STROBE-X.

For continuous wave sources (i.e., neutron stars with deformations leading to quadrupole moments – e.g., Ref. 25), the LIGO positional precision for detections should be ~ 10 arcsec. The strongest candidates for continuous gravitational wave sources should be fast-spinning young pulsars which tend to have the highest X-ray luminosities, or active accretors; the STROBE-X/XRCA is uniquely suited to detecting X-ray periodicities from these objects.

Looking forward, we can anticipate some overlap in time between LISA and STROBE-X. Under conditions that will be met a small, but nontrivial fraction of the time, 26 LISA will obtain positions accurate to 10 square degrees and with redshifts accurate to a few percent \sim 1 month before the mergers of supermassive black holes. This will, in turn, allow searching for the counterparts with the Wide Field Monitor, and then after detection, with quick follow-up with XRCA.

The STROBE-X/WFM will be a unique instrument for finding merging supermassive black holes in a higher mass range than the one over which LISA is sensitive. The detected sources are expected to be highly obscured, meaning that hard X-rays and radio are the best bands in which to study them.²⁷ Strong quasi-periodic oscillations, along with near-Eddington accretion, are also expected from double black holes as they merge²⁸,²⁹ which would be detectable out to redshift $z \sim 0.6$ (where the mergers may be detectable in gravitational waves after the X-ray emission via their ringdowns;³⁰ with the WFM, and, if one knew where to look, to redshift $z \sim 10$ with the XRCA.

2.1.4 Gamma-ray Bursts and Supernovae

In addition to gravitational wave counterpart searches, STROBE-X will also dramatically enhance more traditional studies of gamma-ray bursts (GRBs) and supernovae, matching and exceeding the capabilities of the Swift/BAT. The STROBE-X/WFM is similar to the BeppoSax Wide Field Camera but with a much larger field of view. The population of relatively faint and soft GRBs called X-ray flashes (XRFs) has not been studied since the BeppoSax mission ended in 2002, due to the lack of wide-field, medium-energy X-ray instruments. XRFs are still not well-understood, and may be normal GRBs viewed off axis or at high redshift, or they could be baryon-loaded "dirty fireballs". As shown in Figure 4, the WFM is expected to detect more than 10 XRFs per year, most of them bright enough to perform detailed spectroscopy, which may help illuminate their relationship to canonical GRBs. Additionally, the arcminute localization of the WFM will allow sufficiently precise positions to be sent immediately to the ground, facilitating optical/infrared spectroscopic follow-up using integral field units, which are expected to be commonplace on large ground-based telescopes by the 2030s. The automated repointing capability of STROBE-X will allow XRCA spectra for the late prompt emission for fortuitously located GRBs, and the early afterglows for most of them.

Given its soft energy band, in principle the WFM detection efficiency for short/hard GRBs is expected to be rather low, with a detection rate of about 10 events/year (Figure 4). However, based on HETE-II and Swift/BAT measurements, there is evidence that at least a fraction of short GRBs show a weak soft extended emission following the first hard spike. The unprecedented combination of soft energy band, wide field of view and sensitivity of the WFM compared to previous and present GRB monitors, will allow it to detect tens of short GRBs per year through their soft extended emission, thus providing an additional channel for the detection and localization of events produced by NS-NS and NS-BH mergers.

Furthermore, X-ray spectroscopy of GRBs and early afterglows in the energy range where abundant metals have atomic lines and edges can help in a variety of ways. Redshifts may be potentially obtained with prompt

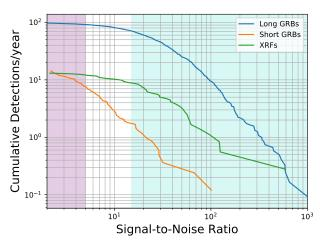


Figure 4. The expected cumulative onboard detection rate of canonical gamma-ray bursts (GRBs) and X-ray flashes (XRFs) by the STROBE-X/WFM. It will detect ~ 100 long duration GRBs, ~ 7 short duration GRBs, and ~ 12 XRFs onboard per year. The onboard detection rate of long GRBs exceeds that of the Swift/BAT, while the short GRB detection rate is comparable. A unique capability is the downlink of event data to the ground for the WFM, enabling sub-threshold searches to double the number of short GRB detections (purple shading). The detection rate of XRFs exceeds that of previous instruments and is a particular science focus for the WFM. The blue shading shows the region of signal-to-noise where high-fidelity spectroscopy can be performed in the prompt X-ray for these sources.

emission; this was done previously with $BeppoSAX^{32}$ but it could be done more frequently, precisely, and reliably with the higher spectral resolution of the WFM. Furthermore, searches for emission and absorption lines with the XRCA in the early afterglows could yield a host of information about the nature and environment of GRBs. 33 The latter case has so far yielded only statistically marginal results, but could be pursued dramatically better with XRCA than with past instruments.

For supernovae, STROBE-X has the potential to be revolutionary. Supernova shock breakouts should be visible to a distance of about 20 Mpc, and a few of these events are expected per year if the 2008 event in NGC 2770³⁴ is taken as a template. The hard X-ray emission is the hottest and earliest signature of shock breakout. Recently, an X-ray transient associated with a type Ic supernova at 60 Mpc would have been bright enough for several days for the WFM to detect, and may be a first example of an X-ray orphan afterglow. STROBE-X will discover similar events earlier relative to other proposed instruments (e.g., optical missions) that can also discover these shock breakouts, and its large instantaneous field of view will allow STROBE-X to discover the nearest of these events, offering unprecedented diagnostic tools. For example, shock breakout arrival times can be compared with the arrival times of neutrinos and gravitational waves to reveal the passage of blast waves through the envelopes of massive stars in their final moments. A full understanding of core-collapse supernovae has not yet been reached, and full multi-messenger data sets of these events in the local Universe will generate breakthroughs at this frontier.

The advances made in the arenas of gravitational wave and neutrino detection have broadened our portfolio from multi-wavelengths to multi-messenger, and time-domain astronomy is poised to create a new golden era of astrophysics. Probing early cosmic star formation with high-redshift GRBs, and exploring the dynamic physics of supernovae in the local Universe will be the focus of instruments that can respond to transients, probe their emission on the shortest timescales directly and provide precise locations and fast characterization to ground and space based observatories ready for follow-up. As demonstrated with missions such as *Swift* and *Fermi*, wide field-of-view and fast response are key elements of missions exploiting the era of time domain astronomy. STROBE-X offers unique capabilities that combines all-sky monitoring, sensitivity, rapid slewing and high time resolution, which by themselves and in combination with synergies with other observatories, will greatly advance our knowledge of transient phenomena such as GRBs, supernovae, shock breakouts, tidal disruption events, and others — as we briefly discuss in the next section.

2.2 Ancillary science capabilities

In addition to the core science goals envisioned for *STROBE-X*, the mission has unique capabilities to contribute to a wide variety of other scientific fields.

2.2.1 An All-Sky Medium-Energy X-ray Survey

STROBE-X would also complete an all-sky survey in the medium-energy X-rays that would surpass the current standard, the RXTE Slew Survey. The STROBE-X survey would also fill in the gaps in the RXTE survey's coverage and, importantly, would improve the spectral resolution of that survey by a factor of ~ 5 . In addition to providing sensitivity to highly obscured Galactic sources of moderate brightness, this survey would exceed the sensitivity of eROSITA to Compton-thick AGN by taking advantage of STROBE-X's superior collecting area, identifying the Compton-thick AGN using their very high equivalent width iron emission lines. Furthermore, it would allow the discovery of the highest power, highest redshift blazars, as these objects would be detected by the STROBE-X/WFM but not by Swift/BAT in the same way that $z \sim 4$ blazars are detectable by Swift/BAT but not by Fermi/LAT.³⁶

2.2.2 Accretion Flows and Accretion-Ejection Physics

STROBE-X will probe the nature of accretion and how relativistic jets are ejected from actively accreting systems. We will achieve a greater level of detail in detected quasi-periodic oscillations, and our studies of the "noise" components of power spectra of XRBs can help us understand both power spectra and QPOs and use them to probe accretion geometry. Supermassive black hole mass estimates made from AGN power spectra³⁷ will be made at a variety of inclination angles, and can hence be used to tie together the masses from masers and those from reverberation mapping.

In addition, the broadband spectroscopic capabilities of STROBE-X will elucidate many aspects of AGN accretion disks, such as the origin of the so-called 'soft excess'. This emission consists of an excess above the main power-law at energies < 1 keV, and the origin of the radiation remains mysterious, even three decades after its discovery. Two compelling models for the excess in unobscured AGNs are a 'warm' corona³⁸ that may be between the accretion disk and the hot corona producing the X-ray power-law, and highly blurred relativistic reflection from a high density disk that naturally produces a strong soft excess. 39,40 The spectra predicted by these two models are almost identical between 1 and 10 keV, but the broadband spectra and high sensitivity of STROBE-X will easily be able to distinguish the two models in ≈ 20 ks for a bright AGN. The short exposure time needed to make these measurements means that STROBE-X can quickly measure soft-excesses and, even more importantly, their variability in multiple AGN. Moreover, the broad bandpass produced by the combination of data from the XRCA and LAD will yield measurements of the high-energy cutoff and subsequent hot coronal parameters (such as optical depth and electron temperature) in a fraction of the exposure time currently needed by NuSTAR. This opens up the unique possibility of examining relationships between, e.g., the 'hot' and 'warm' coronas in many AGN. Such an investigation could only be performed by STROBE-X and will be crucial to understanding the flow of accretion energy through the disk and the putative two-phase corona into the observed X-ray spectrum.

The fast broadband spectroscopy provided by STROBE-X will open new avenues for studying accretion physics far beyond the capabilities of prior missions. For example, Type I X-ray bursts are nuclear explosions on the surfaces of accreting neutron stars that last less than a minute, but are expected to strongly interact with the surrounding accretion disk. 41,42 STROBE-X time-resolved spectroscopy of a Type I X-ray burst will be able to use X-ray reflection signatures to map out the response of the accretion disk to the burst in real time. 43 As these bursts occur several times a day all over the sky, STROBE-X will be able to provide a never-before-seen view of the dynamics of accretion disks.

STROBE-X data collected in conjunction with data from other facilities can be used for multi-wavelength timing which can help illuminate the details of the disk-jet connection ⁴⁴. ⁴⁵ Jetted tidal disruption events (TDEs) can be discovered with STROBE-X, ⁴⁶ and the details of the accretion flows in TDEs can be accurately characterized.

2.2.3 Abundance Measurements from High-Throughput Spectroscopy

For a variety of classes of extended objects, the XRCA will provide spectra of unprecedented signal-to-noise. These include supernova remnants in the Magellanic Clouds (to allow classification of the type of supernova based on remnant abundances), comets and planets (to understand their composition and the composition of the solar wind as they interact through solar wind charge exchange and scattering), and low-redshift compact groups of galaxies (to understand chemical evolution in these environments).

2.2.4 Stellar evolution

STROBE-X will make key contributions to our understanding of the highest and lowest mass stars. At the high-mass end, STROBE-X will probe the stellar remnant mass distribution, addressing the question of whether there is a gap between the most massive neutron stars and the least massive black holes⁴⁷⁴⁸ by dramatically growing the sample of XRBs with the WFM. This instrument has greater sensitivity than previous wide-field X-ray monitors, paired with a hard enough response to be sensitive to highly obscured objects in the Galactic plane. STROBE-X can also be used to understand the spin evolution of neutron stars as they accrete.⁴⁹ The XRCA has the potential to detect pulsations from white dwarfs during the supersoft phases of their nova outbursts, potentially helping to reveal whether white dwarfs in CVs and symbiotic systems rotate fast enough to account for some of the spread in the observed nickel masses of Type Ia supernovae.

At the low-mass end of the spectrum, *STROBE-X* will provide a unique sensitivity to extreme stellar coronal flaring, with detection via the WFM.⁵⁰ Characterization of the spectra of the flares using the fast slewing capability will revolutionize our understanding of extreme stellar flares.

2.2.5 Fundamental Physics

STROBE-X is also poised to contribute to our knowledge of fundamental physics in multiple ways. Its observations of long-duration nuclear bursts, especially given its capability to obtain XRCA and LAD data on the tail ends of these bursts, will provide empirical constraints on the properties of nuclear reactions of proton-rich isotopes, which is one of the central unanswered questions in nuclear physics.⁵¹ STROBE-X will also bring a unique perspective to the search for dark matter, providing one of the few viable means of discovering axions through their interactions with strong magnetic fields.⁵²

3. INSTRUMENTS

The STROBE-X instrument suite has a strong heritage from the NICER mission in the U.S. and the LOFT mission concept that has been under study for many years in Europe. The team has created detailed designs and prepared thorough cost estimates during a study at the NASA/GSFC Instrument Design Lab (IDL) in 2017 November and December. A major result of this study was the division of the primary instrument into four identical "quadrants," each with a composite optical bench for the XRCA and a deployable panel for the LAD. This design has several advantages: Firstly, integration and test flow is simplified, can incorporate parallelism, is reduced in cost, and requires smaller facilities than if the instruments were a monolithic unit. Second, system reliability is improved because of the modularity that allows any one quadrant to fail without bringing the observatory capabilities below the science requirements. Finally, the composite optical bench has reduced mass, increased stiffness and a reduced coefficient of thermal expansion relative to earlier aluminum structural designs. We describe the individual instruments in the sections below.

3.1 X-ray Concentrator Array (XRCA)

STROBE-X covers the soft X-ray (0.2–12 keV) band with the XRCA instrument, a modular collection of identical X-ray "concentrator" (XRC) units that leverage the successful design and development efforts associated with GSFC's X-ray Advanced Concepts Testbed (XACT) sounding-rocket payload⁵³ and the NICER mission of opportunity. Fight-like builds of the XACT and XACT and XACT are pictured in Fig. 6 (left).

A concentrator is a high-throughput optic that is optimized for collecting photons from a point-like (less than ~ 2 arcmin in extent) source over a large geometric area and delivering them onto small detectors. With reduced detector size, particle interactions that mimic cosmic X-ray detections are minimized, reducing background by orders of magnitude.

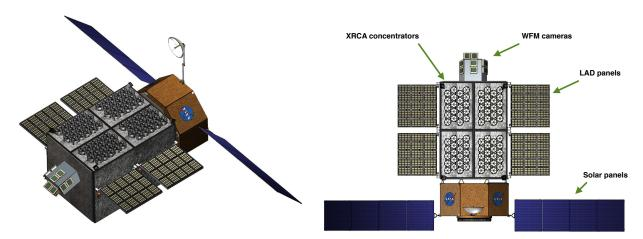


Figure 5. Detailed design renderings of the STROBE-X mission from the NASA/GSFC Instrument Design Laboratory (IDL) and Mission Design Laboratory (MDL).





Figure 6. Optics and detector technology for STROBE-X/XRCA. Left: X-ray concentrators from XACT (larger) and NICER (smaller). STROBE-X would use optics very similar to XACT, so no new technology development is required. Right: Si drift detectors from NICER, which meet all the requirements for STROBE-X.

The design of the XRCA's concentrators benefits from technological heritage and manufacturing experience spanning decades of X-ray astronomy missions, including BBXRT, the SXS sounding-rocket payload, ASCA, Suzaku, InFocus, Hitomi, and NICER. These optics focus X-rays using grazing-incidence reflections. The individual optical elements are nested aluminum-foil shells that are inexpensive to fabricate and provide high reflectivity in soft X-rays by virtue of a smooth ($\sim 5 \,\text{Å}$ roughness) replicated gold surface. The diameters and paraboloidal figures of the shells are chosen so that graze angles do not exceed approximately 2° .

As implemented on XACT and NICER, XRCs depart from the GSFC imaging optics of earlier missions in two ways that enhance their throughput and point-spread function (PSF) performance, with no added risk. First, they are formed to have paraboloidal figure instead of conical approximations, an enhancement that significantly improves their PSF and vignetting characteristics, with the attendant benefit of reduced background as detector apertures can be made smaller. Second, because imaging is not a requirement, concentrators eliminate the secondary mirrors that are needed for true imaging optics. Thus, 1) they only suffer reflection inefficiencies once, resulting in enhanced effective area; 2) the number of optical elements required is half that of an imaging configuration, resulting in substantial cost and schedule savings; and 3) with no need to align primary and secondary optics, integration is significantly simplified.

The STROBE-X XRCA is four quadrants of 20 identical concentrator units each (i.e. 80 units total), which are scaled-up versions of the 56 NICER X-ray Timing Instrument concentrators. Each XRC has a focal length of 3.0 m, with a set of 107 nested foil shells spanning a range of diameters between 3 cm and 28 cm. The foils are held in place by a spoked-wheel (or "spider") structure with mount points that are used to adjust the XRC alignment in tip and tilt.

The STROBE-X XRC design retains approximately the same focal ratio as NICER's optics, so that ~ 2 arcmin on-axis focal spots are again achieved, while the longer STROBE-X focal length enhances throughput at energies above 2.5 keV. Detectors will be masked with apertures corresponding to a 4 arcmin diameter FOV, to fully capture the PSF while minimizing diffuse sky background focused into the aperture.

In its baseline configuration, the STROBE-X XRCA adopts NICER's silicon-drift detectors (SDDs) and readout electronics. Within these SDDs, a radial electric field guides ionization charge clouds from a large (25 mm²) area to a central low-capacitance readout anode; the resulting charge pulse is amplified and shaped to enable measurement of its height and the time at which it triggers digitization and further processing. Built-in thermoelectric coolers (TECs) maintain each detector at -55° C to minimize thermal electron noise. The STROBE-X SDDs offer CCD-like energy resolution, 85 to 175 eV FWHM over the 0.2–10 keV range. They also enable very precise photon detection time-stamping, well under 100 ns RMS. The detectors are thick enough to provide $\sim 50\%$ quantum efficiency at 15 keV, and are packaged with an aluminized thin-film window that offers good transparency to photon energies as low as 0.2 keV while maintaining a hermetic seal.

The XRCA detector architecture consists of analog electronics including a charge-sensitive preamplifier integrated within the SDD assemblies, and power, TEC control, and digital electronics that communicate X-ray event data (arrival time, photon energy, and event quality) to the observatory's command and data-handling system for multiple detectors—e.g., groups of eight—simultaneously. The XRCA is capable of supporting high photon count rates by virtue of both its modularity and the fast readout characteristics of the individual SDD channels: even with the seven-fold increase in collecting area of a single STROBE-X XRC relative to NICER, an SDD module built to NICER specifications would not be affected by pile-up for incident fluxes below 2 crab, and this performance can be improved further with modest changes to the readout electronics.

3.2 Large Area Detector (LAD)

The Large Area Detector (LAD) is a large-area, collimated instrument, operating in the 2–30 keV nominal energy range. The instrument is based on the technologies of the large-area Silicon Drift Detectors (SDD) and capillary plate collimators, enabling several square meters to be deployed in space within reasonable mass, volume and power budgets. The concept and design of the LAD instrument is based on the same instrument proposed as part of the scientific payload of the LOFT mission concept. 57,58

The LAD's unprecedented collecting area is achieved through a modular and intrinsically highly redundant design. Each LAD Module hosts a set of 4×4 detectors with their front-end electronics and 4×4 collimators, supported by two grid-like frames. The back-side of the Module hosts the Module Back-End Electronics

Table 1. Parameters for the LAD and XRCA instruments

Large Area Detector (LAD)		
Number of Modules	60	
Eff. Area per Module (cm^2)	850	
Effective Area (cm^2 @ 10 keV)	51,000	
Energy Range	2–30 keV	
Detector	SDD (segmented large-area)	
Background Rate (mcrab)	13	
Background Rate (c/s)	1,486	
Energy Resolution	200 – 300 eV FWHM	
Collimator	1° FWHM	
Time Resolution	10 μs	
Count Rate on Crab (2-30 keV)	114,300	
Telem Rate on 100 mcrab (kbps)	167	

X-ray Concentrator Array (XRCA)		
Number of XRC units	80	
Eff. Area per XRCU	272	
Effective Area (cm^2 @ 1.5 keV)	21,760	
Energy Range	0.2-12 keV	
Detector	SDD (single pixel)	
Background Rate (c/s)	2.2	
Energy Resolution	85 – 175 eV FWHM	
Collimator	4 arcmin FWHM	
Time Resolution	100 ns	
Count Rate on Crab (0.2-10 keV)	147,920	
Bits per event, raw	70	
Telem Rate on 100 mcrab (kbps)	597	

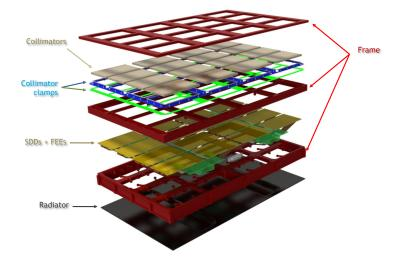


Figure 7. An exploded view of the STROBE-X/LAD module frame design, based on the design for the ESA LOFT mission concept.

(MBEE). It controls SDDs, FEEs and Power Supply Unit (PSU), reads-out the FEE digitized events, generates housekeeping and ratemeters, formats and time-stamps each event and transmits it to the Panel Back End Electronics (PBEE). A 300 μ m Pb back-shield and a 2 mm Al radiator complete the Module structure, with the tasks of reducing the background events and dissipating heat from Module box, respectively. An exploded view of the LAD Module and its components is shown in Figure 7.

The LAD Modules are organized in 4 large Panels, deployable from each of the STROBE-X quadrants (see Fig. 5). The total effective area is about $5m^2$ at 8 keV. Each of the LAD Panels hosts 15 (5 \times 3) Modules, for a total of 60 Modules or 960 detectors, and a PBEE, for a total of 4 PBEEs, in charge of interfacing the 15 Modules to the central Instrument Control Unit (ICU). The main parameters of the LAD are listed in Table 1.

The design of such a large instrument is feasible thanks to the detector technology of the large-area Silicon Drift Detectors (SDDs,⁵⁹), developed for the ALICE/LHC experiment at CERN⁶⁰ and later optimized for the detection of photons to be used on LOFT,⁶¹ with typical size of 11×7 cm² and 450 μ m thickness. The key properties of the Si drift detectors are their capability to read-out a large photon collecting area with a small set of low-capacitance (thus low-noise) anodes and their very low mass (\sim 1 kg m⁻²). The working principle is shown in Figure 8: the cloud of electrons generated by the interaction of an X-ray photon is drifted towards the read-out anodes, driven by a constant electric field sustained by a progressively decreasing negative voltage

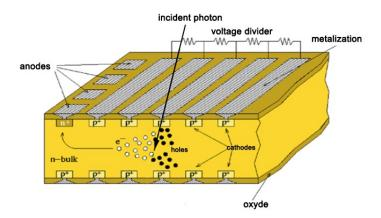


Figure 8. Working principle of the Si drift detector used for the STROBE-X/LAD (see text for details).

applied to a series of cathodes, down to the anodes at ~ 0 V. The diffusion in Si causes the electron cloud to expand during the drift. The charge distribution over the collecting anodes depends on the absorption point in the detector. The maximum drift time of $\sim 7~\mu s$, which is the highest detector contribution to the uncertainty in the determination of the arrival time of the photon. Each LAD detector is segmented in two halves, with 2 series of 112 read-out anodes (with 970 μm pitch) at two edges and the highest voltage along its symmetry axis.

The high-density anodes of the detector require a read-out system based on ASICs. The requirement on the energy resolution implies that low-noise and low-power ASICs are needed (17 e⁻ rms noise with 650 μ Wchannel). The read-out of each LAD SDD detector is performed by 8 full-custom 32-channel ASICs inherited from the IDeF-X HD development, 62 with A/D conversion carried out by one 16-channel OWB-1 ASIC. 63 The dynamic range of the read-out electronics is required to record events with energy up to 80 keV. The events in the nominal energy range (2–30 keV) are transmitted with 60 eV energy binning, while those in the expanded energy range, 30-80 keV, are transmitted with reduced energy information (2 keV bins) as they will be used to study only the timing properties of bright/hard events (e.g., gamma-ray bursts, magnetar flares) from outside the field of view, through the collimator structure. Despite detecting as many as 120,000 counts per second from the Crab, the segmentation into 960 detectors and 215,000 electronics channels means that the rate on the individual channel is very low even for very bright sources, removing any pile-up or dead-time issues. To maintain good energy resolution throughout the mission lifetime, the detectors need to be cooled to reduce the leakage current. To keep the energy resolution below 300 eV at end-of-life, the detector temperature must be kept below -30° C. Operating at higher temperatures is allowable, but the energy resolution will be degraded. Passive cooling is to be used, given the large size of the instrument.

Taking full advantage of the compact detector design requires a similarly compact collimator design. This is provided by the capillary plate technology. In the LAD geometry, the capillary plate is a 5 mm thick sheet of lead-glass (>40% Pb mass fraction) with same size as the SDD detector, with round micro-pores 83 μ m in diameter, limiting the field of view (FoV) to 0.95° (full width at half maximum). The open area ratio of the device is 75%. The thermal and optical design is then completed by an additional optical filter, composed by a thin (1 μ m thickness) Kapton foil coated with >100 nm aluminium. This guarantees 10⁻⁶ filtering on IR/Visible/UV light, while transmitting >90% at 2 keV and above.

3.3 Wide Field Monitor (WFM)

The Wide Field Monitor (WFM) is a coded mask instrument consisting of four pairs of identical cameras, with position sensitive detectors in the (2–50) keV energy range. The same Silicon Drift Detectors (SDDs) of the LAD are used, with a modified geometry to get better spatial resolution. These detectors provide accurate positions in one direction but only coarse positional information in the other one (1.5D). Pairs of two orthogonal cameras are used to obtain precise two-dimensional (2D) source positions (see Fig. 9, left). The design of the WFM is

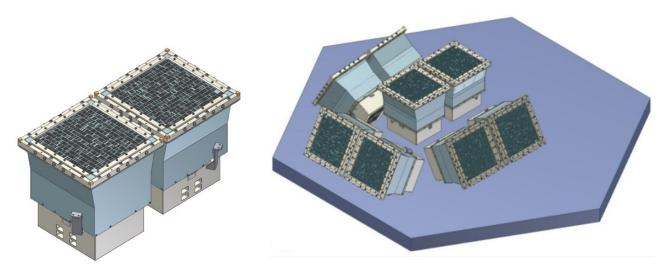


Figure 9. The STROBE-X/WFM instrument. Left: A WFM camera pair. Right: The WFM assembly with four camera pairs.

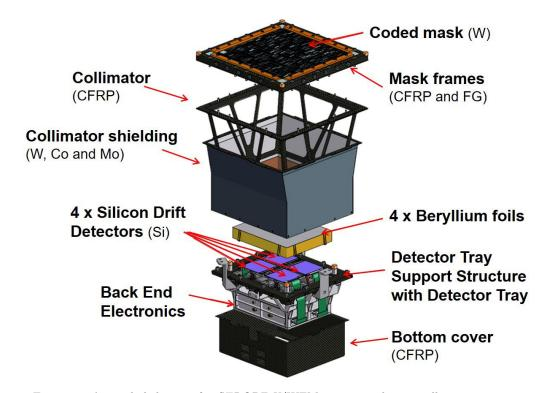


Figure 10. An exploded view of a STROBE-X/WFM camera, indicating all its components.

modular, so that there is no need to put the two cameras of each camera pair together. The concept and design of the WFM is inherited from the LOFT WFM instrument.^{57,64}

The effective field of view (FoV) of each camera pair is about $70^{\circ} \times 70^{\circ}$ ($30^{\circ} \times 30^{\circ}$ fully illuminated, $90^{\circ} \times 90^{\circ}$ at zero response). A set of four camera pairs is foreseen, with three pairs forming an arc covering 180° along the the sky band accessible to the LAD and XRCA, and the fourth pair aimed to monitor the anti-Sun direction (see Fig. 9, right).

Each camera includes a detector tray with four Silicon Drift Detectors, four Front-End Electronics, four Be

Table 2. Parameters for the WFM instrument and the overall STROBE-X Mission

Wide-Field Monitor (WFM)	
# of Camera Pairs	4
FOV/Camera Pair	70° × 70° FWHM
Eff. Area/Camera Pair	364 cm^2
Optics	1.5-D coded mask
Energy Range	2-50 keV
Energy Resolution	300 eV FWHM
Detector	SDD (1.5D)
Sensitivity (1 s)	600 mcrab
Sensitivity (1 day)	2 mcrab
Sky Coverage (sr)	4.12
Angular Resolution	4.3 arcmin
Position Accuracy	1 arcmin
Telemetry Rate (kpbs)	140

STROBE-X Mission		
Instrument Mass (kg)	2,706	
Spacecraft Bus Mass (kg)	1,737	
Propellant (kg)	555	
Total Mass (kg)	4,998	
Orbit	LEO, 550 km altitude	
Launcher	Falcon 9 FT	
Launcher Capacity to LEO (kg)	5130 kg to 10° inclination	
Instrument Power (W)	1,918	
Spacecraft Power (W)	1,223	
Attitude Control	3-axis stabilized, slew 15°/min	
Solar Avoidance	< 45 deg	
Data Gen/Orbit (raw, Gb)	5.2	
Duration	5+ years	

windows, one Back End Electronics assembly, a Collimator and a Coded Mask with a Thermal Blanket, as shown in Fig. 10. In addition, two Instrument Control Units (ICUs), in cold redundancy, are required.

The WFM SDDs, ASICs and Front End Electronics are similar to those of the LAD, except that the SDD anode pitch is reduced (145 μ m versus 970 μ m) to improve spatial resolution. There is a higher number of ASICs per SDD: 28× IDeF-X HD ASICs, with smaller pitch, and 2× OWB-1 ASICs. Also the PSU (Power Supply Unit) and the Back End Electronics are similar to those for the LAD, but with the BEE providing additional capability to determine photon positions. The ICU controls the eight cameras independently, interfaces with the Power Distribution Unit, and performs on board location of bright transient events in real time.

A beryllium window above the SDDs, 25 μ m thick, is needed to prevent impacts of micro-meteorites and small orbital debris particles (see Fig. 10).

The coded mask of each WFM camera is made of tungsten, with an area of 260×260 mm² and a thickness of $150~\mu m$. The mask pattern consists of 1040×16 open/closed elements, with a mask pitch of $250~\mu m \times 14$ mm. The dimensions of the open elements are $250~\mu m \times 16.4$ mm, with 2.4 mm spacing between the elements in the coarse resolution direction for mechanical reasons. The nominal open fraction of the mask is 25%. The detector-mask distance is 202.9 mm. The corresponding angular resolution (FWHM) for the on-axis viewing direction is equal to the ratio of the mask pitch to the detector to mask distance: 4.24 arcmin in the high-resolution direction and 4.6 degrees in the coarse resolution direction. The mask must be flat, or at least maintain its shape, to $\pm 50~\mu$ m over its entire surface across its full operational temperature range. This is the main reason why a Sun shield is required for the WFM. The design of the mask frame also helps to fulfill this requirement.

The collimator supports the mask frame and protects the detector zone from X-rays coming from outside. It is made of a 3 mm thick open Carbon Fiber Reinforced Plastic (CFRP) structure, covered by a shield with the following structure: a 1mm thick CFRP layer outside covered by a 150 μ m Tungsten foil, and inside covered by Cu and Mo 50 μ m thick foils. Cu and Mo are included for in-flight calibration purposes (see Fig. 10).

The BEE box is located at the bottom of the camera. It includes the BEE board and the power supply unit. It is protected by a CFRP cover. The ICU includes the WFM Data Handling Unit, with mass memory and the Power Distribution Unit; there is a main and a redundant unit, in separate boxes.

4. MISSION

The overall mission concept is that of an agile X-ray observatory in low-Earth orbit, similar to previous missions like *RXTE* and *Swift*. A study in 2018 April at the NASA/GSFC Mission Design Lab (MDL) developed the spacecraft bus design and other aspects of the mission, as described below.

4.1 Launch and Orbit

The LAD detectors are sensitive to non-ionizing energy losses from radiation exposure (which causes increased leakage current), so minimizing the time spent in the South Atlantic Anomaly (SAA) by going to as low an orbital inclination as possible is desirable. We evaluated STROBE-X using the performance parameters provided by SpaceX via NASA Launch Services for a Falcon 9 launch vehicle, assuming an expendable first stage. The mass that can be put into a 600 km circular orbit is a very strong function of the desired inclination, with a capacity of 5130 kg to 10° inclination and 7730 kg to 15° inclination. We thus plan for a 550 km altitude circular orbit at an inclination of 10° . If additional mass margin is needed, a small inclination increase can easily allow the launcher to accommodate that. And, if an equatorial launch site becomes available from SpaceX or as a European contribution, then STROBE-X could avoid the SAA entirely, which would increase efficiency and reduce the cooling requirements on the LAD.

4.2 Propulsion

Avoiding a propulsion system altogether would be desirable from a cost and complexity perspective. However, there are three reasons that one could be necessary: (1) if the casualty probability from an uncontrolled reentry exceeds 10^{-4} , (2) if reboosting is required to achieve the goal of 10-year orbital lifetime, or (3) if a maneuver capability is needed to avoid orbital debris collisions. While none of these are formally required, we have taken the conservative approach and included a propulsion system capable of all three.

4.3 Pointing and Attitude Control

STROBE-X must be able to slew rapidly over the full sky outside of the 45° Sun avoidance region in order to follow transients, make monitoring observations, and respond rapidly to targets of opportunity. The minimum required slew rate is 5°/minute, with a goal of 15°/minute. While the minimum rate could be achieved with conventional reaction wheels, this would be inefficient for short observations and delay getting to fast transients. We thus chose to use Honeywell M50 control moment gyroscopes* (CMGs) for attitude control. These are somewhat more expensive than reaction wheels but allow us to reach our 15°/minute goal, and are at high TRL. CMGs have somewhat larger jitter than reaction wheels, which can be an issue for high-resolution imaging instruments, but STROBE-X's instruments only require arcminute-scale stability.

Attitude knowledge is provided by star trackers and coarse Sun sensors and momentum unloading is accomplished with magnetic torquers.

Most maneuvers are planned on the ground and uploaded as time tagged commands, but the spacecraft also has the ability to perform an autonomous repoint based on a message from the WFM processor, which can be programmed to trigger on specific transients, like GRBs and superbursts.

4.4 Telemetry and Data Rates

We use TDRSS Ka band downlink via a high gain antenna to achieve 300 Mbps. This enables downlink of an estimated 540 Gb/day average. A key driver for telemetry capacity is the ability to observe bright sources with full energy and time resolution. Table 1 shows telemetry rates for the LAD and XRCA, assuming they are observing a typical 100 mcrab source, resulting in an easily accommodated telemetry rate of of 5.2 Gb/orbit. To estimate the telemetry capacity needed to accommodate full resolution observations of bright sources and to allow more extended-time observations of bright sources to be downlinked over several orbits, we assumed that the two STROBE-X pointed instruments are observing a 1 mcrab source 25% of the time, a 500 mcrab source 50% of the time, a 5 Crab source 5% of the time, and background 20% of the time, with 15 minutes per orbit in SAA for an entire day, resulting in 540 Gb/day. This high telemetry capacity enables STROBE-X to downlink all events all the time, including for very bright sources, and all events for the WFM. This capability is an important enhancement relative to the LOFT mission concept.

TDRSS S-band Multiple Access through a pair of omnidirectional antennas allows broadcasting of burst and transient alerts to the ground in less than 10 seconds as well as rapid commanding from the ground in response

 $^{{\}rm *https://aerocontent.honeywell.com/aero/common/documents/myaerospacecatalog-documents/M50_Control_Moment_Gyroscope.pdf}$

to a TOO request. The burst and transient alerts will be rapidly followed by localizations and quick look light curves, similar to *Swift* and *Fermi*/GBM. These S-band antennas can also communicate with ground stations for contingencies and launch and early orbit operations.

4.5 Cost and Schedule

To be considered as a candidate Probe class mission, NASA requires that the total lifecycle mission cost estimate (Phases A–F) be less than \$1B in FY 2018 dollars. NASA has provided guidance that: (1) \$150M should be held for launch costs, (2) unencumbered cost reserves should be 25% of Phases A/B/C/D costs, (3) cost assumptions should be for unmodified Class B missions, (4) assume a Phase A start date of 2023 October 1. The IDL and MDL studies provided detailed cost estimates for the instruments, spacecraft bus, ground systems, integration and test, and downlink costs, using a combination of parametric and grass roots costing. To that, we have added standard percentage "wraps" for WBS items like Project Management, Systems Engineering, Safety and Mission Assurance, Science, and Education and Public Outreach. For mission operations, we found that the wrap was a significant underestimate compared to NASA guidance and historical precedent from missions like Fermi, so we increased it to \$15M/year for the prime mission. This process resulted in a total cost estimate comfortably below the Probe class cost cap, with over 10% margin (above and beyond the mandated 25% reserves), giving us very high confidence that this mission can be executed as a Probe. We note that this cost estimate is very conservative in that it assumes all costs are borne by NASA. In reality, there would surely be a significant contribution from Europe that would reduce the cost to NASA.

For the mission schedule, we followed the NASA guidance for Probe class missions being proposed to the 2020 Decadal Survey and used a Phase A start date of 2023 October 1. Based on this, we constructed a detailed construction, integration and test plan, including 8 months of funded schedule reserve, giving an estimated launch date of 2031 January 1.

ACKNOWLEDGMENTS

The STROBE-X mission concept study is funded by NASA. The Italian authors acknowledge support from ASI, under agreement ASI-INAF n.2017-14-H.O, INAF and INFN. The Spanish authors acknowledge support from MINECO grant ESP2017-82674-R and FEDER funds. ALW acknowledges support from ERC Starting Grant 639217.

We gratefully acknowledge the superb engineering teams at the NASA/GSFC Instrument Design Lab and Mission Design Lab for their important contributions to the *STROBE-X* technical concept. We thank Lorenzo Amati and Giulia Stratta for useful discussions.

REFERENCES

- [1] Bardeen, J. M., "Kerr Metric Black Holes," Nature 226, 64–65 (Apr. 1970).
- [2] Miller, J. M., Miller, M. C., and Reynolds, C. S., "The Angular Momenta of Neutron Stars and Black Holes as a Window on Supernovae," *Astrophys. J.* **731**, L5 (Apr. 2011).
- [3] Fragos, T. and McClintock, J. E., "The Origin of Black Hole Spin in Galactic Low-Mass X-ray Binaries," *Astrophys. J.* **800**, 17 (Feb. 2015).
- [4] Abbott, B. P. et al., "Observation of Gravitational Waves from a Binary Black Hole Merger," *Phys. Rev. Lett.* **116**, 061102 (Feb. 2016).
- [5] Farr, W. M., Stevenson, S., Miller, M. C., Mandel, I., Farr, B., and Vecchio, A., "Distinguishing spin-aligned and isotropic black hole populations with gravitational waves," *Nature* **548**, 426–429 (Aug. 2017).
- [6] Berti, E. and Volonteri, M., "Cosmological Black Hole Spin Evolution by Mergers and Accretion," Astrophys. J. 684, 822–828 (Sept. 2008).
- [7] Remillard, R. A. and McClintock, J. E., "X-Ray Properties of Black-Hole Binaries," Ann. Rev. Astron. & Astrophys. 44, 49–92 (Sept. 2006).
- [8] Shafee, R., McClintock, J. E., Narayan, R., Davis, S. W., Li, L.-X., and Remillard, R. A., "Estimating the Spin of Stellar-Mass Black Holes by Spectral Fitting of the X-Ray Continuum," *Astrophys. J.* **636**, L113–L116 (Jan. 2006).

- [9] Steiner, J. F., McClintock, J. E., Remillard, R. A., Narayan, R., and Gou, L., "Measuring Black Hole Spin Via the X-Ray Continuum-Fitting Method: Beyond the Thermal Dominant State," Astrophys. J. 701, L83–L86 (Aug. 2009).
- [10] McClintock, J. E., Narayan, R., Davis, S. W., Gou, L., Kulkarni, A., Orosz, J. A., Penna, R. F., Remillard, R. A., and Steiner, J. F., "Measuring the spins of accreting black holes," *Classical and Quantum Gravity* 28, 114009 (June 2011).
- [11] Brenneman, L. W. and Reynolds, C. S., "Constraining Black Hole Spin via X-Ray Spectroscopy," Astrophys. J. 652, 1028–1043 (Dec. 2006).
- [12] Reynolds, C. S., "Measuring Black Hole Spin Using X-Ray Reflection Spectroscopy," Space Sci. Rev. 183, 277–294 (Sept. 2014).
- [13] García, J. A., Steiner, J. F., McClintock, J. E., Remillard, R. A., Grinberg, V., and Dauser, T., "X-Ray Reflection Spectroscopy of the Black Hole GX 339–4: Exploring the Hard State with Unprecedented Sensitivity," *Astrophys. J.* 813, 84 (Nov. 2015).
- [14] Brenneman, L., [Measuring the Angular Momentum of Supermassive Black Holes], Springer-Verlag, New York (2013).
- [15] Choudhury, K., García, J. A., Steiner, J. F., and Bambi, C., "Testing the Performance and Accuracy of the RELXILL Model for the Relativistic X-Ray Reflection from Accretion Disks," *Astrophys. J.* **851**, 57 (Dec. 2017).
- [16] Taylor, C. and Reynolds, C. S., "Exploring the Effects of Disk Thickness on the Black Hole Reflection Spectrum," Astrophys. J. 855, 120 (Mar. 2018).
- [17] Uttley, P., Cackett, E. M., Fabian, A. C., Kara, E., and Wilkins, D. R., "X-ray reverberation around accreting black holes," *Astron. & Astrophys. Rev.* 22, 72 (Aug. 2014).
- [18] Uttley, P., Wilkinson, T., Cassatella, P., Wilms, J., Pottschmidt, K., Hanke, M., and Böck, M., "The causal connection between disc and power-law variability in hard state black hole X-ray binaries," *Mon. Not. Royal Astron. Soc.* 414, L60–L64 (June 2011).
- [19] Motta, S. E., Belloni, T. M., Stella, L., Muñoz-Darias, T., and Fender, R., "Precise mass and spin measurements for a stellar-mass black hole through X-ray timing: the case of GRO J1655-40," Mon. Not. Royal Astron. Soc. 437, 2554–2565 (Jan. 2014).
- [20] Oertel, M., Hempel, M., Klähn, T., and Typel, S., "Equations of state for supernovae and compact stars," Reviews of Modern Physics 89, 015007 (Jan. 2017).
- [21] Bogdanov, S., "The Nearest Millisecond Pulsar Revisited with XMM-Newton: Improved Mass-radius Constraints for PSR J0437-4715," Astrophys. J. **762**, 96 (Jan. 2013).
- [22] Watts, A. L., Andersson, N., Chakrabarty, D., Feroci, M., Hebeler, K., Israel, G., Lamb, F. K., Miller, M. C., Morsink, S., Özel, F., Patruno, A., Poutanen, J., Psaltis, D., Schwenk, A., Steiner, A. W., Stella, L., Tolos, L., and van der Klis, M., "Colloquium: Measuring the neutron star equation of state using x-ray timing," Reviews of Modern Physics 88, 021001 (Apr. 2016).
- [23] Lattimer, J. M. and Prakash, M., "Neutron Star Structure and the Equation of State," Astrophys. J. 550, 426–442 (Mar. 2001).
- [24] Hebeler, K., Lattimer, J. M., Pethick, C. J., and Schwenk, A., "Equation of State and Neutron Star Properties Constrained by Nuclear Physics and Observation," Astrophys. J. 773, 11 (Aug. 2013).
- [25] Owen, B. J., Lindblom, L., Cutler, C., Schutz, B. F., Vecchio, A., and Andersson, N., "Gravitational waves from hot young rapidly rotating neutron stars," *Phys. Rev. D* 58, 084020 (Oct. 1998).
- [26] Lang, R. N. and Hughes, S. A., "Localizing Coalescing Massive Black Hole Binaries with Gravitational Waves," Astrophys. J. 677, 1184–1200 (Apr. 2008).
- [27] Blecha, L., Snyder, G. F., Satyapal, S., and Ellison, S. L., "The power of infrared AGN selection in mergers: a theoretical study," *Mon. Not. Royal Astron. Soc.* (May 2018).
- [28] Tang, Y., Haiman, Z., and MacFadyen, A., "The late inspiral of supermassive black hole binaries with circumbinary gas discs in the LISA band," Mon. Not. Royal Astron. Soc. 476, 2249–2257 (May 2018).
- [29] Bowen, D. B., Mewes, V., Campanelli, M., Noble, S. C., Krolik, J. H., and Zilhão, M., "Quasi-periodic Behavior of Mini-disks in Binary Black Holes Approaching Merger," *Astrophys. J.* **853**, L17 (Jan. 2018).

- [30] Rhook, K. J. and Wyithe, J. S. B., "Realistic event rates for detection of supermassive black hole coalescence by LISA," *Mon. Not. Royal Astron. Soc.* **361**, 1145–1152 (Aug. 2005).
- [31] Dermer, C. D., Chiang, J., and Böttcher, M., "Fireball Loading and the Blast-Wave Model of Gamma-Ray Bursts," *Astrophys. J.* **513**, 656–668 (Mar. 1999).
- [32] Amati, L. et al., "Discovery of a Transient Absorption Edge in the X-ray Spectrum of GRB 990705," Science 290, 953–955 (Nov. 2000).
- [33] Lazzati, D., Ramirez-Ruiz, E., and Rees, M. J., "Soft X-Ray Emission Lines in the Early Afterglow of Gamma-Ray Bursts," Astrophys. J. 572, L57–L60 (June 2002).
- [34] Soderberg, A. M. et al., "An extremely luminous X-ray outburst at the birth of a supernova," *Nature* **453**, 469–474 (May 2008).
- [35] Rivera Sandoval, L. E. and Maccarone, T., "Swift follow-up observations of the optical transient AT2018cow/ATLAS18qqn," *The Astronomer's Telegram* 11737 (June 2018).
- [36] Ghisellini, G., Tagliaferri, G., Foschini, L., Ghirlanda, G., Tavecchio, F., Della Ceca, R., Haardt, F., Volonteri, M., and Gehrels, N., "High-redshift Fermi blazars," Mon. Not. Royal Astron. Soc. 411, 901–914 (Feb. 2011).
- [37] McHardy, I. M., Koerding, E., Knigge, C., Uttley, P., and Fender, R. P., "Active galactic nuclei as scaled-up Galactic black holes," *Nature* 444, 730–732 (Dec. 2006).
- [38] Petrucci, P.-O. et al., "Multiwavelength campaign on Mrk 509. XII. Broad band spectral analysis," $A \mathcal{B} A$ 549, A73 (Jan. 2013).
- [39] Ballantyne, D. R., "Reflection spectra from an accretion disc illuminated by a neutron star X-ray burst," *Mon. Not. of the Roy. Astr. Soc.* **351**, 57–62 (June 2004).
- [40] García, J. A., Fabian, A. C., Kallman, T. R., Dauser, T., Parker, M. L., McClintock, J. E., Steiner, J. F., and Wilms, J., "The effects of high density on the X-ray spectrum reflected from accretion discs around black holes," Mon. Not. of the Roy. Astr. Soc. 462, 751–760 (Oct. 2016).
- [41] Ballantyne, D. R. and Everett, J. E., "On the Dynamics of Suddenly Heated Accretion Disks around Neutron Stars," *The Astrophysical Journal* **626**, 364–372 (June 2005).
- [42] Degenaar, N., Ballantyne, D. R., Belloni, T., Chakraborty, M., Chen, Y.-P., Ji, L., Kretschmar, P., Kuulkers, E., Li, J., Maccarone, T. J., Malzac, J., Zhang, S., and Zhang, S.-N., "Accretion Disks and Coronae in the X-Ray Flashlight," Space Science Reviews 214, 15 (Feb. 2018).
- [43] Keek, L., Wolf, Z., and Ballantyne, D. R., "Accretion Disk Signatures in Type I X-Ray Bursts: Prospects for Future Missions," *The Astrophysical Journal* 826, 79 (July 2016).
- [44] Donnarumma, I. et al., "The innermost regions of relativistic jets and their magnetic fields in radio-loud Active Galactic Nuclei," ArXiv e-prints, 1501.02770 (Jan. 2015).
- [45] Casella, P. et al., "The physics of accretion-ejection with LOFT," ArXiv e-prints, 1501.02766 (Jan. 2015).
- [46] Rossi, E. M., Donnarumma, I., Fender, R., Jonker, P., Komossa, S., Paragi, Z., Prandoni, I., and Zampieri, L., "LOFT as a discovery machine for jetted Tidal Disruption Events," ArXiv e-prints, 1501.02774 (Jan. 2015).
- [47] Özel, F., Psaltis, D., Narayan, R., and McClintock, J. E., "The Black Hole Mass Distribution in the Galaxy," Astrophys. J. 725, 1918–1927 (Dec. 2010).
- [48] Farr, W. M., Sravan, N., Cantrell, A., Kreidberg, L., Bailyn, C. D., Mandel, I., and Kalogera, V., "The Mass Distribution of Stellar-mass Black Holes," Astrophys. J. 741, 103 (Nov. 2011).
- [49] Maccarone, T. J., Wijnands, R. A. M., Degenaar, N., Archibald, A., Watts, A., Vaughan, S., Wynn, G., Knevitt, G., Farr, W., Andersson, N., van der Klis, M., Patruno, A., and Tauris, T. M., "Binary evolution with LOFT," ArXiv e-prints, 1501.02769 (Jan. 2015).
- [50] Drake, S. A., Behar, E., Doyle, J. G., Güdel, M., Hamaguchi, K., Kowalski, A. F., Maccarone, T., Osten, R. A., Peretz, U., and Wolk, S. J., "Stellar flares observed by LOFT: implications for the physics of coronae and for the 'space weather' environment of extrasolar planets," *ArXiv e-prints*, 1501.02771 (Jan. 2015).
- [51] Schatz, H. and Ong, W.-J., "Dependence of X-Ray Burst Models on Nuclear Masses," Astrophys. J. 844, 139 (Aug. 2017).
- [52] Lai, D. and Heyl, J., "Probing axions with radiation from magnetic stars," Phys. Rev. D 74, 123003 (Dec. 2006).

- [53] Balsamo, E., Gendreau, K. C., Arzoumanian, Z., Jalota, L., Kenyon, S. J., Fickau, D., Spartana, N., Hahne, D., Koenecke, R., Soong, Y., Serlemitsos, P., Okajima, T., Campion, R., and Detweiler, L., "Development of full shell foil x-ray mirrors," *Proc. SPIE* 8450, 845052–845052–19 (2012).
- [54] Gendreau, K. C., Arzoumanian, Z., et al., "The neutron star interior composition explorer (nicer): design and development," *Proc. SPIE* **9905**, 99051H–99051H–16 (2016).
- [55] Okajima, T. et al., "Performance of nicer flight x-ray concentrator," Proc. SPIE 9905, 99054X-99054X-7 (2016).
- [56] Prigozhin, G. et al., "Nicer instrument detector subsystem: description and performance," Proc. SPIE 9905, 99051I-99051I-12 (2016).
- [57] Feroci, M. et al., "The Large Observatory for X-ray Timing (LOFT)," Experimental Astronomy 34, 415–444 (Oct. 2012).
- [58] Zane, S. et al., "The large area detector of LOFT: the Large Observatory for X-ray Timing," in [Space Telescopes and Instrumentation 2014: Ultraviolet to Gamma Ray], Proc. SPIE 9144, 91442W (July 2014).
- [59] Gatti, E. and Rehak, P., "Semiconductor drift chamber An application of a novel charge transport scheme," *Nucl. Instrum. Meth. Phys. Res.* **225**, 608–614 (Sept. 1984).
- [60] Vacchi, A., Castoldi, A., Chinnici, S., Gatti, E., Longoni, A., Palma, F., Sampietro, M., Rehak, P., and Kemmer, J., "Performance of the UA6 large-area silicon drift chamber prototype," *Nuclear Instruments and Methods A* 306 (1991).
- [61] Rachevski, A., Zampa, G., Zampa, N., Campana, R., Evangelista, Y., Giacomini, G., Picciotto, A., Bellutti, P., Feroci, M., Labanti, C., Piemonte, C., and Vacchi, A., "Large-area linear Silicon Drift Detector design for X-ray experiments," *Journal of Instrumentation* 9, P07014 (July 2014).
- [62] Gevin, O., Lemaire, O., Lugiez, F., Michalowska, A., Baron, P., Limousin, O., and Delagnes, E., "Imaging X-ray detector front-end with high dynamic range: IDeF-X HD," Nuclear Instruments and Methods in Physics Research A 695, 415–419 (Dec. 2012).
- [63] Bouyjou, F., Gevin, O., Limousin, O., and Delagnes, E., "A 32-Channel 13-b ADC for Space Applications," IEEE Transactions on Nuclear Science 64, 1071–1079 (Apr. 2017).
- [64] Brandt, S., Hernanz, M., et al., "The design of the wide field monitor for the LOFT mission," *Proc. SPIE* **9144**, 2 (July 2014).