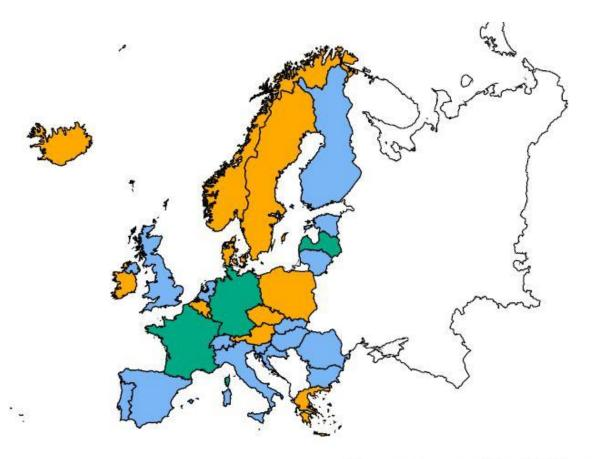
Figure 1: National TB control plans or strategies in EU/EEA countries





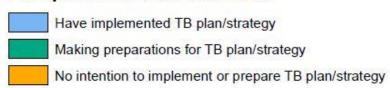
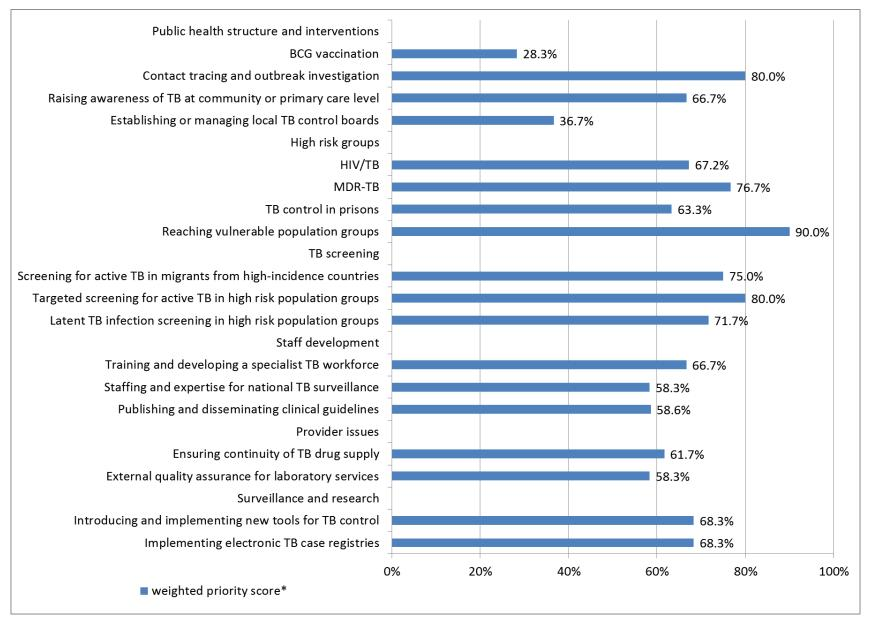
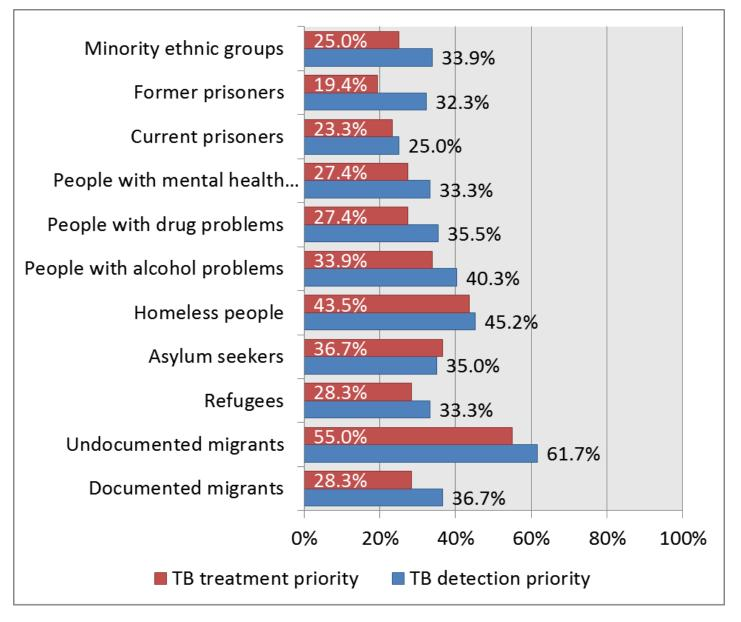


Figure 2: Priority actions – "In relation to TB control in your country, which existing or new actions do you think are most important or have the greatest urgency?"



<sup>\*</sup> Priority actions were ranked 'low', 'medium' and 'high' priority by respondents. We scored these responses low=0, medium=1 and high=2, and converted the total score for each priority action into a percentage by dividing the total by the maximum possible score (=62 if all 31 countries indicated 'high' priority)

Figure 3: Priority populations – "In relation to TB control in your country, which population groups do you think have the highest unmet need for TB detection and treatment?"



<sup>\*</sup> Unmet need was ranked 'low', 'medium' and 'high' by respondents. We scored these responses low=0, medium=1 and high=2, and converted the total score for each priority population into a percentage by dividing the total by the maximum possible score (=62 if all 31 countries indicated 'high' unmet need)

Figure 4: Barriers – "Which of the following factors impede TB control in your country?"

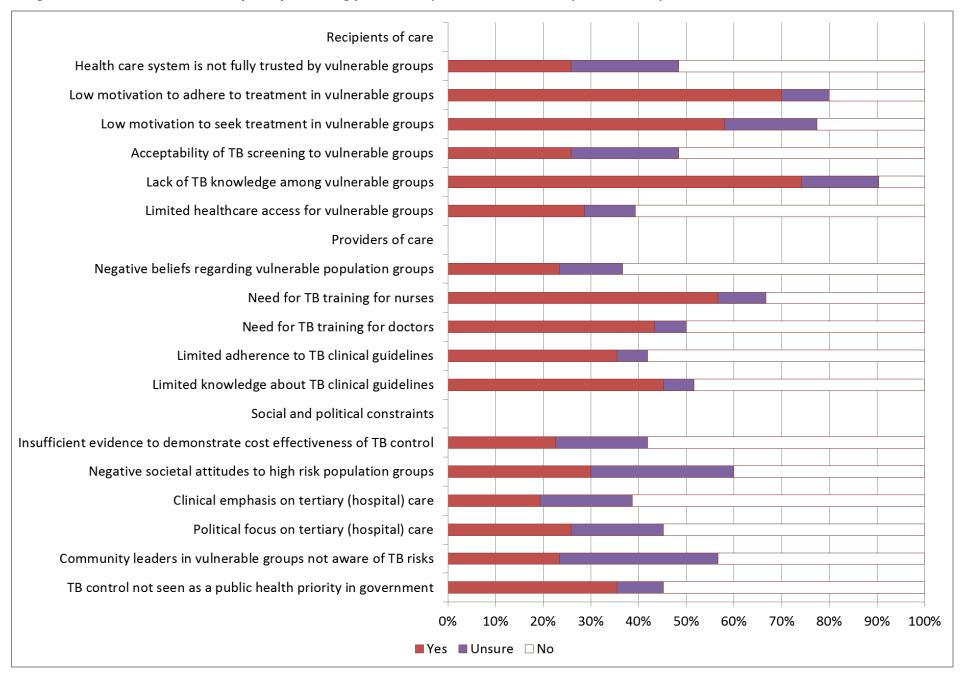


Figure 5: Barriers (health system constraints) – "Which of the following factors impede TB control in your country?"

