# Patients' and Health Care Professionals' Perceptions of Blood Transfusion: A Systematic Review

Authors: Brittannia Abdul-Aziz<sup>1</sup>; Fabiana Lorencatto<sup>1</sup>; Simon J. Stanworth<sup>2</sup>; Jill J. Francis<sup>1</sup>

<sup>1</sup> Centre for Health Services Research, School of Health Sciences, City, University of London

<sup>2</sup> NHS Blood and Transplant/ Oxford University Hospitals NHS Foundation Trust, John Radcliffe Hospital, Oxford, UK, Oxford Clinical Research in Transfusion Medicine, University of Oxford, UK

Corresponding author: Brittannia Abdul-Aziz, School of Health Sciences, City, University of London, Northampton Square, London EC1V OHB

020 7040 5807 Brittannia. Abdul-Aziz. 1@city.ac.uk

Reprint requests: Brittannia Abdul-Aziz, School of Health Sciences, City, University of London, Northampton Square, London EC1V OHB Brittannia.Abdul-Aziz.1@city.ac.uk

Source of funding: Doctoral Research Studentship, City, University of London

Conflict of interest: The authors declare that they have no conflicts of interest relevant to the manuscript submitted to TRANSFUSION

Word count: 3843

Running head: Perceptions of Blood Transfusion

# **Abstract**

# **Background**

Blood transfusions are frequently prescribed for acute and chronic conditions; however, the extent to which patients' and health care professionals' (HCPs') perceptions of transfusion have been investigated is unclear. Patients' treatment perceptions influence how patients cope with illnesses or symptoms. HCPs' perceptions may influence treatment decision-making.

# Study design and methods

A systematic review of studies post-1984 reporting adult patients' and HCPs' perceptions of blood transfusion. Seven databases were searched using a three-domain search strategy capturing synonyms relating to: 1) blood transfusion; 2) perceptions; 3) participant group (patients or HCPs). Study and sample characteristics were extracted and narratively summarized. Reported perceptions were extracted and synthesized using inductive qualitative methods to identify key themes.

#### Results

Thirty-two studies were included: 14 investigated patients' perceptions, 18 HCPs' perceptions. Surgical patients were the highest represented patient group. HCPs were from a wide range of professions. Transfusions were perceived by patients and HCPs as being of low-to-moderate risk. Risk and negative emotions were perceived to influence preference for alternatives. Five themes emerged from the synthesis, classified as *Safety/risk*, *Negative emotions*, *Alternatives* (e.g., autologous, monitoring), Health benefits and Decision making. 'Safety/risk' and 'Negative emotions' were most frequently investigated over time, yet periods of research inactivity are apparent.

#### **Conclusions**

The literature has identified themes on how transfusions are perceived by patients and HCPs, which overlap with recognized discussion points for transfusion specialists. These themes may help healthcare professionals when educating patients about transfusion or consenting patients. Theory-based qualitative methods may add an important dimension to this work.

**Keywords:** Blood transfusion, treatment perceptions, beliefs, patient's perspective, healthcare professional-patient decision making.

### Introduction

The last decade has seen a marked increase in the numbers of randomized trials of the use of red blood cell (RBC) transfusions and platelets (PLTs), which has been reflected in updated guidance documents, such as North American AABB RBC guidelines, informed by an updated Cochrane systematic review<sup>1</sup>. In turn, transfusion health care professionals (HCPs) have now focused more on the need to understand strategies that best support implementation of evidence-based recommendations, alongside strategies of enabling greater patient involvement in consent to transfusion, safe administration and appropriate use of blood.

In the United Kingdom, The National Institute for Health and Care Excellence (NICE) guidelines recommended provision of patient information with an objective to consider patients' experiences and preferences for information on blood transfusion<sup>2</sup>. A better understanding of patients' and HCPs' perceptions about blood transfusion could help to ensure that patients receive the information they require about blood transfusions, with equal consideration paid to the views of the HCPs. Likewise, Patient Blood Management advocates patients being involved in decisions made about their transfusions<sup>3</sup>. However, this may not always be the case, indicated by literature reporting that transfusions may be refused by patients due to concerns about transfusion related risks and a lack of understanding by patients of the benefits and risks involved<sup>4</sup>. Exploring perceptions of transfusion may identify perceptions important to cover in transfusion consultations, whilst considering the broad range of patients receiving transfusions for both acute and chronic healthcare needs.

Perceptions may vary between patient groups which differ in terms of timing and frequency of transfusions, with transfusions being prescribed as a treatment in itself or as an adjunct to other treatments, such as chemotherapy or surgical procedures. Compared to patients receiving transfusions in emergency settings, where the transfusion may be given once, hematology patients often receive repeated transfusions and will thus be able to form perceptions before, during and

after the transfusion. Perceptions may vary according to type of blood component being transfused as the usage and risk profile of blood components vary, with platelets, for example, having the highest transfusion transmitted disease risk potential<sup>5</sup>. Different health professional groups may perceive transfusion differently from patients and between HCPs, with HCPs' views of transfusion likely to be informed by their knowledge of the relevant clinical evidence and their own clinical experience, as has been demonstrated in respect of other treatments<sup>6</sup>. HCPs' perceptions and knowledge naturally influence clinical decision making, in which patients may be partly involved<sup>7</sup>. It has been argued that investigating perceptions using recognized theories is important as theory offers a systematic way of understanding events or situations<sup>8</sup>. Blood transfusion is a type of treatment and the investigation of perceptions of transfusion may thus be informed by existing behavioral and psychological theoretical literature of treatment perceptions<sup>9,10</sup>. This literature reports that patients' perceptions, such as thoughts about how an illness could be curable or controlled through treatment, or emotional representations, such as fears or concerns<sup>9</sup>, influence coping strategies that patients select when choosing how to respond to their illnesses or symptoms9. If transfusions are perceived by patients as beneficial to improve their health, transfusions may be willingly accepted by patients to manage their health condition, potentially reducing more general

The treatment perceptions literature can be applied to transfusions, of importance due to the varied use of transfusions and the different options for patient groups to be involved (i.e. in the decision making). The extent to which perceptions of blood transfusion have been investigated in a theory-based manner is unclear. No existing systematic review of patients' and HCPs' perceptions of blood transfusion was identified from a prior search of systematic reviews of this topic (Appendix A: Systematic review search strategies).

illness concerns.

This review aimed to synthesize findings reported in the healthcare literature regarding perceptions of blood transfusion, using a qualitative approach to identify emergent themes that describe patients' and HCPs' perceptions and to consider how the themes may inter-relate.

#### Specific objectives were:

- To describe the designs and characteristics of studies used to investigate patients' and HCPs'
   blood transfusion perceptions;
- To describe the patients and HCPs whose perceptions have been investigated, the timepoint in the transfusion process when patients' perceptions were investigated and whether different perceptions are held about different blood components;
- To identify the extent to which existing theories of behavior have been cited and applied in studies;
- To identify and thematically synthesize the content of blood transfusion perceptions reported for patients and HCPs;
- To report how emergent themes were distributed per period of study publication.

## Methods

### Study selection criteria

Empirical studies were eligible for inclusion if they met the study inclusion criteria listed in Table 1.

Patients participating in included studies were either transfusion recipients or were being prepared for a transfusion (i.e. patients donating blood for pre-operative autologous donation (PAD). HCPs were required to be treating adult transfusion patients.

#### [INSERT TABLE 1]

Perceptions of blood transfusion practice, such as satisfaction with the service, recall of informed consent, training or policy fell outside the scope of the review. No limiters were applied to

geographical region. The publication date of studies was from 1984 onwards; 1984 marking the date of a potential shift in perceptions of blood transfusion after the link between blood transfusion and AIDS transmission was announced<sup>11</sup>.

#### Identification and selection of studies

Searches were run initially in February 2014 and updated in November 2015. The following databases were searched: Cochrane Central Register of Controlled Trials, the Cochrane Database of Systematic Reviews, Database of Abstracts of Reviews of Effects, Ovid MEDLINE, EMBASE, PsycINFO and PsyARTICLES.

Search terms related to three domains: 1) blood transfusion (e.g., RBC transfusion); 2) perceptions (e.g., belief or attitude); and 3) participant group (patients or HCPs, e.g., clinician). The search was applied to the studies' title and abstract fields.

### Study screening

Studies were screened for inclusion by one reviewer (BA) at the title and abstract level, and subsequently at the full text level, against six inclusion criteria that were tested for reliability (Table 1). Review team members (FL+JF) independently assessed 1% (n=27 studies) of randomly selected titles and abstracts excluded by BA to evaluate the validity of the screening decisions.

### Data extraction and synthesis

In total, 25 data elements were extracted (data extraction form available on request).

Reliability analysis was performed on: 1) presence / absence of theory and 2) reported perceptions. A colleague (AP) with experience in identifying theory, independently assessed the presence or absence of theory for 10% of randomly selected studies. For the reported perceptions, data related to perceptions of blood transfusion meeting the inclusion criteria were extracted. Such data points consisted of excerpts of both raw data (i.e., participant quotes and/or quantitative findings) and/or

text reporting results as interpreted by study authors. A second reviewer (FL) independently extracted the perceptions from 10% of a randomly selected sub-sample of studies.

### Quality assessment of included studies

Quality was assessed for descriptive purposes rather than to inform study inclusion or exclusion. Studies were appraised for quality by BA using validated quality assessment checklists<sup>12</sup>. Scores produced using the checklists were reported as percentages (of quality criteria met) to enable comparison between studies.

### Data analysis

Extracted data were tabulated for analysis and reported using narrative summary for all extracted data other than the reported perceptions <sup>13</sup>. A four-stage inductive qualitative synthesis <sup>14</sup> was conducted to synthesize and interpret reported perceptions. First, one researcher (BA) reviewed and classified the extracted perceptions into subthemes using *in vivo* coding, where actual phrases from the excerpts were retained and used to name the subthemes <sup>15</sup>. Second, BA organized the subthemes into thematic groups using techniques from thematic analysis; *searching for themes*, by considering inter-relationships between subthemes <sup>16</sup>. The themes, subthemes and perceptions contained within them were discussed with review team members (FL+JF) to reach consensus on a refined set of themes (synthesis stage 3)<sup>17</sup>. BA then investigated intersections between the themes by reviewing the data to identify subthemes that intersected, whereby the subtheme could be allocated to more than one theme (synthesis stage 4).

## **Results**

The search returned 2,696 unique results and two<sup>18,19</sup> additional studies were identified from a systematic review identified in the search<sup>20</sup>. One-hundred percent agreement on screening decisions was reached. As displayed in Fig. 1, a total of 32 studies were included in the systematic review.

[INSERT Fig. 1]

### **Study characteristics**

Studies were conducted between 1990 and 2015. Fourteen studies investigated patients' perceptions 19,21-33 and 18 studies investigated HCPs' perceptions of blood transfusion 18,34-50 (Table 2). Three studies included patients and HCPs; however, only the data from one sample group were extracted (patients 22,26 and HCPs 36); meeting the scope of this review.

#### [INSERT TABLE 2]

The majority of studies were conducted in the United Kingdom <sup>22,25,26,30,31,38,40,45-47,50</sup>, were conducted at more than one health facility<sup>18,19,22,23,27,28,34,35,37-42,44-47,49,50</sup>, and were conducted in secondary healthcare settings<sup>19,22-30,32-40,42-44,47,49</sup>.

# Patients and HCPs participating in included studies

In total 1,558 patients participated in the included studies (48% male, aged between 18-95 years). Patients were classified for this review as either transfusion recipients<sup>22-25,31-33</sup> or patients being prepared for a transfusion<sup>21,26-29</sup>. Two studies included both patient groups<sup>19,30</sup>. Patients were broadly classified as: 1) receiving transfusions in the context of surgery only<sup>19,26-30</sup>; 2) mixed groups of transfusion recipients participating in the same study<sup>21-25,33</sup>; 3) patients receiving regular transfusions every two to four weeks<sup>31</sup>; or 4) patients receiving transfusions for anemia<sup>32</sup>. In total, 2,678 HCPs participated in the included studies. Eleven studies investigated a mix of HCP professions<sup>18,34-38,42,43,45,46,49</sup> whilst seven studies assessed one HCP specialty or seniority (i.e. physicians / consultants<sup>39-41</sup> surgeons<sup>47</sup>, GPs:<sup>48,50</sup> and hospital managers or representatives)<sup>44</sup>. Most HCPs were male (59% reported for n=7 studies<sup>36,37,39,40,42,43,46</sup>) with between 1 and 25 years of reported clinical experience<sup>36,40,42</sup>.

### Research designs and assessment approaches

Cross-sectional designs were most common<sup>18,21-27,29,30,35-37,42,43,46,48,49</sup> (Table 2). Materials were published in reports of nine studies<sup>18,21,25,26,31,32,39,40,47</sup> and additional materials were received from six study authors<sup>19,23,28,35,37,38</sup> of 24 who were contacted.

# Quality appraisal of included studies

Overall the quality of the set of included papers was moderate to high. Quality appraisal ratings ranged from 45-100%. Nine studies<sup>18,27,29-32,39,40,49</sup> scored higher than 90%, with 90% considered by review team members (BA+FL+JF) as the threshold indicating a high-quality study. Studies detailing steps taken to analyze and verify the data received, for example, high quality assessment scores of more than 90%<sup>18,27,29,30,32,39,40,49</sup>. Studies where explanation was not provided of how the participants were selected, to ensure less biased responses, received lower scores (<65%)<sup>24,26,41,47,48</sup>.

### Time points patients' perceptions assessed

Two studies reported the time point at which the perceptions of patients who had received a transfusion were assessed, either within 48 hours of the transfusion<sup>22</sup> or 'about 24 hours after the transfusion'<sup>32</sup>.

### **Blood components investigated**

The majority of studies (n=19) did not report which blood component was being investigated <sup>18,21-26,30-33,35,36,38,41-43,48,50</sup>. Perceptions of RBC transfusion were investigated in three studies, either in isolation or compared with the alternative of 'monitoring' (i.e., 'managing a patient with borderline haemoglobin (Hb) by watching and waiting instead of transfusing RBCs') One study assessed HCPs' perceptions of transfusion of fresh frozen plasma (FFP)<sup>37</sup>.

### **Citation of theory**

Reliability analysis of the presence or absence of theory reached 100% agreement between two reviewers. Eleven theories were identified across 11 studies (see Appendix B for all theories). Three

studies cited multiple theories<sup>28,45,46</sup> and in eight papers theory was cited in the introduction and discussion as well as being applied in the methods to inform the design of the study or study materials<sup>18,26,28,39,40,43,45,49</sup>. Six theories (Appendix B, Theories 2-7) consist of predominantly risk-related constructs.

### Perceptions of blood transfusion

Reliability of the extracted perceptions fell between 83% and 100%, with disagreements discussed until 100% agreement was reached for each study.

Inductive qualitative synthesis

In total, 79 data points (excerpts of data containing the reported perceptions) were extracted across the 32 studies. As the data points often contained more than one reported perception, perceptions were classified by BA into 195 subthemes, arranged into 13 initial themes. The themes and subthemes were iteratively consolidated into five over-arching themes of perceptions of blood transfusion containing 23 subthemes (Appendix C). The final five themes can be considered as either: 1) cognitive ('Safety/risk', 'Alternatives', 'Health benefits'), 2) emotional ('Negative emotions'), or 3) behavioral ('Decision making'). Cognitive and emotional themes contain patients' and HCPs' perceptions reported as either thoughts or emotions experienced or hypothetically considered in relation to transfusion. For the 'Decision making' theme, the content represents perceptions that may result in behaviors that are observable in the clinical setting. Figure 2 displays the distribution of themes for each 5-year period of publication. This shows that the themes 'Safety/Risk' and 'Negative emotions' have been frequently and increasingly investigated, while 'Health Benefits' and 'Decision making' received moderate research interest. Research relating to theme of 'Alternatives' reduced post 2005 and increased again in 2011 to 2015.

#### Summary of themes

Safety / risk: Patients and HCPs reported a low perceived risk of contracting an illness from contaminated blood 19,29,44,46 with one study reporting decreases over a 12 year time period in a

cohort of GPs' and their perceptions of blood transfusion risk<sup>41</sup>. Blood transfusion was ranked as having low / intermediate risk in comparison to other hazards (e.g. skiing, alcohol, nuclear reactors)<sup>43,45</sup> and treatments (e.g. surgery or anaesthetic)<sup>30,35</sup>. Some patients reported risks associated with transfusions as being somewhat acceptable and unavoidable<sup>33</sup>. Some physicians reported confidence in the safety of blood,<sup>18</sup> whereas others acknowledged potential danger associated with transfusion, such as the possibility of errors<sup>38</sup> or transfusion-related acute lung injury<sup>37</sup>.

Negative emotions: Many factors, such as disease or infection risk, <sup>19,32</sup> adverse events, <sup>36,38</sup> or general apprehension about receiving a transfusion<sup>23</sup> were evident in reported concern or worry in patients and HCPs. Some physicians reported that they would be concerned if new viral / bacterial threats emerged, and therefore would reduce their level of blood product use<sup>18</sup>. Some patients did not report concerns about receiving transfusions<sup>19</sup>. Some HCPs reported concerns about watching and waiting instead of transfusing (i.e., in situations where a patient may become symptomatic)<sup>39,40</sup>.

Alternatives: Some surgical patients, surgeons, GPs and anesthetists reported preferring alternatives to reduce perceived risk associated with transfusion<sup>19,27,45,46</sup>. Willingness to pay for autologous transfusion (PAD) was also high for patients reporting dread of receiving an allogeneic transfusion<sup>28,29</sup>. HCPs' motivations to consider alternatives for their patients were mixed, and influenced by evidence, technique complexity, patient demand, the patient's condition and perceptions of free and safe blood supplies<sup>34,39,40,44,47</sup>.

Health benefits: Patients tended to perceive transfusions as beneficial, understanding why the transfusion was necessary<sup>22,25</sup>, with benefit outweighing risk<sup>33</sup>. However, while some HCPs perceived transfusion to be beneficial<sup>43</sup>, others reported that not transfusing, and instead monitoring the patient's condition, may reduce transfusion risks<sup>39,40</sup>. Some hospice and hospital inpatients also found it difficult to perceive the benefit of the transfusion<sup>31</sup>, in some cases due to ill health associated with their medical conditions<sup>33</sup>.

Decision making: HCPs reported making transfusion decisions on a case-by-case basis<sup>39,40,42</sup>, with a shift from blood being considered as 'good for everybody'<sup>34</sup> and decisions being to a lesser extent influenced by cost, the patient's age or the availability of blood<sup>42,49</sup>. For HCPs, acute or risk of bleeding, functional deterioration and anemia (from chemo-and/or radiotherapy) were reasons for transfusions, and low hemoglobin levels and pallor increased the likelihood of deciding to transfuse<sup>35,37,42</sup>. Some patients surveyed before and after transfusion counselling were less likely to report post counselling that doctors relied too much on transfusion<sup>26</sup>. Reasons for transfusion were reported by patients as generalized weakness, trauma and surgery<sup>22,23</sup>; with patients reporting that physicians often made the transfusion decisions<sup>32</sup>. Some patients in a low-income country would not consent to transfusion due to infection risk<sup>24</sup>.

Intersections between themes

Intersections between the themes were proposed (synthesis stage 4; Appendix D) and represented in a conceptual model (Figure 3) to portray the intersection between the themes that are either cognitive or emotional, with the behavioral 'Decision making' theme positioned to the right of the model. The model's central arrow portrays a relationship, based on the findings of the synthesis, between the cognitive or emotional themes, which are proposed to influence actions that patients and HCPs perform in clinical settings subsequent to 'Decision making' (i.e., providing consent to be transfused or prescribing a transfusion).

[INSERT Fig 2.]

[INSERT Fig 3.]

### **Discussion**

#### **Key findings**

This systematic review identified 32 studies reporting adult patients' and HCPs' perceptions of blood transfusion. Most studies were conducted in the United Kingdom, were cross-sectional, and investigated the perceptions of patients after transfusion or of patients receiving or being prepared for transfusions in relation to surgery. Studies involving HCPs tended to include HCPs from mixed professions in secondary healthcare settings. Theories including risk constructs were most frequently cited in this literature, with most studies citing or applying one single theory. Studies included in the review were considered to be of moderate to high quality.

The synthesis of the reported perceptions highlighted that patients and HCPs view transfusion with low to moderate risk, but that some perceptions of transfusion-associated risk, or negative emotions, were associated with the use or consideration of transfusion alternatives. Some patients perceived benefit from transfusion<sup>22,25</sup>, however, other patients found the benefit difficult to discern due to the impact of their illness<sup>31,33</sup>. It was also reported that HCPs led the decision making about transfusion<sup>32</sup>.

### Comparison of themes to other literature

The findings were synthesized into four cognitive or emotional themes ('Safety / risk,' 'Negative emotions', 'Alternatives' and 'Health benefits') and one behavioral theme: 'Decision making'. 'Safety / risk' and 'Negative emotions' were the most highly researched themes, potentially driven by interest towards understanding perceptions of blood transfusion risk following historical threats to global blood supplies. The cognitive or emotional themes broadly correspond to existing subscales of treatment perceptions from the Beliefs about Medicines Questionnaire (BMQ)<sup>10</sup> (summary available on request). Based on this convergence, if faced with a health threat (illness or symptoms, as proposed in the Common-Sense Self-Regulation Model (CS-SRM)<sup>9</sup>), and a transfusion is proposed, patients may form and deal with perceptions that are familiar to them, from their experiences with

other treatments. Patients may utilize the range of coping strategies proposed in the CS-SRM, such as positive appraisal (appraising an encounter more positively to reduce negative emotions) <sup>51</sup>. For instance, patients having transfusions in emergency settings may hold negative emotions about transfusion, but positively appraise it as a life-saving intervention.

#### Implications for practice

The findings of this review can be used by HCPs when discussing transfusion decisions with their patients in consultations, with the identified themes converging with UK guidance on issues to be discussed with transfusion patients, such as the risks, benefits of transfusion and possible alternatives<sup>52</sup>. Greater emphasis could be given to address patient concerns about having a transfusion, as some patient concerns related to disease or infection risk from blood transfusion<sup>19,32</sup> were elevated in comparison to reported HCP concerns, which were more linked to the possibility of adverse events, such as allergic reactions<sup>36</sup>. These findings, however, may not be wholly applicable to low- and middle-income countries, which may have varying resources and levels of risk exposures. This review identified that some patients in a low-income country held concerns about transfusion because of perceived risks<sup>24</sup>, indicating that greater discussion of these themes would be beneficial.

#### Implications for future research

The overall findings of the review highlight several research gaps, where perceptions could be explored further, taking into account key settings where transfusions are frequently prescribed.

Transfusions are reported to be highly used in medical contexts in the United Kingdom, such as emergency and hematology, compared to surgical, (67% medical vs. 27% surgical; RBC transfusions, 2014)<sup>53</sup>. By contrast, samples in the included studies were less likely to include medical patients, or results from these groups were blended with perceptions from other patient and HCP groups.

Perceptions of repeatedly transfused patients may be distinct from those of 'one-off' transfusion patients and their perceptions may influence patient behaviors, such as regular involvement in

shared decision making or in transfusion safety monitoring<sup>4</sup>. In addition, no study explored patients' or HCPs' views of transfusion using platelets, widely used in hematology settings.

The present review identified existing studies of transfusion perceptions that predominantly focused on theories of risk. Other potential influences on perceptions of transfusions could be explored by drawing on a broader range of theories. A future study could be designed to use qualitative research methods to include interview questions related to the 'Necessity' of blood transfusion that could help to identify perceptions highlighting gaps where transfusions may be able to be spared.

Perceptions of patients and HCPs from the same hospitals could be explored using comparable patient- and HCP-tailored study materials, to investigate convergence or divergence of perceptions within a specific clinical area, providing patients with the opportunity to report their perceptions before or during the transfusion. By using qualitative research, patients' concerns or comfort with the transfusion could be discussed.

#### Strengths

Strengths of this review include the theoretical approach that has been taken by the review team to understand and synthesize the perceptions, and the development of a conceptual model of blood transfusion perceptions, making the themes of perceptions potentially more accessible. Use of the inductive synthesis method led to identification of some similarity in how patients and HCPs perceive transfusion (i.e. a level of correspondence in broad thematic areas, such as safety/risk). Likewise, areas of divergence in patients' and HCPs' perceptions, such as differences in concerns about blood transfusion, further support the need for greater patient-HCP collaboration, whereby patients can express perceptions that the HCP may themselves not hold or anticipate.

#### Limitations

A limitation stems from the lack of specification in studies of the blood component being investigated. HCPs from diverse clinical areas, investigated in the same study, may have been considering different blood components than their colleagues when reporting their perceptions, or

patients reporting their perceptions may not have been aware of the blood component being transfused. If patients lack information about the risks or reasons for the transfusion, this may impact their ability to fully evaluate the treatment's efficacy compared to any alternatives, as noted in the treatment perceptions literature<sup>54</sup>.

#### Conclusion

In conclusion, this systematic review identified cognitive, emotional and behavioral themes of blood transfusion perceptions, themes that were shared by a wide range of patients and HCPs. Although 32 studies were included in this review, there is limited literature in this area. In particular, studies originating in low- to middle-income countries and studies focused on patients' and HCPs' perceptions for single clinical specialties are lacking. Despite rising numbers of research studies exploring the broad range of themes related to 'Safety/Risk' and 'Negative emotions' there was an unexplainable absence of any research on this topic between 2006 and 2010. As alternatives to transfusion are recommended to be considered when appropriate, future research should continue to explore perceptions of transfusion alternatives, especially when barriers have been cited for their use or consideration of transfusion alternatives, especially when barriers have been cited for their launch of PBM initiatives during this time 55,56. To further advance blood transfusion perceptions research, the use of qualitative methods in settings where transfusions are routinely provided are suggested as an area of future research.

# Acknowledgements:

We thank Andrea Patey (AP) from City, University of London; Dr Carolyn Doree from NHS Blood and Transplant; and Professor Michael Murphy for their assistance with the review. We are also grateful to study authors who responded in request for study materials.

### References

- 1. Carson JL, Guyatt G, Heddle NM, et al. Clinical practice guidelines from the AABB: Red blood cell transfusion thresholds and storage. JAMA 2016;**316**: 2025-35.
- 2. National Institute for Health and Care Excellence. *Blood transfusion. (NICE guideline 24.)* [monograph on the internet]. 2015. Available from: <a href="https://www.nice.org.uk/guidance/ng24">https://www.nice.org.uk/guidance/ng24</a>, accessed 13th January 2016
- 3. Goodnough LT, Shander A. Patient blood management. Survey of Anesthesiology 2012;**56**: 278-9.
- 4. Davis RE, Vincent CA, Murphy MF. Blood transfusion safety: the potential role of the patient. Transfusion Medicine Reviews 2011;**25**: 12-23.
- 5. Goodnough LT. Risks of blood transfusion. Crit Care Med 2003;**31**: S678-86.
- 6. Ramström H, Afandi S, Elofsson K, Petersson S. Differences in beliefs between patients and pharmaceutical specialists regarding medications. Patient education and counseling 2006;**62**: 244-9.
- 7. Friedman MT, Bizargity P, Gilmore S, Friedman A. Patient inclusion in transfusion medicine: current perspectives. International Journal of Clinical Transfusion Medicine 2015;3: 7-16.
- 8. Glanz K, Rimer BK. *Theory at a glance: A guide for health promotion practice (2nd ed.)*. National Cancer Institute, NIH, Public Health Service; 2005.
- 9. Leventhal H, Nerenz DR, Steele DS. Illness representations and coping with health threats. In: Baum, A. Taylor, S.E. and Singer, J.E. (Eds.), *Handbook of psychology and health*.: Hillsdale, NJ: Erlbaum, 1984:219-52.
- 10. Horne R, Weinman J, Hankins M. The beliefs about medicines questionnaire: the development and evaluation of a new method for assessing the cognitive representation of medication. Psychology and health 1999;**14**: 1-24.
- 11. Perkins HA, Busch MP. Transfusion-associated infections: 50 years of relentless challenges and remarkable progress. Transfusion 2010;**50**: 2080-99.
- 12. Kmet LM, Lee RC, Cook LS. Standard quality assessment criteria for evaluating primary research papers from a variety of fields: Alberta Heritage Foundation for Medical Research, 2004.
- 13. Dixon-Woods M, Agarwal S, Jones D, Young B, Sutton A. Synthesising qualitative and quantitative evidence: a review of possible methods. Journal of Health Services Research & Policy 2005;10: 45-53B.
- 14. Thomas DR. A general inductive approach to qualitative data analysis. [monograph on the internet]. 2003. Available from: <a href="http://www.frankumstein.com/PDF/Psychology/Inductive%20Content%20Analysis.pdf">http://www.frankumstein.com/PDF/Psychology/Inductive%20Content%20Analysis.pdf</a>, accessed 24th June 2016
- 15. Thomas DR. A general inductive approach for analyzing qualitative evaluation data. American Journal of Evaluation 2006;**27**: 237-46.
- 16. Braun V, Clarke V. Using thematic analysis in psychology. Qualitative Research in Psychology 2006;**3**: 77-101.
- 17. Chung VC, Ma PH, Lau CH, Wong S, Yeoh EK, Griffiths SM. Views on traditional Chinese medicine amongst Chinese population: a systematic review of qualitative and quantitative studies. Health Expectations 2014;**17**: 622-36.
- 18. Amin M, Wilson K, Tinmouth A, Hébert P. Does a perception of increased blood safety mean increased blood transfusion? An assessment of the risk compensation theory in Canada. BMC Public Health 2004;**4**: 20-4.
- 19. Moxey A, O'connell D, Treloar C, Han P, Henry D. Blood transfusion and autologous donation: a survey of post-surgical patients, interest group members and the public. Transfusion Medicine 2005;**15**: 19-32.
- 20. Ngo LTB, Roberta; Custer, Brian. Risk perception and its role in attitudes toward blood transfusion: a qualitative systematic review. Transfusion Medicine Reviews 2013;27: 119-28.

- 21. Cheung D, Lieberman L, Lin Y, Callum J. Consent for blood transfusion: do patients understand the risks and benefits? Transfusion Medicine 2014;**24**: 269-73.
- 22. Davis R, Vincent C, Sud A, Noel S, Moss R, Asgheddi M, Abdur-Rahman I, Murphy M. Consent to transfusion: patients' and healthcare professionals' attitudes towards the provision of blood transfusion information. Transfusion Medicine 2012;**22**: 167-72.
- 23. Luby SP, Niazt Q, Siddiquit S, Mujeeb SA, Fisher-Hoch S. Patients' perceptions of blood transfusion risks in Karachi, Pakistan. International Journal of Infectious Diseases 2001;**5**: 24-6.
- 24. Shah MS, Islam A, Rahman A, Rahman MM, Akter D, Afrin S. To evaluate the extent of awareness about hazards of blood transfusion among the blood recipients. Mymensingh medical journal 2012;21: 674-8.
- 25. Murphy M, Docherty S, Greenfield P. Survey of the information given to patients about blood transfusion and the need for consent before transfusion. Transfusion Medicine 1997;**7**: 287-8.
- 26. Khan MH, Watson HG, Dombrowski SU. Perceived hazards of transfusion: can a clinician tool help patients' understanding? Transfusion Medicine 2012;**22**: 294-7.
- 27. Graham ID, Fergusson D, Dokainish H, Biggs J, McAuley L, Laupacis A. Autologous versus allogeneic transfusion: patients' perceptions and experiences. Canadian Medical Association journal 1999;**160**: 989-95.
- 28. Lee SJ, Liljas B, Neumann PJ, Weinstein MC, Johannesson M. The impact of risk information on patients' willingness to pay for autologous blood donation. Medical care 1998;**36**: 1162-73.
- 29. Lee SJ, Neumann PJ, Churchill WH, Cannon ME, Weinstein MC, Johannesson M. Patients' willingness to pay for autologous blood donation. Health policy 1997;**40**: 1-12.
- 30. Court EL, Robinson JA, Hocken DB. Informed consent and patient understanding of blood transfusion. Transfusion Medicine 2011;**21**: 183-9.
- 31. Orme J, Still D, Day R, Evans J, Perkins P. The experiences of patients undergoing blood transfusion in a day hospice. International journal of palliative nursing 2013;**19**: 171-6.
- 32. Adams KW, Tolich D. Blood Transfusion: The Patient's Experience. The American Journal of Nursing 2011;**111**: 24-30.
- 33. Fitzgerald M, Hodgkinson B, Thorp D. Blood transfusion from the recipient's perspective. Journal of clinical nursing 1999;**8**: 593-600.
- 34. Treloar CJ, Hewitson PJ, Henderson KM, Harris G, Henry D, McGrath KM. Factors influencing the uptake of technologies to minimize perioperative allogeneic blood transfusion: An interview study of national and institutional stakeholders. Internal Medicine Journal 2001;**31**: 230-6.
- 35. Hartford E, Muanantatha O, Valigy VI, Salimo S, Ziman A, Deugarte DA. Transfusion practice and knowledge in Mozambique. Transfusion 2015;**55**: 1607-12.
- 36. Vetter TR, Adhami LF, Porterfield JR, Marques MB. Perceptions about blood transfusion: A survey of surgical patients and their anesthesiologists and surgeons. Anesthesia and Analgesia 2014;118: 1301-8.
- 37. Müller MC, de Haan RJ, Vroom MB, Juffermans NP. Evaluation of a multi-center randomised clinical trial on prophylactic transfusion of fresh frozen plasma: implications for future trials. Transfusion Medicine 2014;**24**: 292-6.
- 38. Heddle NM, Fung M, Hervig T, Szczepiorkowski ZM, Torretta L, Arnold E, Lane S, Murphy MF, Collaborative B. Challenges and opportunities to prevent transfusion errors: a Qualitative Evaluation for Safer Transfusion (QUEST). Transfusion 2012;**52**: 1687-95.
- 39. Islam R, Tinmouth AT, Francis JJ, Brehaut JC, Born J, Stockton C, Stanworth S, Eccles MP, Cuthbertson B, Hyde C, Grimshaw JM. A cross-country comparison of intensive care physicians' beliefs about their transfusion behaviour: a qualitative study using the Theoretical Domains Framework. Implementation science 2012;7: 93.

- 40. Francis JJ, Stockton C, Eccles MP, Johnston M, Cuthbertson B, Grimshaw J, Hyde C, Tinmouth A, Stanworth SJ. Evidence-based selection of theories for designing behaviour change interventions: Using methods based on theoretical construct domains to understand clinicians' blood transfusion behaviour. British Journal of Health Psychology 2009;**14**: 625-46.
- 41. Cozzolongo R, Cuppone R, Petruzzi J, Stroffolini T, Manghisi OG. Approach of primary care physicians to hepatitis C: an educational survey from a Southern Italian area. The Journal of infection 2005;**51**: 396-400.
- 42. Leibovitz A, Baumoehl Y, Walach N, Kaplun V, Sigler E, Balan S, Habot B. Medical staff attitudes: views and positions regarding blood transfusion to terminally ill cancer patients. American Journal of Clinical Oncology 2004;**27**: 542-6.
- 43. Lee DH, Mehta MD, James PD. Differences in the perception of blood transfusion risk between laypeople and physicians. Transfusion 2003;**43**: 772-8.
- 44. Graham ID, Alvarez G, Tetroe J, McAuley L, Laupacis A. Factors influencing the adoption of blood alternatives to minimize allogeneic transfusion: the perspective of eight Ontario hospitals. Canadian journal of surgery 2002;**45**: 132-40.
- 45. Ferguson E, Farrell K, Lowe KC, James V. Perception of risk of blood transfusion: Knowledge, group membership and perceived control. Transfusion Medicine 2001;**11**: 129-35.
- 46. Lowe KC, Farrell K, Ferguson EM, James V. Current perceived risks of transfusion in the UK and relevance to the future acceptance of blood substitutes. Artificial cells, blood substitutes, and immobilization biotechnology 2001;29: 179-89.
- 47. Torella F, Haynes SL, Lardi A, O'Dwyer ST, McCollum CN. Unchanging attitudes to autologous transfusion in the UK. Transfusion Medicine 2001;**11**: 15-9.
- 48. Thonneau P, Quesnot S, Lhomme J-P, Testas P, Spira A. Evaluation by women consulting in a family planning centre of their risk of HIV infection. AIDS 1991;**5**: 549-53.
- 49. Salem-Schatz SR, Avorn J, Soumerai SB. Influence of clinical knowledge, organizational context, and practice style on transfusion decision making. Implications for practice change strategies. The Journal of the American Medical Association 1990;**264**: 476-83.
- 50. D'Souza RFC, Glynn MJ, Alstead E, Osonayo C, Foster GR. Knowledge of chronic hepatitis C among East London primary care physicians following the Department of Health's educational campaign. QJM Monthly Journal of the Association of Physicians 2004;**97**: 331-6.
- 51. Lazarus RS. Coping Theory and Research: Past, Present and Future. Psychosomatic Medicine 1993;**55**: 234-47.
- 52. SaBTO Advisory Committee on the Safety of Blood Tissues and Organs. *Patient Consent for Blood Transfusion.* [monograph on the internet]. 2011. Available from: <a href="https://www.gov.uk/government/uploads/system/uploads/attachment\_data/file/216586/d">https://www.gov.uk/government/uploads/system/uploads/attachment\_data/file/216586/d</a> <a href="https://www.gov.uk/government/uploads/system/uploads/attachment\_data/file/216586/d">https://www.gov.uk/government/uploads/system/uploads/system/uploads/attachment\_data/file/216586/d</a> <a href="https://www.gov.uk/government/uploads/system/uploads/attachment\_data/file/216586/d">https://www.gov.uk/government/uploads/system/uploads/system/uploads/attachment\_data/file/216586/d</a> <a href="https://www.gov.uk/government/uploads/system/uploads/attachment\_data/file/216586/d">https://www.gov.uk/government/uploads/system/uploads/system/uploads/attachment\_data/file/216586/d</a> <a href="https://www.gov.uk/government/uploads/system/uploads/attachment\_data/file/216586/d">https://www.gov.uk/government/uploads/system/uploads/system/uploads/system/uploads/attachment\_data/file/216586/d</a> <a href="https://www.gov.uk/government/uploads/system/uploads/attachment\_data/file/216586/d">https://www.gov.uk/government/uploads/system/uplo
- 53. Tinegate H, Pendry K, Murphy M, Babra P, Grant-Casey J, Hopkinson C, Hyare J, Rowley M, Seeney F, Watson D, Wallis J. Where do all the red blood cells (RBCs) go? Results of a survey of RBC use in England and North Wales in 2014. Transfusion 2016;56: 139-45.
- 54. Horne R. Treatment perceptions and self-regulation. The Self-Regulation of Health and Illness Behaviour. London: Routledge, 2003.
- 55. Addison J, Gerrard R, Murphy M, Stanworth S. Patient Blood Management in England. AABB News 2013;**August 2013**: 6.
- 56. Leahy MF, Roberts H, Mukhtar SA, Farmer S, Tovey J, Jewlachow V, Dixon T, Lau P, Ward M, Vodanovich M. A pragmatic approach to embedding patient blood management in a tertiary hospital. Transfusion 2014;**54**: 1133-45.

**Table 1** Study inclusion criteria

Full text English Language publication from a peer reviewed journal
Published since 1984
Assessing perceptions of blood transfusion of any blood component
Reporting empirical data about perceptions of blood transfusion through a primary study
Participant sample including patients and / or HCPs
Reported participant samples not below 18 years old or HCPs who treat patients below 18
years old
۲ ۲

 Table 2 Included studies and study characteristics

Patient study	Country & sites (n)	Research setting	Study design	Samples included in analysis	Reported sample characteristics	Reported reasons for the transfusion or diagnoses (n)
Cheung, et al., (2014)	Canada, Toronto (1)	Tertiary care hospital	Cross-sectional	25 patients prepared for a transfusion	Age: 38–84 (mean 61) Male 11, Female 14	Diagnoses: oncologic (19), Myelodysplastic syndrome (2), Not reported (4)
Orme et al., (2013)	UK, South England (1)	Hospice	Interview	10 transfusion recipients	Age: 67 - 95 (mean 79.5) Male 7, Female 3	Diagnoses: myelodysplasia (7), non-Hodgkin's lymphoma (1), myelofibrosis (1), sideroplastic anemia (1).
Davis et al., (2012)	UK, London & Oxford (2)	• •	Cross sectional qualitative	110 transfusion recipients (post-operative + regular recipients; ambulatory hematology)	Age: 18–93 (mean 60) Male 60, Female 50	
					Caucasian 77, Non-Caucasian 33	
Luby et al., (2012)	Pakistan, Karachi (12)	, , ,	Cross sectional	141 transfusion recipients	Age: (mean 33) Male 50, Female 91	Reason: surgical blood loss (77), anemia (28), generalized weakness (15) & trauma (13).
					Occupation = 80 housewives, 20 manual labourers, & 20 office workers.	
Shah et al., (2012)	Dhaka, Bangladesh (1)	Secondary h/c	Cross sectional / observational	126 transfusion recipients (transfusion medicine dept.)	Age: (mean 33 for males, 37.9 females) Male 81, Female 45	
Adams et al., (2011)	USA, Ohio (1)	Secondary h/c	Interview	21 transfusion recipients	Age: (n)  18–30 2  31–50 2  51–70 7  71–90 10  Male 5, Female 16	Reason: all anemia (diverse range of causes).

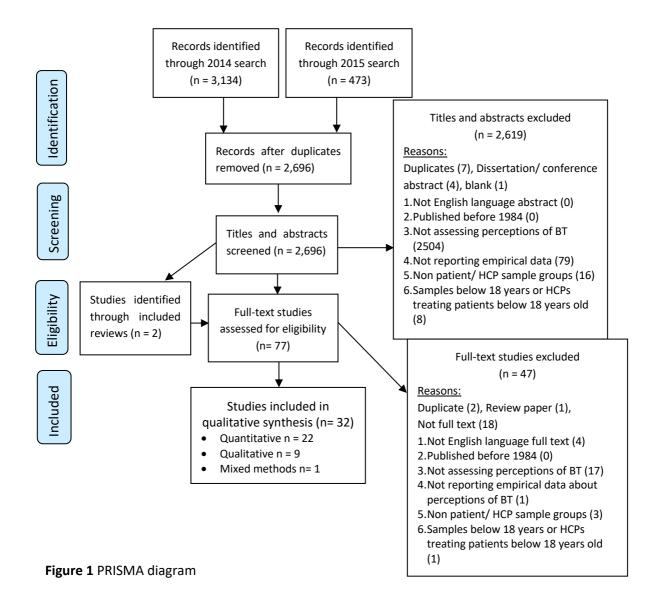
Fitzgerald et al., (1999)	Australia, Adelaide (1)	Secondary h/c	Interview	19 transfusion recipients	Age: (n) 21-30: 3 31-50: 4 51-70: 8 71-90: 4 Male 14, Female 5	Diagnoses: cancer (6), clotting disorders (2), organ failure (2), emergency (3), surgery (6)
Murphy et al., (1997)	UK, London (1)	Secondary h/c	Cross sectional	51 transfusion recipients (medical / surgical wards)	Age: 17-82 years Male 34, Female 17	
Khan et al., (2012)	UK, Scotland; Aberdeen (1)	Secondary h/c	Cross sectional	14 patients attending surgical pre-assessment clinic	None reported	
Graham et al., (1999)	Canada, Ottawa (2)	Secondary h/c	Cross sectional	80 Cardiac patients (40 PAD / 40 non-PAD)  & 73 Orthopedic patients (38 PAD / 35 non-PAD).	Age: (mean) 59.0 Cardiac PAD / 63.5 Cardiac non-PAD / 63.2 Orthopedic PAD / 71.5 Orthopedic non-PAD.  Male = 88 Cardiac PAD / 80 Cardiac non-PAD / 40 male Orthopedic PAD / 34 male Orthopedic non-PAD.	Reason: Range of surgical procedures.
Lee et al., (1998)	USA, Massachusetts & Maine (3)	Secondary h/c	Randomized between subjects design	412 patients (prior to PAD)	Age (mean) 56.05 (15.14) Female 230 Mean annual income (\$) 44,924 College education 66	Patients scheduled for autologous donation before planned surgical procedures
Lee et al., (1997)	USA, Boston (1)	Secondary h/c	Cross sectional	235 patients (prior / following PAD)	Age: (mean) 50.45 Female 63 % Mean household income = \$57993 College education 64%	Patients scheduled for autologous donation before planned surgical procedures
Court et al., (2011)	UK, Swindon (1)	Secondary h/c	Cross sectional	132 transfusion recipients 32 non-recipients (blood cross-matched)	Age: 21-84 years Male 141, Female 201	Post-operative: 66 transfusion recipients (66·7% elective) / 26 non-recipients (80·8% elective).

Moxey et al., (2005)	Australia, Hunter & Central Coast Regions (multi- site)	Primary h/c, secondary h/c, rehabilitation clinics	Interview	23 transfusion recipients 6 PAD recipients 9 other (post-surgical patients) *	Age: (n) 30–39: 0 40–49: 3 50–59: 2 60-69: 9 70–79: 18 80+: 6 Male 22, Female 16	
HCP Study	Country & sites (n)	Research setting	Study design	Samples included in analysis	Reported sample characteristics	Years of clinical experience
Hartford et al., (2015)	Mozambique (3)	Workplace (hospital)	Cross sectional	216 Physicians (94%), nurses (2%) & technicians (4%)*	Reported physicians' specialty: internal medicine (36%), surgery (34%), paediatrics (19%), anaesthesia (10%), and other (1%).	47% were postgraduate (resident) trainees
Vetter et al., (2014)	US, Birmingham Alabama (1)	Secondary h/c	Cross sectional	73 Anesthesiologists' (n=34) & surgeons (n=39)	Age: 47 (mean) in years Gender (m=68): Male 54, female 14	Post residency practice duration (mean 14 years)
Müller et al., (2014)	Netherlands (4)	Secondary h/c	Cross sectional	46 Intensive Care Unit (ICU) physicians & fellows	Age: 20–35 year 24% 36–50 year 63%, 51–65 year 13% Gender: 65% male	Critical care specialist 72% Fellow training in intensive care 28%
Heddle et al., (2012)	Canada, UK, Norway, Italy, USA (6 site: 2 in US)	Secondary h/c	Interview (n=7) & focus group (n=12)	72 in/outpatient nurses and physicians (Italy only) sampled from diverse clinical areas*		
Islam et al., (2012)	Canada, UK (multi-site)	Secondary h/c	Interview	10 ICU physicians	Gender: 9 male, 1 female	Variations in training & practice in transfusion
Francis et al., (2009)	UK, England & Scotland (multi- site)	Secondary h/c	Interview	11 ICU consultants	Gender: 10 male, 1 female Age: 36–52 years	1 to 21 years

Cozzolongo et al., (2005)	Italy, Apulia region (multi- site)	Primary h/c	Cohort study design	306 (time 1)/ 170 (time 2) primary care physicians		
D'Souza et al., (2004)	UK, London (multi-site)	Primary h/c	Mixed methods	488 GPs		
Amin et al., (2004)	Canada, five provinces (multi-site)	Sourced via Canadian Medical Association Directory (2002)	Cross sectional	45 physicians (28 internists, 10 cardiovascular surgeons & 7 haematologists)		
Leibovitz et al., (2004)	Israel (multi- site)	Secondary h/c	Cross sectional	274 physicians (79 Internists, 69 oncologists, 79 Geriatricians, 47 family physicians) 74 nurses (oncology &internal medicine wards)	Gender (n female / male): Internists 16 / 63 Oncologists 24 / 45 Geriatricians 21 / 58 Family physicians 26 / 21 Nurses 72 / 2 Age (mean): Internists 47 Oncologists 49, Geriatricians 53, Family physicians 44, Nurses 43	Years of practice (mean) Internists 20, Oncologists 21, Geriatricians 25, Family physicians 17, Nurses 20.
Lee et al., (2003)	Canada, Kingston Ontario (1)	Secondary h/c	Cross sectional	33 physicians, 43 residents (21 family medicine, 19 internal medicine & 17 anaesthesia)	Gender: 51% female  Age: (mean) 33  Family status: 54% married, 30% with children	
Graham, et al., (2002)	Canada, Ontario (8)	Secondary h/c	Interview	19 hospital chiefs or representatives from surgery (n=7), anaesthesia (n=3), transfusion medicine/hematology or laboratory medicine (n=7) and pharmacy (n=2).		

Ferguson et al., (2001)	England, Trent region (multi- site)	Primary h/c	One-way between subjects design	88 GPs, 143, Anaesthetists		
Lowe et al., (2001)	England, Trent region (multisite)	Primary h/c	Cross sectional	88 GPs, 143, Anaesthetists	Gender: 264 male, 233 female  Age (mean): 35.8	
Torella et al., (2001)	England, north- west region (multi-site)	Secondary h/c	Cohort study design	571 surgeons n per year: 151 (1990), 226 (1994) & 194 (1999) (sampled from diverse clinical areas) *		
Treloar et al., (2001)	Australia, (multi-site)	Secondary h/c	Interview	12 prominent clinicians, 12 surgeons, 14 anaesthetists		
Thonneau et al., (1991)	France, Bicetre (1)	Primary h/c	Cross sectional	6 doctors (family planning)		
Salem-Schatz et al., (1990)	USA, (3)	Secondary h/c	Cross sectional survey	76 surgeons, 46 anesthesiologists		Clinical role: n=50 attending physicians & 72 residents.

<sup>\*</sup> Decision rule applied - non-eligible samples (i.e. \*pediatricians, post-surgical patients) represent less than 50% of the total sample, data inseparable from other samples' data, therefore all data extracted.



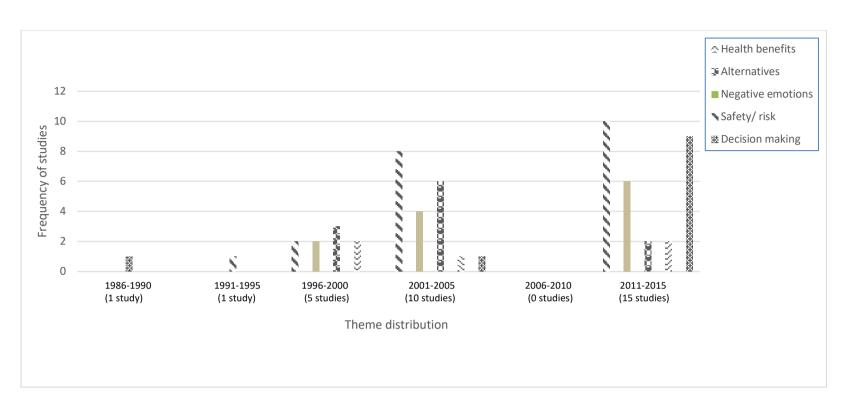
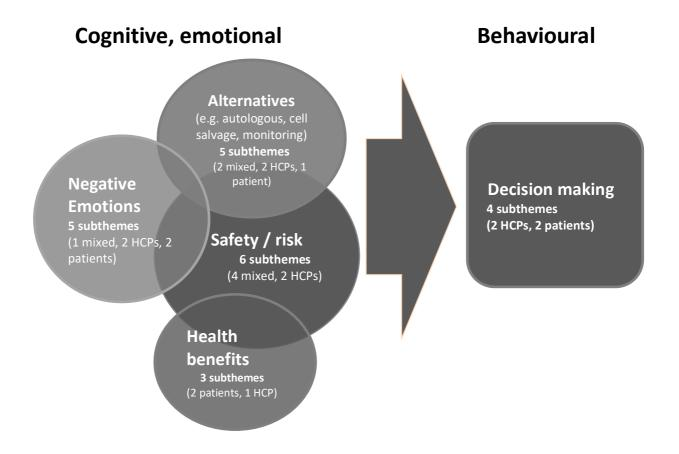


Figure 2 Reported themes of perceptions by publication years



**Figure 3** Conceptual model of blood transfusion perceptions based on qualitative synthesis of systematic review findings

Note. Text within each theme of the model shows the number of subthemes assigned to the model, at stage 1 of the synthesis, and whether these subthemes represent patients', HCPs' or mixed (both groups') perceptions.