Check for updates

RESEARCH ARTICLE

Cost-effectiveness of Microsoft Academic Graph with machine learning for automated study identification in a living map of coronavirus disease 2019 (COVID-19) research [version 1; peer review: awaiting peer review]

Ian Shemilt^{1*}, Anneliese Arno^{1*}, James Thomas¹, Theo Lorenc², Claire Khouja², Gary Raine², Katy Sutcliffe¹, D'Souza Preethy¹, Irene Kwan¹, Kath Wright², Amanda Sowden²

¹EPPI-Centre, UCL Social Research Institute, University College London, London, London, WC1H 0NR, UK ²Centre for Reviews and Dissemination, University of York, UK, York, Yorkshire, UK

* Equal contributors

First published: 19 Aug 2021, 6:210
 https://doi.org/10.12688/wellcomeopenres.17141.1

 Latest published: 19 Aug 2021, 6:210
 https://doi.org/10.12688/wellcomeopenres.17141.1

Abstract

Background: Conventionally, searching for eligible articles to include in systematic reviews and maps of research has relied primarily on information specialists conducting Boolean searches of multiple databases and manually processing the results, including deduplication between these multiple sources. Searching one, comprehensive source, rather than multiple databases, could save time and resources. Microsoft Academic Graph (MAG) is potentially such a source, containing a network graph structure which provides metadata that can be exploited in machine learning processes. Research is needed to establish the relative advantage of using MAG as a single source, compared with conventional searches of multiple databases. This study sought to establish whether: (a) MAG is sufficiently comprehensive to maintain our living map of coronavirus disease 2019 (COVID-19) research; and (b) eligible records can be identified with an acceptably high level of specificity.

Methods: We conducted a pragmatic, eight-arm cost-effectiveness analysis (simulation study) to assess the costs, recall and precision of our semi-automated MAG-enabled workflow versus conventional searches of MEDLINE and Embase (with and without machine learning classifiers, active learning and/or fixed screening targets) for maintaining a living map of COVID-19 research. Resource use data (time use) were collected from information specialists and other researchers involved in map production.

Results: MAG-enabled workflows dominated MEDLINE-Embase

Open Peer Review

Reviewer Status AWAITING PEER REVIEW Any reports and responses or comments on the

article can be found at the end of the article.

workflows in both the base case and sensitivity analyses. At one month (base case analysis) our MAG-enabled workflow with machine learning, active learning and fixed screening targets identified n=469 more new, eligible articles for inclusion in our living map – and cost £3,179 GBP (\$5,691 AUD) less – than conventional MEDLINE-Embase searches without any automation or fixed screening targets. **Conclusions:** MAG-enabled continuous surveillance workflows have potential to revolutionise study identification methods for living maps, specialised registers, databases of research studies and/or collections of systematic reviews, by increasing their recall and coverage, whilst

Keywords

reducing production costs.

Automation, systematic review, machine learning, evidence synthesis, systematic map

Corresponding author: James Thomas (james.thomas@ucl.ac.uk)

Author roles: Shemilt I: Conceptualization, Data Curation, Formal Analysis, Investigation, Methodology, Supervision, Validation, Writing – Original Draft Preparation, Writing – Review & Editing; Arno A: Conceptualization, Data Curation, Formal Analysis, Investigation, Methodology, Project Administration, Supervision, Validation, Writing – Original Draft Preparation, Writing – Review & Editing; Thomas J: Conceptualization, Data Curation, Formal Analysis, Funding Acquisition, Investigation, Methodology, Resources, Software, Supervision, Validation, Writing – Original Draft Preparation, Writing – Review & Editing; Lorenc T: Data Curation, Investigation, Methodology, Writing – Review & Editing; Khouja C: Data Curation, Investigation, Methodology, Writing – Review & Editing; Sutcliffe K: Data Curation, Investigation, Methodology, Resources, Writing – Review & Editing; Preethy D: Data Curation, Investigation, Methodology, Writing – Review & Editing; Sowden A: Conceptualization, Investigation, Methodology, Writing – Review & Editing; Sowden A: Conceptualization, Investigation, Methodology, Resources, Writing – Review & Editing; Sowden A: Conceptualization, Investigation, Methodology, Resources, Writing – Review & Editing; Sowden A: Conceptualization, Investigation, Methodology, Resources, Writing – Review & Editing; Sowden A: Conceptualization, Investigation, Methodology, Resources, Writing – Review & Editing; Sowden A: Conceptualization, Investigation, Methodology, Resources, Writing – Review & Editing; Sowden A: Conceptualization, Investigation, Methodology, Resources, Writing – Review & Editing; Sowden A: Conceptualization, Investigation, Methodology, Resources, Writing – Review & Editing;

Competing interests: No competing interests were disclosed.

Grant information: This work was supported by the Wellcome Trust [201524; an award to the Human Behaviour-Change Project]. The substantive and methodological work on the map was commissioned by the National Institute for Health Research (NIHR) Policy Research Programme (PRP) for the Department of Health and Social Care (DHSC). It was funded through the NIHR PRP contract [PR-R6-0113-11003]. The views expressed in this publication are those of the author(s) and not necessarily those of the NHS, the NIHR or the DHSC.

The funders had no role in study design, data collection and analysis, decision to publish, or preparation of the manuscript.

Copyright: © 2021 Shemilt I *et al.* This is an open access article distributed under the terms of the Creative Commons Attribution License , which permits unrestricted use, distribution, and reproduction in any medium, provided the original work is properly cited.

How to cite this article: Shemilt I, Arno A, Thomas J *et al.* **Cost-effectiveness of Microsoft Academic Graph with machine learning** for automated study identification in a living map of coronavirus disease 2019 (COVID-19) research [version 1; peer review: awaiting peer review] Wellcome Open Research 2021, 6:210 https://doi.org/10.12688/wellcomeopenres.17141.1

First published: 19 Aug 2021, 6:210 https://doi.org/10.12688/wellcomeopenres.17141.1

Improving the efficiency of evidence synthesis production workflows is an important catalyst to enabling better health decisions and outcomes. Globally, the research sector spends billions of dollars each year on identifying newly published empirical research articles for indexing in living maps, specialised registers, and tertiary databases on various topics – resources which facilitate the discovery, use and reuse of research, including prioritisation, specification, production and (continuous) updating of (living) systematic reviews. Therefore, finding sufficiently reliable, but also less costly, semi-automated ways to identify and classify studies at scale has become an active area of methods research and methodological development, with the potential to help reduce waste in research and reduce research costs worldwide.

Study identification comprises searching and selection (screening) tasks. While an array of 'human-in-the-loop' automation tools has been developed to support these tasks, uptake has so far been limited¹. Previous research has highlighted that automation tools need to have a relative advantage when compared with conventional tools and methods if they are to become widely diffused and adopted into practice^{2,3}. For screening, a critical issue is demonstrating that semi-automated workflows will maintain or improve upon the recall (sensitivity) of current practice. Researchers undertaking evidence synthesis are justifiably averse to 'missing' eligible studies (i.e. decreased recall), especially when this might reduce the credibility, reliability and/or certainty of the published findings.

Automating search tasks

To date, searching for eligible articles has relied primarily on information specialists conducting updated Boolean searches across several secondary databases, and then manually processing the retrieved bibliographic records, including deduplication between those multiple sources. This is partly because bibliographic records have, up until recently, largely been reposited in closed-access, proprietary databases. However, the idea that bibliographic records should be treated as 'commercial property' in this way is starting to erode, since it runs contrary to the principles of open science and undermines the value and impact of (publicly and privately funded) research. This erosion can be seen in recent, currently ongoing efforts to index all of the world's research in Microsoft Academic and Google Scholar databases, alongside the increasing availability of records that were once 'closed' in the open-access CrossRefand 'OpenCitation' repositories. Increasing openness of bibliographic data, combined with 'web scale' datasets of vast numbers of records, opens up new, transformational opportunities for locating research at scale. If most research is available in a single, comprehensive dataset, then the focus of information specialists' work could shift towards developing and curating highly precise, automated searches of that dataset, with the potential for large overall efficiency gains at scale.

Microsoft Academic Graph (MAG) is a large open-access dataset and repository that currently comprises over 250 million bibliographic records of scientific research articles⁴. Microsoft makes the entire MAG dataset available for third-party use under a creative commons license. During the early part of the coronavirus disease 2019 (COVID-19) pandemic, until November 2020, an updated version of the MAG dataset was released every 7 to 10 days; since then, it is updated every 14 days. A key feature of the MAG dataset is that its bibliographic records are all connected in a large network graph of conceptual, citation and other relationships. This provides an opportunity to develop tools that exploit network graph features, alongside text features, of records, to help expedite the searching process. Microsoft has recently announced the closure of Microsoft Academic. Fortunately, the organisation Our Research has announced a successor called 'OpenAlex' and is liaising with Microsoft to ensure it has comparable coverage. The Allen Institute for AI is also planning to expand its open access dataset in Semantic Scholar, so while Microsoft Academic is a major loss to open science, the move towards increasing availability of open access bibliographic information seems set to continue.

Research is needed to investigate the extent to which using the MAG dataset as a single source can improve the efficiency of study identification for living maps, registers, systematic reviews and tertiary databases of research. We have therefore been actively developing a suite of tools to enable automated searching of a local copy of the MAG dataset in EPPI-Reviewer, systematic review software that is hosted by UCL and runs in a web browser¹. These tools include a novel machine learning-based recommender model for continuous evidence surveillance (the 'AutoUpdate' model)⁵, developed in collaboration with MicrosoftTM to support the Human Behaviour-Change Project⁶ and evidence surveillance activities across the EPPI-Centre. The AutoUpdate model is trained to infer the relevance of newly published MAG records to existing living maps, registers, systematic reviews and databases of research articles that subscribe to it. This is based on a supervised dataset, comprising graph and text features from MAG records previously selected for inclusion in those resources. A 'custom search' feature is also available, enabling semi-automated searches of the updated MAG dataset using more conventional Boolean-type search strategies. This suite of tools is being used to support a portfolio of methods research projects investigating use of the MAG dataset as a single source for study identification in systematic reviews and related use scenarios.

Automating study selection tasks when updating maps and reviews

Selecting eligible articles has conventionally relied on manual screening of all unique bibliographic records, retrieved from updated searches, against pre-specified criteria. Two potential approaches to automating the study selection task involve: (1) Identifying and discarding ineligible records prior to manual screening, while retaining eligible records; and (2) Prioritising (retained) eligible records for manual screening, while

¹ There are two publicly available versions of EPPI-Reviewer. An older version, that requires the Silverlight browser plugin to run, and a newer one, that runs in any modern web browser. We refer throughout to the newer version, though the same functions are available in both.

deprioritising (retained) ineligible records. These two approaches can be applied individually or in sequence. Machine learning (ML) tools that enable both approaches have been under active development and made available in select systematic review softwares, including EPPI Reviewer7,8. For (1), binary ML classifiers can be trained to discriminate between text features of eligible and ineligible records, calibrated to a threshold score that ensures an acceptably high recall (proportion of eligible records are retained). Once calibrated, the ML classifier can then be prospectively tested and applied to update

search results to score and then retain or discard records. For (2), a rank-ordered list of (retained) records can be continuously reprioritised for manual screening by the same underlying ML classifier, incorporating 'feedback' from the growing corpus of manual screening decisions already made about eligible and ineligible records (known as 'active learning'). Published evaluations of automation tools targeting study selection tasks have typically highlighted a trade-off between marginally higher recall and lower screening workload⁸.

The urgent 'case' of COVID-19 research

The explosion, during early 2020, in the volume and rate of publication of new primary and secondary research on COVID-19 prompted various efforts to filter and organise this evidence into living maps, specialised registers, or tertiary databases. One example is a 'living map', commissioned by the UK Department of Health and Social Care, which we have been maintaining and re-publishing on a weekly basis since February 2020. Up to the end of April 2021, the living map included 52,355 bibliographic records of research articles reporting empirical primary research, modelling studies or systematic reviews on COVID-19, organised into 11 topic codes (based on the main focus of the study). Pre-prints, records of articles not reporting primary data, not relevant to/ not focused on humans, and/or not on the topic of COVID-19, are excluded. From its inception until late October 2020, the map was kept up-to-date using an entirely manual process (detailed further in 'Methods'). However, it became clear, as publication volume increased, that we would eventually be unable to maintain the map using conventional methods, within available resources. For example, during the first few weeks of producing the map, the information specialist spent 3–4 hours of time-on-task (and up to one day of elapsed time) each week on searching and deduplication tasks. During subsequent months, this increased to 1-2 days of time-on-task (and up to three days of elapsed time), thereby reducing the time available to screen and code records prior to the scheduled publication of each updated version of our living map, at the end of each week. Given these threats to sustainability, we started to consider how automation technologies could be used to make search and screening-coding procedures more efficient.

Although there is now a sizeable evidence base for the efficacy of using automation tools in health evidence synthesis, overall uptake remains limited and fragmented. One dimension of the evidence base that is currently lacking is a clearer understanding of any trade-offs between the relative advantages of using automation - potential cost and resource savings - and any impacts on evidence quality. Also, more generally, methods and tools designed to increase the efficiency of evidence synthesis production processes should more routinely be evaluated in terms of their relative efficiency, compared with current standard methods, i.e. in terms of both their costs and effects. In this context, we developed an economic evaluation to assess the costs and effectiveness of automated study identification in our living map of COVID-19 research.

Methods

Objective

This cost-effectiveness analysis (CEA) is reported in line with consolidated reporting standards for economic evaluations9. Our main objective was to investigate the effectiveness and efficiency of using semi-automated, versus manual, study identification methods to identify eligible study reports for our living map of COVID-19 research. The main purpose was to inform an operational decision about whether we should switch from using conventional Boolean searches of MEDLINE and Embase databases to using automated searches of the MAG dataset, to identify eligible study reports for the living map. The study was carried out between June 2020 and October 2020.

Comparisons

We simulated the incremental costs and effects of using eight-variant manual (comparator) or semi-automated (intervention) study identification workflows to maintain our living map for one month between 22nd June and 23rd July 2020 (Search 16 to Search 19). This period was selected because it immediately preceded the use of any automation tools in our 'live' study identification workflow, thereby providing usable data to measure or simulate the performance of the comparator (manual) workflows. Semi-automation of our 'live' workflow aimed to make the process of maintaining our living map both more efficient and more sustainable within the available resources.

Components of the eight study-identification workflows (study arms) that we compared are shown in Table 1. Each study arm is described below.

Variations between study arms reflect our primary decision point - namely, whether or not to switch to using the MAG dataset as a single source - and the different scenarios in which this decision could be implemented:

- MAG versus MEDLINE-Embase. 1.
- 2. Binary machine learning classifier versus none.
- Priority screening mode versus none. 3.
- 4. Fixed screening target (n = 1,500) versus none.
- 5. Target recall = 1.0 versus target recall = 0.95.

'Comparator A' (arm 1) corresponds to the baseline workflow that we originally used to create and update our living map; we added two further comparators (arms 2 and 3) into the analysis to enable fair comparisons of workflow performance

	Study arm	Intervention / Comparator	Search	Deduplication between sources	Deduplication against known includes / excludes	Binary machine learning Classifier	Priority screening	Fixed screen Target	Target recall
Manual workflows	1	Comparator A	MEDLINE & Embase	•	•				1.0
	2	Comparator B	MEDLINE & Embase	•	•				0.95
	3	Comparator C	MEDLINE & Embase	•	•			•	0.95
Semi-automated workflows	4	Intervention A	MEDLINE & Embase	•	•	•			0.95
	5	Intervention B	MEDLINE & Embase	•	•	•	•	•	0.95
	6	Intervention C	MAG		•				1.0
	7	Intervention D	MAG		٠	•			0.95
	8	Intervention E	MAG		•	•	•	•	0.95

Table 1. Characteristics of study arms included in the cost-effectiveness analysis.

on each of the five decision points listed above. The 'intervention' workflows (arms 4 to 8) also reflect pragmatic, real-time decisions made by our living map team, regarding which tools we wanted to adopt into our 'live' workflow, and when.

MAG versus MEDLINE and Embase

MAG. Since it lacks a Boolean search engine, each sequential update of the MAG dataset is automatically searched by deploying our AutoUpdate model. All new records published in each MAG update are scored using the model, and top-scoring records are imported into EPPI-Reviewer, where they are semi-automatically deduplicated against records already included in, or excluded from, the living map using 'manage duplicates' tools. (Note that a new deduplication tool was implemented in EPPI-Reviewer during this study; see 'Study Limitations' in the Discussion.)

To simulate the use of the MAG dataset for study arms 6 to 8, we screened (using priority screening mode in EPPI-Reviewer – see below) the records uniquely identified in the MAG dataset during the evaluation period. To construct this set for screening, we used EPPI-Reviewer (Versions 4.11.4.0 to 4.12.1.0) to semi-automatically match records identified from MEDLINE-Embase searches during the evaluation period against those identified in MAG during the same period. This time period was extended by three days to account for the 7- to 10-day lag to the release of the MAG dataset.

In practice, we switched to using MAG as a single source (replacing MEDLINE-Embase searches) from 9th November 2020 (Version 35) onwards. This was the third step of automating our 'live' workflow (Figure 1).

MEDLINE-Embase. We searched for potentially eligible records using conventional Boolean searches of MEDLINE (Ovid) and Embase (Ovid) databases each week after their weekly updates. Search strategies are available as extended data¹⁰. Retrieved records were downloaded into an EndNote library (version X9) for deduplication between the two sources, followed by deduplication against records retrieved in all previous weeks. Both stages were assisted by EndNote's semi-automated deduplication tool. The latter tasks were all undertaken by an information specialist. Next, all unique records were uploaded to EPPI-reviewer and manually screened and coded by our team of researchers, with one researcher assessing each record.

In practice, weekly searches of MEDLINE and Embase were used to identify records for potential inclusion in the Map from its inception (Search 1 – 4th March 2020 until Search 34 – 26th October 2020 (Figure 1)). We used screening data, collected from the 'live' workflow (using EPPI-Reviewer), covering the period from 22^{nd} June to 23^{rd} July 2020 (Search 16 to Search 19) to simulate study arms 1 to 5.

Binary Machine Learning Classifier versus None

A binary ML classifier¹¹, designed to distinguish between eligible title-abstract records included in (positive class) and ineligible records excluded from (negative class) our COVID-19 living map, was deployed to score new records identified from either the MAG dataset or MEDLINE-Embase databases. Records scoring above a specific threshold score were retained for screening; those scoring below the threshold were discarded. This classifier was calibrated to achieve at least 0.95 recall among MEDLINE-Embase records included

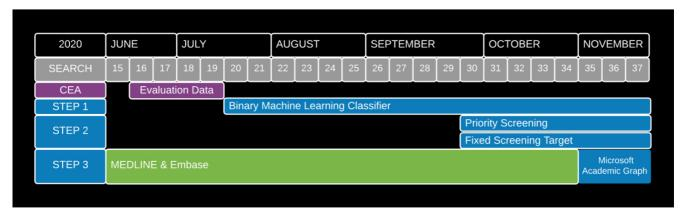


Figure 1. Timeline of automation adoption decisions.

in the map, producing a corollary workload reduction of ~30% (compared with screening all MEDLINE-Embase records). This target threshold of 0.95 recall of was set in consultation with members of the map team, reflecting our collective willingness to accept a 0.05 reduction in recall among eligible records (i.e., 'losing' 5% of eligible studies from the map), compared with screening all search results from MEDLINE and Embase. The classifier used in this simulation study was built in EPPI-Reviewer using MAG records that we had already matched against MEDLINE-Embase records screened until 15th June 2020 (Search 15). It was then deployed on MAG and/or MEDLINE-Embase records covering the evaluation period (Search 16 to Search 19), to simulate study arms 4, 5, 7 and 8 (Table 1).

In practice, an updated version of this classifier was deployed in our 'live' study-identification workflow from 20th July 2020 (Search 20) onwards. This was part of the first step of automating our 'live' workflow (Figure 1).

Priority Screening versus None

In EPPI-Reviewer's priority screening mode, retained records were manually screened for potential inclusion in our living map in prioritised rank order (highest to lowest) based on their scores assigned by the binary ML classifier, described above. The rank order of records awaiting screening was periodically automatically reprioritised based on all preceding eligibility decisions. This approach is known as active learning¹². In this study, we simulated the use of priority screening mode on MEDLINE-Embase and MAG records, identified during the Search 16 to Search 19 evaluation period.

In practice, priority screening mode was used to prioritise the retained MEDLINE-Embase or MAG records for manual screening from 28th September 2020 (Search 30) onwards. This was part of the second step of automating our 'live' workflow (Figure 1).

Fixed Screening Target versus None

When applying a fixed screening target, manual screening of records in priority screening mode was truncated after a specified target number of records had been screened. In this study and in practice, we specified an overall weekly screening target of 1,500 records. This target reflected the overall quantity of resource (researcher time-on-task) that we decided to expend on manual screening for our living map going forward. In this study, we simulated fixed screening targets in study arms 3, 5 and 8 (Table 1), using Search 16 to Search 19 data. Without fixed screening targets, manual screening of records continued until the specified target level of recall (see below) was attained among eligible records in the work-flow (study arms 1, 2, 4, 6 and 7). For example, when target recall = 1.0, we continued until all records had been screened.

In practice, we introduced this fixed weekly screening target from 28th September 2020 (Search 30) onwards, in conjunction with starting to use priority screening mode. This was, therefore, also part of the second step of automating our 'live' workflow (Figure 1).

Target Recall = 1.0 versus Target Recall = 0.95

When target recall = 1.0 (study arms 1 and 6 - Table 1), the objective of the screening workflow is to identify 100% of new eligible records that have been retained from either MEDLINE-Embase (study arm 1) searches or the MAG dataset (study arm 6), to be added to the living map. When target recall = 0.95 (study arms 2 through 5, 7 and 8), this objective is relaxed, and we are willing to 'lose' 5% of new eligible records from the living map. In this study, we simulated the specified target recall in each study arm, using Search 16 to Search 19 data.

In practice, we implicitly adopted target recall of 0.95 when implementing the binary ML classifier from 20th July 2020 (Search 20) onwards. As such, this was also part of the first step of automating our 'live' workflow (Figure 1).

Analytic framework

We conducted this cost-effectiveness analysis (CEA) by using a simple decision modelling framework to simulate the incremental costs (resource use) and effects (workflow performance) of using each of the eight variant workflows (Table 1) to maintain our living map of COVID-19 research. We have previously applied the same, transferable model-based economic evaluation framework to assess the cost-effectiveness of using different screening methods in a 'case study' systematic review of the effects of undergraduate medical education¹³.

Analytic perspective and time horizon

This CEA adopted a single payer perspective, because all costs associated with maintaining our living map were incurred by university employers (with income derived from a research grant). The time horizon was four weeks and, therefore, no discount rates were applied to estimated costs or effects.

Measurement of effectiveness

The outcome measure of benefit was the number of eligible records 'saved' from inappropriate exclusion from our living map¹³. We estimated the recall of each workflow (study arm) against a 'gold standard' dataset of eligible ('include') records assembled by combining (i) the total number of 'includes' identified from screening 100% of MEDLINE-Embase records (Search 16 to Search 19); and (ii) the total number of includes identified from screening the further set of 1,500 MAG records (out of 4,917 total) identified by our 'custom search' of the MAG dataset (available as extended data¹⁰). In addition to the recall of each workflow, we also estimated its precision and corollary impact on screening workload (number of records screened). This analysis was carried out in Microsoft Excel, version 16.51.

Estimating resources and costs

Resource use was measured as the total time (hours) spent by our information specialists and screen-coding team on completing the manual tasks in each workflow (study arm). For workflows (study arms) that included Boolean searches of MEDLINE and Embase databases, we estimated the timeon-task spent each week by conducting interviews with the information specialists who alternately completed these tasks in our 'live' workflow. For workflows that used MAG searches, we recorded the time-on-task spent on deduplication each week after implementing the 'switch' to MAG as a single source in our 'live workflow'. For all workflows, researchers recorded time-on-task spent screening records in our 'live' workflow using a simple data collection form (available as extended data¹⁰). We then used the collected data to estimate the time-on-task needed to screen 100 records in each specific workflow (base-case analysis) and applied these estimates to the total number of records screened in each simulated workflow, to estimate total time-on-task in hours (total resource use).

An illustrative UK unit cost was obtained from 2020–21 salary scales, published by University College London¹⁴. We selected the hourly rate, including London allowance, August 2020 for Spine Point 46, Grade 9 on the UCL non-clinical grade structure. This study was partly funded by a joint UCL-Monash PhD Studentship, and therefore an equivalent illustrative Australian unit cost was selected from Monash University 2020-21 salary scale¹⁵, specifically, the mid-point (salary step 4) of academic level B. All cost estimates are, therefore, reported using both 2020 UK GBP (£) and 2020 AUD (\$). The total cost of running each workflow was then calculated by multiplying the estimates of total time-on-task (hours) by the UK and Australian unit costs (per hour).

Combining costs and effects

Cost-effectiveness was defined as the incremental cost per eligible study report (record) 'saved' from inappropriate exclusion from our living map, compared with current practice, i.e. study arm 1 (comparator A) (i.e. an incremental cost-effectiveness ratio, or ICER¹³). ICERs could, therefore, in principle, be calculated for any workflow (study arm) that had both higher costs and higher recall, or lower costs and lower recall, compared with current practice (arm 1). If a workflow had both lower costs and higher recall compared with current practice, then this workflow would 'dominate' current practice (arm 1) in cost-effectiveness terms, and no ICER would be calculated.

Analytic assumptions

Our decision to conduct a CEA reflected our interest in achieving a specified unit of output (namely, an eligible study report (record) 'saved' from inappropriate exclusion) at the lowest cost, in terms of the resource use associated with this unit of output (effect). Our CEA (base-case analysis) incorporated the following assumptions:

- The inclusion rate (precision) in the study arm 3 (comparator C) workflow, with a fixed screening target, was equal to the overall inclusion rate (precision) observed, in practice, in the study arm 1 (comparator) workflow. The implicit assumption here is that eligible records are distributed at random among a set of bibliographic records screened-coded at quasi-random (i.e. alphabetical order).
- The inclusion rate (precision) in study arms 6 to 8 (interventions C, D and E) workflows, with respect to eligible MAG records also indexed in MEDLINE-Embase, was 0.5. This level of precision is equal to the overall inclusion rate (precision) observed in practice when screening the further set of 1,500 MAG records from the evaluation period identified by our 'custom search' of the MAG dataset. This pragmatic assumption contributed to the simulated overall precision of the arm 6, 7 and 8 workflows in our base-case analysis; and we investigated the impact of varying overall precision, between plausible values, using a sensitivity analysis on arm 8 (described below).
- In study arms 7 and 8 (interventions D and E), the % distribution of hypothetical extra ineligible MAG records between those 'retained' and those 'discarded' after deployment of the binary ML classifier was the same as the % distribution of all ineligible MAG records between 'retained' and 'discarded' with respect to Searches 16, 17, 18 and 19 screening data. Again, this pragmatic assumption contributed to the simulated overall precision of the arm 6, 7 and 8 (interventions C, D and E) workflows, in our

base-case analysis. The impact of varying precision was investigated using a sensitivity analysis on arm 8 (described below).

Sensitivity analyses

We conducted two simple, deterministic univariate sensitivity analyses. In the first sensitivity analysis, time-on-task needed to screen 100 records was held constant between the compared workflows. This pre-specified sensitivity analysis was conducted because we judged that variation between study arms, in this measure of resource use, could feasibly be influenced by factors other than the impact of the specified components of each workflow under investigation. In the second sensitivity analysis, we investigated the impact of varying the estimated precision of the study arm 8 workflow (intervention) between plausible lower- and upper-limit values. This post-hoc sensitivity analysis was conducted based on the fluctuating pattern of precision that we observed in practice in our 'live' study identification workflow after switching to use of the MAG dataset as a single source (see 'Results' and 'Discussion'). It was conducted on arm 8 because this simulated workflow was closest to the final MAG-enabled workflow that we deployed in practice.

Results

Our full study dataset, including input data for all parameters, computational formulae and results (summarised below), is available as underlying data¹⁰.

Effectiveness

Table 2 shows the recall (versus gold standard), precision and incremental effectiveness of each simulated workflow (study arms 1-8) (base-case analysis). Compared with workflows incorporating conventional searches of MEDLINE and Embase (arms 1-5), those workflows using MAG as a single source

(arms 6-8) had both higher recall and higher precision, saving up to 678 eligible records (arm 6) from inappropriate exclusion from our living map during the four-week study period, as compared with current standard practice (arm 1). These results also show that the use of automation technologies in workflows without MAG increased precision at the cost of reduced recall.

Costs

Table 3 shows the resource use, total costs and incremental costs of each simulated workflow (arms 1-8) (base-case analysis). Incorporating use of automation technologies (arms 4-8), fixed screening targets (arms 3, 5 and 8) and relaxed target recall (arms 2-5, 7 and 8) all resulted in lower screening workloads, and therefore, lower total costs, compared with workflows not using these tools and targets. Lower total costs associated with workflows using MAG as a single source (arms 6-8) were primarily driven by eliminating time spent on searching MEDLINE and Embase and deduplication between these two sources, alongside changes in screening-coding workload. In addition, researcher time on task was decreased in semiautomated workflows compared with baseline, demonstrating efficiency gains when using the automation tools of interest. These were not, however, the primary drivers of cost savings (see Sensitivity analyses).

Cost-effectiveness

Cost-effectiveness results (base-case analysis) are plotted on the cost-effectiveness plane shown in Figure 2. Comparator A (arm 1), our original (comparator) workflow, comprising conventional searches of MEDLINE and Embase with no automation or fixed screening targets is plotted at the origin of the cost-effectiveness plane (Figure 2). The incremental costs and effectiveness of the other workflows are plotted in comparison to Comparator A (arm 1).

Table 2. Effectiveness results.

	Study arm	Comparator/ Intervention	Recall*	Precision**	Incremental effectiveness***
Manual	1	Comparator A	0.83	0.40	-
	2	Comparator B	0.79	0.40	-180
	3	Comparator C	0.55	0.40	-1243
p	4	Intervention A	0.79	0.55	-167
Semi-automated	5	Intervention B	0.79	0.57	-194
	6	Intervention C	0.99	0.50	678
	7	Intervention D	0.94	0.52	469
	8	Intervention E	0.94	0.86	469

* Recall is the number of eligible records identified divided by the total eligible records from the constructed 'gold standard' recall, which included both MAG-identified and MEDLINE-Embase identified eligible records

 $\ast\ast$ Precision is the number of records included divided by the number of records screen-coded

 $\star\star\star$ incremental effectiveness refers to the number of eligible records identified compared to baseline workflow

	Study arm	Comparator/ Intervention	Resource use (hours)	Total cost	Incremental cost		
Manual	1	Comparator A	234.08	£7,052.72	-		
	2	Comparator B	223.18	£6,724.53	-£328.19		
	3	Comparator C	158.45	£4,774.01	-£2,278.71		
Semi-automated	4	Intervention A	150.03	£4,520.48	-£2,532.25		
	5	Intervention B	146.71	£4,420.50	-£2,632.22		
	6	Intervention C	184.67	£5,564.24	-£1,488.48		
	7	Intervention D	168.92	£5,089.56	-£1,963.16		
	8	Intervention E	128.57	£3,873.71	-£3,179.01		

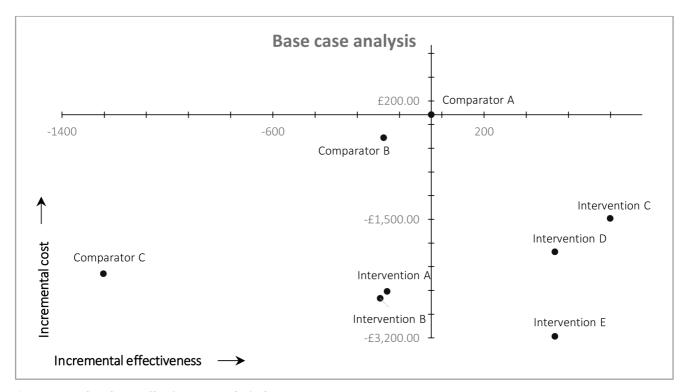


Figure 2. Results of cost-effectiveness analysis (base case).

Table 3. Cost results.

All workflows using MAG as a single source (Interventions C, D, and E) are plotted in the south-east quadrant of Figure 2 because they resulted in both higher recall and lower total costs compared with the arm 1 (Comparator A). MAG-enabled workflows, therefore, dominate the original MEDLINE-Embase workflow in cost-effectiveness terms. All other workflows (Comparators B and C, Interventions A and B) are plotted in the south-west quadrant of Figure 2 because they all resulted in lower recall, but also lower costs (due to reduced screening workload and/or higher precision), compared with arm 1.

Workflows using automation without MAG (Interventions A and B) resulted in ~4% reduction in overall recall, compared with arm 1, with lower overall costs. Comparators B and C (arms 2 and 3) resulted ~4% and ~28%, respectively, reduction in recall compared with arm 1, again with lower overall costs.

Sensitivity analyses

Time on task. In the deterministic univariate sensitivity analysis in which time on task was held constant between study arms, we used the overall mean time on task among all arms. In this

scenario, the overall findings were unchanged: MAG-enabled workflows (Interventions C, D, and E) still dominated current practice (Comparator A/arm 1) (south-east quadrant). The other workflows still resulted in lower recall and lower costs (south-west quadrant) compared with current practice (Comparator A/arm 1). The results of this first sensitivity analysis are illustrated in Figure 3.

Precision. In the post-hoc deterministic univariate sensitivity analysis on precision (Figure 4 and Figure 5), we used 0.55 and 0.72 as the plausible lower and upper limit values of precision in the arm 8 (intervention E) MAG-enabled workflow. These values are based on the lower and upper limits of the 95% confidence interval of precision observed in practice in our 'live' map workflow, which were 0.55 and 0.74 (see 'Discussion'). The upper limit value used in the sensitivity analysis is slightly lower than the upper limit of the 95% confidence interval observed in practice, because 0.72 was the maximum precision that could be achieved in the simulated arm 8 workflow (i.e., 4,313 was the total number of eligible records identified by the custom search of MAG). It was not, however, the maximum precision observed in practice (see 'Discussion'). Lowering precision to 0.55 inevitably reduced the simulated recall of arm 8 (intervention E); in this scenario the workflow identified 335 fewer records, compared with arm 1 (current practice). This decrease in recall shifted the result for study arm 8 from the south-east quadrant of the cost-effectiveness plane (dominant) into the south-west

quadrant (lower recall, lower costs) (Figure 4). We therefore estimated the threshold level of precision at which arm 8 moved from dominant to non-dominant, versus arm 1 (current practice), which was 0.61.

Discussion

Given the downstream impacts of evidence outputs – e.g., updated best practice recommendations which impact outcomes for patients, populations, caregivers, and many others – producers of evidence synthesis understandably have rigorous standards for the evidence they produce and disseminate. Therefore, before suggesting changes to standard practice, there is a need to demonstrate that automation of study identification workflows have a relative advantage, compared with current practice for updating living maps, systematic reviews, specialised registers and tertiary databases of research needs. There is also a need to demonstrate alignment with the values and practices of producers of evidence synthesis¹. This includes the high value placed on performing a systematic search that attempts to identify all – or more realistically the vast majority – of study reports that would meet the eligibility criteria.

Our simulation was designed to investigate the effectiveness and efficiency of using semi-automated, versus manual, methods for identifying eligible study reports for our living map of COVID-19 research, using a cost-effectiveness analysis framework. The study was primarily undertaken to inform a decision about whether or not to switch to using automated searches

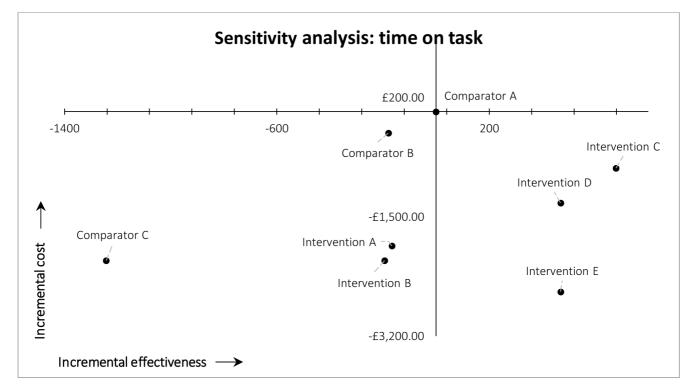


Figure 3. Results of cost-effectiveness sensitivity analysis for time on task.

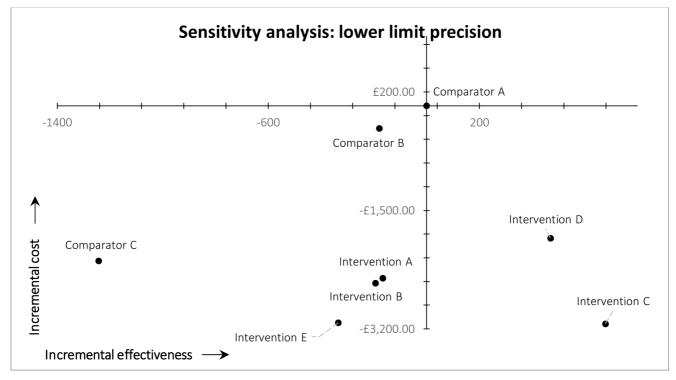


Figure 4. Results of cost-effectiveness sensitivity analysis for precision, lower limit.

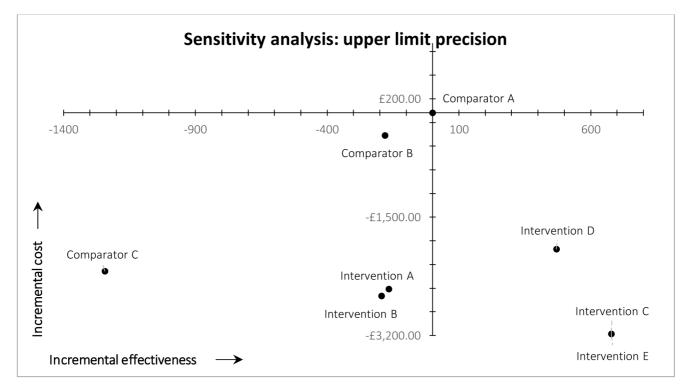


Figure 5. Results of cost-effectiveness analysis for precision, upper limit.

of the MAG dataset, replacing the conventional weekly searches of MEDLINE and Embase databases, in our 'live' study identification workflow. Our principal findings were that:

- Automated update searches of the MAG dataset had higher recall, compared with conventional MEDLINE-Embase searches;
- Workflows using MAG with automation tools resulted in both higher recall and lower costs, compared with use of MEDLINE-Embase without automation tools; and
- Automation tools alone (without MAG; with or without relaxed screening targets) resulted in both lower recall and lower costs, highlighting the trade-off that is typically seen when deploying such tools to support study selection (screening) in evidence synthesis workflows.

Based on these findings, we decided to adopt a MAG-enabled workflow to maintain our living map of COVID-19 research from November 2020 onwards. The workflow initially incorporated: (i) automated searches of each update of the MAG dataset using our AutoUpdate model (see 'Methods'); (ii) automatic pre-filtering out of MAG records that are pre-prints or from other 'always excluded' sources; (iii) semi-automated deduplication of new, top scoring records against existing records already retrieved by previous searches; (iv) application of the binary ML classifier (calibrated to target recall = 0.95); (v) priority screening mode; and (vi) a weekly screening target of 1,500 records.

Since adopting the MAG-enabled workflow, we have continued to monitor workflow precision and the numbers of included records (with the fixed 1,500 record weekly target) on a weekly basis. These data are shown in Figure 6, which includes weekly figures for each version of the living map since its inception. As soon as we adopted the MAG-enabled workflow in practice (Version 36), the updating cadence of the MAG dataset lengthened, with a new release approximately every 14 days (instead of the previous every 7 to 10 days). The fluctuating pattern of precision (and numbers of included records) over time that we observed in practice, shown in Figure 6, primarily reflects this lengthened updating cadence: workflow precision is typically high (sometimes extremely high) immediately after new records from each MAG update have been added into the workflow; and then precision falls (often sharply) in the next week(s), before increasing again (often sharply) once new records from the next MAG update have been added.

Up to Version 47 – when we extracted values of the 95% confidence intervals of precision for use in the sensitivity analyses – cumulative precision of the deployed MAG-enabled workflow (with ML tools and a fixed screening target) was 0.65 (95% CI: 0.55 to 0.74); rising to 0.68 (95% CI: 0.60 to 0.75) by Version 52 (12 months after the inception of our living map). Notably, the latter figures are very close to the simulated precision of the arm 8 (intervention E) MAG-enabled workflow in our base-case analysis (0.68), and they are also just above the estimated threshold level of precision (0.61) at which this workflow moved from its dominant to non-dominant position, versus the baseline manual workflow.

Overall, these findings and monitoring data demonstrate the clear potential of our novel workflow, which combines automated searching of the MAG dataset with the use of ML tools, to improve the effectiveness and efficiency of study identification workflows for living maps of research and related evidence synthesis. However, the development and diffusion of this novel approach to searching for and selecting studies is still at a relatively early stage. Further evaluations of the performance of this approach for continuous updating of living maps, specialised registers and tertiary databases of research evidence (as well as for individual systematic reviews), are therefore needed in order to build on and potentially corroborate the

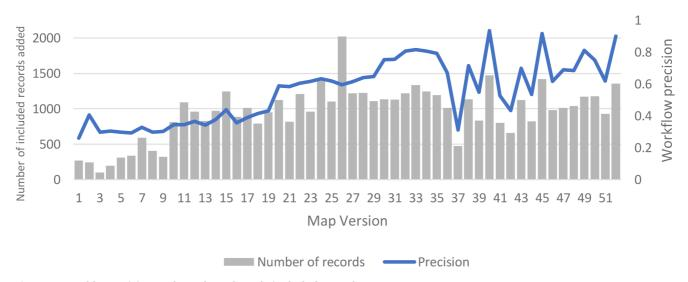


Figure 6. Weekly precision and number of newly included records.

promising findings of this study. However, in order to achieve the potential of MAG-enabled workflows to produce millions of dollars of accrued efficiency gains across the health evidence ecosystem when implemented at scale, it is *essential* that the MAG dataset, or its successor 'OpenAlex', can continue to be regularly updated with new research publications in perpetuity.

Future research and development priorities

The tools for searching MAG and using the AutoUpdate models are available in EPPI-Reviewer and can be accessed by other teams wanting to explore the potential value of automated searching. We would particularly welcome collaboration with organisations interested in developing and testing MAG-enabled workflows for efficient study identification at scale. For example, we are currently working with the Cochrane Central Executive Team and Cochrane Review Groups to investigate the potential of automated searching of the MAG dataset as a source for: (i) maintaining the Cochrane COVID-19 Study Register; (ii) maintaining Cochrane Specialised Registers of Controlled Trials; and (iii) updating Cochrane (living) systematic reviews. As well as improving the efficiency of Cochrane study identification systems and workflows, our shared aim, with Cochrane, is to reduce the current duplication of effort between our living map of COVID-19 research and the Cochrane COVID-19 Study Register (which, as highlighted in the 'Introduction' are two of many overlapping living maps, registers or databases of COVID-19 research evidence currently being maintained globally).

We are also currently undertaking further steps to try to improve the overall precision of our live MAG-enabled work-flow, including 'smoothing out' the fluctuating precision that we have so far observed in practice (Figure 6).

One aspect we are aiming to address is the issue of fully non-English titles and abstracts. While screening the set of 1,500 (out of 4,917 total) 'Search 16 to Search 19' MAG records identified by our 'custom search' of the MAG dataset for evaluation purposes, we noticed that a non-trivial proportion have fully non-English titles and abstracts; many of these met our map inclusion criteria. We therefore conducted an analysis, based on further manual coding, which revealed that the actual prevalence of fully non-English titles and abstracts among this set of records was 25% (380 of 1,500). This may expose a geographical or language bias in standard databases and suggest that use of a more geographically agnostic dataset could help to overcome this limitation. However, in practice we have observed a much lower prevalence of fully non-English title-abstract records among those MAG records screened-coded in our 'live' map workflow since we switched to using MAG as a single source, even after incorporating our 'custom search' strategy (extended data¹⁰). Further investigations have revealed this is due to non-English language records being both discarded after scoring by the binary ML classifier (i.e. they fall below the calibrated threshold score) and also de-prioritised in the list of records to be manually screened by active learning, both of which currently use an algorithm that is exclusively based on the text features (and not graph features) of candidate records.

We plan to address this limitation in our 'live' map workflow by automatically identifying and translating all non-English language records into English language before submitting them for scoring by the binary ML classifier.

Other current priorities for research and development of automation technologies to support study identification in the COVID-map include: the use of Bidirectional Encoder Representations from Transformers (BERT) models for automated assignment of topic codes to eligible (and possibly ineligible) MAG records, and the potential reuse of eligibility decisions made about records screened for the Cochrane COVID-19 Study Register to automatically retain or discard the same records from our living map screening-coding workflow. The latter is another component of our joint initiative with Cochrane, aiming to reduce duplication of effort between workflows used to maintain our living map and the Cochrane COVID-19 Study Register.

Study limitations

The main limitation of this study is that we were unable to precisely simulate all components of the MAG-enabled study identification workflow that we have subsequently implemented in practice. Specifically, it was not feasible to incorporate use of the AutoUpdate model, which is (prospectively) deployed in automated update searches of the MAG dataset in our 'live' workflow, into our (retrospective) simulation. However, this limitation is partly offset by the similar overall levels of performance between our 'live' MAG-enabled workflow, which was consistent with the performance predicted by our simulated arm 8 workflow (which was closest to the workflow implemented in practice). Also, the automatic pre-filter that we developed and implemented in our 'live' workflow (described above) was developed based on the results of this study, so was unavailable for use during this study.

A second limitation is that, like most model-based economic evaluations, we needed to make explicit analytic assumptions in the absence of data inputs for some model parameters (see 'Methods', 'Analytic Assumptions'). Because this limitation reduces certainty in some model parameters, it could also reduce overall certainty of our model outputs: estimates of costs and effects. However, concern due to this limitation is offset by the consideration that all model parameters were either (i) populated by data inputs collected from our 'live' map screening-coding workflow, (ii) underpinned by conservative assumptions, or (iii) underpinned by reasonable assumptions that were tested in our sensitivity analyses.

A third limitation is that, due to limited resources, we decided to stop after screening (for evaluation purposes) the top ranked (using active learning) 1,500 records out of almost 5,000 MAG records identified by our 'custom search' of the MAG dataset (see 'Methods'). Consequently, our analysis is likely to have underestimated both gold standard recall and the recall of the simulated MAG-enabled workflows against this gold standard, and to have overestimated the recall of the baseline workflow versus the gold standard. However, this limitation also means that our simulated effectiveness (and cost-effectiveness) results, which already show that workflows featuring automated MAG searches had higher recall than those featuring conventional MEDLINE-Embase searches, are likely to be conservative.

It should also be noted that, by the time we deployed the live system, a new deduplication algorithm that is considerably more accurate than that available in EndNote had been implemented in EPPI-Reviewer and was available for use in the live MAG workflow. This will have made the implementation of the work more efficient, as had it been available earlier, the deduplication task would have been less onerous. While this may have had a small impact on the CEA, we have not attempted to quantify the time differential between deduplication in the two environments. Finally, it should be noted that the UK and Australian unit costs that we selected as data inputs to the CEA are illustrative. Selection of higher (or lower) unit costs would have resulted in larger (or smaller) differences between study arms in estimated costs. However, this would not have altered the principal findings of our analysis. We have also separately reported unit costs and quantities of resource use (researcher time-on-task), to enable our results to be recalculated using unit costs applicable to different settings.

Conclusions

This study has demonstrated the promise of using automated searching of the MAG dataset with machine learning tools to improve the efficiency of evidence synthesis study identification workflows at scale, by increasing their recall and precision, and reducing production costs.

Data availability

Underlying data

Open Science Framework: Cost-effectiveness of MAG and automation for maintenance of a living Covid-19 map. https://doi.org/10.17605/OSF.IO/24W53¹⁰

This project contains the following underlying data:

- Time on task data.csv (De-identified time on task data collected from the screen-coders)
- Base case analysis data.csv (All values used in costeffectiveness calculations)
- Sensitivity analysis Precision.csv (All values used in calculations assessing the impact of precision on the cost-effectiveness analysis)
- Sensitivity analysis Time on task (All values used in the calculations assessing the impact of time on task on the cost-effectiveness analysis)

Extended data

8.

Open Science Framework: Cost-effectiveness of MAG and automation for maintenance of a living Covid-19 map. https://doi.org/10.17605/OSF.IO/24W53¹⁰.

This project contains the following extended data:

- CHEERS Checklist.pdf (Completed checklist of Consolidated health economic evaluation reporting standards (CHEERS))
- Search strategies.docx (Links to MEDLINE and Embase search strategies; MAG custom search strategy)
- Time log workbook.xlsx (Workbook provided to screen-coders to collect time on task information)

Data are available under the terms of the Creative Commons Zero "No rights reserved" data waiver (CC0 1.0 Public domain dedication).

References

- O'Connor AM, Tsafnat G, Gilbert SB, et al.: Still moving toward automation of the systematic review process: a summary of discussions at the third meeting of the International Collaboration for Automation of Systematic Reviews (ICASR). Syst Rev. 2019; 8(1): 57.
 PubMed Abstract | Publisher Full Text | Free Full Text
- Arno A, Elliott J, Wallace B, et al.: The views of health guideline developers on the use of automation in health evidence synthesis. Syst Rev. 2021; 10(1): 16. PubMed Abstract | Publisher Full Text | Free Full Text
- Thomas J: Diffusion of innovation in systematic review methodology: why is study selection not yet assisted by automation? OA Evidence-Based Medicine. 2013; 1(2): 12.
 Publisher Full Text
- Sinha A, Shen Z, Song Y, et al.: An Overview of Microsoft Academic Service (MAS) and Applications. In Proceedings of the 24th International Conference on World Wide Web. Association for Computing Machinery: Florence, Italy. 2015; 243–246.
 Publisher Full Text
- Tenti P, Borzeshi EZ, Mendels O: Developing and Deploying a Recommender Model for Continuous Systematic Literature Reviews. 2021. Reference Source
- Michie S, Thomas J, Aonghusa PM, et al.: The Human Behaviour-Change Project: An artificial intelligence system to answer questions about changing behaviour [version 1; peer review: not peer reviewed]. Wellcome Open Res. 2020; 5: 122.
 PubMed Abstract | Publisher Full Text | Free Full Text
- Marshall IJ, Wallace BC: Toward systematic review automation: a practical guide to using machine learning tools in research synthesis. Syst Rev. 2019; 8(1): 163.
 PubMed Abstract | Publisher Full Text | Free Full Text

- identification in systematic reviews: a systematic review of current approaches. Syst Rev. 2015; 4(1): 5. PubMed Abstract | Publisher Full Text | Free Full Text 9. Husereau D, Drummond M, Petrou S, et al.: Consolidated health economic
- evaluation reporting standards (CHEERS) statement. Cost Eff Resour Alloc. 2013; 11(1): 6.
 PubMed Abstract | Publisher Full Text | Free Full Text

O'Mara-Eves A, Thomas J, McNaught J, et al.: Using text mining for study

- 10. Arno A: Cost-effectiveness of MAG and automation for maintenance of a living Covid-19 map. 2021. http://www.doi.org/10.17605/OSF.IO/24W53
- Gusenbauer M, Haddaway NR: Which academic search systems are suitable for systematic reviews or meta-analyses? Evaluating retrieval qualities of Google Scholar, PubMed, and 26 other resources. Res Synth Methods. 2020; 11(2): 181–217.
 PubMed Abstract | Publisher Full Text | Free Full Text
- Thomas J, McNaught J, Ananiadou S: Applications of text mining within systematic reviews. Res Synth Methods. 2011; 2(1): 1–14. PubMed Abstract | Publisher Full Text
- Shemilt I, Khan N, Park S, *et al.*: Use of cost-effectiveness analysis to compare the efficiency of study identification methods in systematic reviews. *Syst Rev.* 2016; 5(1): 140.
 PubMed Abstract | Publisher Full Text | Free Full Text
- 2020/21 UCL Non-clinical grade structure with spinal points. 2021; [15 March 2020].
 Reference Source
- 15. Academic Staff Annual Salary Rates. 2021; [15 March 2020]. Reference Source