#### **Journal of Evolutionary Biology**



# THE LOCUS OF SEXUAL SELECTION: MOVING SEXUAL SELECTION STUDIES INTO THE POST-GENOMICS ERA

Journal:	Journal of Evolutionary Biology
Manuscript ID:	JEB-2014-00753.R2
Manuscript Type:	Reviews
Date Submitted by the Author:	n/a
Complete List of Authors:	Wilkinson, Gerald; University of Maryland, Biology Breden, Felix; Simon Fraser University, Biological Sciences Mank, Judith; University College London, Department of Genetics, Evolution and Environment Ritchie, Mike; University of St Andrews, School of Biology Higginson, Andrew; University of Bristol, Biological Sciences Radwan, Jacek; Adam Mickiewicz University, Institute of Environmental Biology; Jaquiery, Julie; Universityof Rennes 1, Institute of Environmental Biology Salzburger, Walter; University of Basel, Zoological Institute Arriero, Elena; Universidad Complutense de Madrid, Departamento de Zoologia y Antropologia Fisica Barribeau, Seth; ETH Zürich, Institute of Integrative Biology; East Carolina University, Biology Phillips, Patrick; University of Oregon, Center for Ecology and Evolutionary Biology Renn, Susan; Reed College, Biology Rowe, Locke; University of Toronto, Ecology and Evolutionary Biology
Keywords:	Transcriptome, candidate gene, resequencing, forward genetics, reverse genetics, cis-regulation, GWAS

SCHOLARONE™ Manuscripts

3

7

## THE LOCUS OF SEXUAL SELECTION: MOVING SEXUAL SELECTION

## 2 STUDIES INTO THE POST-GENOMICS ERA

4 Gerald S. Wilkinson<sup>1†</sup>, Felix Breden<sup>2</sup>, Judith E. Mank<sup>3</sup>, Michael G. Ritchie<sup>4</sup>, Andrew D.

- 5 Higginson<sup>5</sup>, Jacek Radwan<sup>6</sup>, Julie Jaquiery<sup>7</sup>, Walter Salzburger<sup>8</sup>, Elena Arriero<sup>9</sup>, Seth M.
- 6 Barribeau<sup>10.11</sup>, Patrick C. Phillips<sup>12</sup>, Suzy C.P. Renn<sup>13</sup>, and Locke Rowe<sup>14</sup>

<sup>1</sup>Department of Biology, University of Maryland, College Park, MD 20742 USA; <sup>2</sup>Department of

- 9 Biological Sciences, Simon Fraser University, Burnaby, B.C., V5A 1S6, Canada; <sup>3</sup>Department of
- 10 Genetics, Evolution and Environment, University College London, London, WC1E 6BT, UK;
- <sup>4</sup>Centre for Biological Diversity, University of St Andrews, St Andrews, Fife, Scotland KY16 9TH,
- 12 UK; <sup>5</sup>School of Biological Sciences, University of Bristol, Bristol BS8 1TQ, UK; <sup>6</sup>Institute of
- 13 Environmental Biology, Adam Mickiewicz University, 61-614 Poznan, Poland; <sup>7</sup>University of
- 14 Rennes 1, CNRS UMR 6553 EcoBio, 35042 Rennes, France; <sup>8</sup>Zoological Institute, University of
- 15 Basel, 4051 Basel, Switzerland; <sup>9</sup>Departamento de Zoologia y Antropologia Fisica, Universidad
- 16 Complutense de Madrid, 28040 Madrid, Spain; <sup>10</sup>Institute of Integrative Biology, ETH Zürich,
- 17 8092, Zürich, Switzerland; <sup>11</sup>current address: Department of Biology, East Carolina University,
- 18 Greenville, NC 27858 USA; <sup>12</sup>Institute of Ecology and Evolution, University of Oregon, Eugene,
- 19 OR 97403 USA; <sup>13</sup>Department of Biology, Reed College, Portland, OR 97202 USA;
- <sup>14</sup>Department of Ecology and Evolutionary Biology, University of Toronto, Toronto, M5S 3B2
- 21 Canada

22

- <sup>†</sup>Corresponding author: Department of Biology, University of Maryland, College Park, MD 20742
- 24 USA; email: wilkinso@umd.edu; tel: 301-405-6942; fax: 301-314-9358
- 25 Running title: Genomics of sexual selection

### **Abstract**

Sexual selection drives fundamental evolutionary processes such as trait elaboration and speciation. Despite this importance, there are surprisingly few examples of genes unequivocally responsible for variation in sexually selected phenotypes. This lack of information inhibits our ability to predict phenotypic change due to universal behaviors, such as fighting over mates and mate choice. Here, we discuss reasons for this apparent gap and provide recommendations for how it can be overcome by adopting contemporary genomic methods, exploiting underutilized taxa that may be ideal for detecting the effects of sexual selection, and adopting appropriate experimental paradigms. Identifying genes that determine variation in sexually selected traits has the potential to improve theoretical models and reveal whether the genetic changes underlying phenotypic novelty utilize common or unique molecular mechanisms. Such a genomic approach to sexual selection will help answer questions in the evolution of sexually selected phenotypes that were first asked by Darwin and can furthermore serve as a model for the application of genomics in all areas of evolutionary biology.

- Keywords: Transcriptome, candidate gene, resequencing, forward genetics, reverse genetics,
- 42 cis-regulation, GWAS

45

46

47

48

49

50

51

52

53

54

55

56

57

58

59

60

61

62

63

64

65

66

67

68

## Introduction

Sexual selection is a powerful evolutionary force that can drive trait diversification within and among species (Andersson, 1994, Darwin, 1871), accelerate rates of molecular evolution (Aquade, 1999, Swanson & Vacquier, 1995, Swanson & Vacquier, 2002), and promote speciation (Kraaijeveld et al., 2011, Panhuis et al., 2001, Ritchie, 2007, but see Servedio & Bürger, 2014). Sexual selection arises from competition for mates or their gametes when individuals with some trait variants outcompete members of the same sex, either directly or by virtue of being more attractive to the opposite sex (Darwin, 1871, Parker, 1970). These processes may lead to the evolution of sexually selected traits, usually in the male, leading to increased attractiveness, such as vivid coloration, vigorous courtship behaviors, or extravagant body modifications, or increased competitiveness through enlarged body size, weapons or armor (Andersson, 1994). These structures and behaviors often differ conspicuously among males within populations and between closely related species, and female preferences for these male characters sometimes vary in parallel with them (Brooks, 2002, Grace & Shaw, 2011, Gray & Cade, 2000, Oh et al., 2012), suggesting that evolution of both trait and preference can occur rapidly. Darwin (1871) was the first to conceptualize sexual selection as a force distinct from natural selection. Because of the distinction between natural and sexual selection - the former generated by the direct action of the environment on survival and reproduction and the latter by variation in mating success - theoretical models have been crucial for separating their individual effects. For example, verbal and mathematical models have been particularly critical for explaining how traits and female preferences can evolve (Bernhard & Hamelin, 2013, Fisher,

1930, Grafen, 1990, Kirkpatrick, 1982, Kirkpatrick & Hall, 2004b, Lande, 1981, Pomiankowski et

al., 1991), and how the evolution of these traits might aid or impede diversification and

speciation (Gavrilets, 2000, Lande, 1981, Pomiankowski & Iwasa, 1998, Servedio & Bürger, 2014). In general, most models of sexual selection that present possible scenarios for the evolution and maintenance of sexually selected traits, including mating preferences, are based on simple assumptions (e.g. two autosomal loci or simple quantitative genetic models of two or three traits). In many areas of evolutionary ecology incorporation of mechanistic details into theoretical models is needed (Mcnamara & Houston, 2009) to overcome a mismatch between the assumptions of theory and the complexities of natural systems. Sexual selection theory is a leading case where mechanisms, namely the genetic details of specific systems, impose limitations to adaptation (Kirkpatrick & Hall, 2004a). In order to determine appropriate assumptions for sexual selection models, we require a better understanding of the genetic variants that give rise to sexually selected traits and enable their evolution. Recent advances in genomic approaches, coupled with the availability of genome sequences for a rapidly increasing number of species (Bernardi et al., 2012, Brawand et al., 2014, Evans et al., 2013, Haussler et al., 2009, Zhang et al., 2014), provide opportunities for gaining insight into the genetic mechanisms underlying sexually selected traits. A major purpose of this review is to explore how new genomes and genomic approaches could be used to uncover the loci encoding sexually selected phenotypes so as to increase our understanding of the patterns of convergence and diversification of these traits in diverse species.

87

88

89

90

91

92

93

94

69

70

71

72

73

74

75

76

77

78

79

80

81

82

83

84

85

86

A long-standing goal of evolutionary biology has been to understand the genetic basis of evolutionary change (Dobzhansky, 1970, Lewontin, 1974). The recent explosion of genomic data and approaches has enabled progress toward this goal in several areas of evolutionary biology. For example, comparing the genomes of recently diverged species has made it possible to test alternative models of speciation (reviewed in Seehausen et al., 2014) and to identify the genetic mechanisms underlying phenotypic adaptations (reviewed in Barrett & Hoekstra, 2011, Savolainen et al., 2013), in some cases pinpointing the exact genomic locations

under selection (Jones et al., 2012). However, the genomic revolution has yet to infiltrate empirical studies of sexual selection to the same degree as other areas of evolutionary biology. While key genes have been identified that influence the development of some sexually selected traits (Emlen et al., 2012, Khila et al., 2012, Kijimoto et al., 2012, Moczek & Rose, 2009, Santos et al., 2014, Williams & Carroll, 2009), the underlying sequence variants that cause differences in sexually selected traits within or between the sexes (which we will refer to as the "locus of sexual selection") remain largely unidentified, with a few notable exceptions (Johnston et al., 2011). As a result, most studies of sexual selection lack a precise genetic foundation, which hampers progress in the evaluation of the role of sexual selection in trait elaboration and diversification, molecular evolution and speciation.

Below we discuss several reasons why it is likely to be more difficult to identify genes involved in sexual selection than in ecological adaptation. We then describe possible genomic approaches for revealing the sequence differences that underlie the morphological, physiological and behavioral diversity found within and between the sexes of many animals. We suggest alternative hypothesis-testing frameworks and organisms that have particular potential for accelerating our understanding of how sexual selection produces evolutionary change. Finally, we explain how identifying the genetic differences that determine sexual dimorphism, intrasexual variation in attractiveness, or underlie variation in trait exaggeration within and between species can help us understand the process of sexual selection.

## Challenges of a genomic approach to sexual selection

While understanding the genetic basis of adaptive traits can be difficult (Rockman, 2012, Travisano & Shaw, 2013), notable progress has been made by studying model genetic organisms (e.g. Keane et al., 2011), or closely-related species for which existing genomic tools

can be applied (Barrett & Hoekstra, 2011, Savolainen et al., 2013). As difficult as this task may be for adaptive characters, genomic analyses of sexually selected traits pose at least three additional challenges. First, if Williams and Carroll (2009) are correct, then the majority of sexually dimorphic traits can be expected to develop as a consequence of differences in gene regulation rather than differences in coding sequences of genes. This is because gene regulation enables phenotypic differences to develop between the sexes, despite the fact that the two sexes largely share identical genomes. The exceptions to the shared genome are the sex-specific regions of the Y or W sex chromosomes. However, in animals with chromosomal sex determination, these regions appear to contain only a minority of the loci underlying sexually selected traits or female preferences (reviewed in Dean & Mank, 2014). Furthermore, many animals with sexually selected traits lack sex chromosomes altogether (reviewed in Beukeboom & Perrin, 2014). Gene regulation systems inherently depend on both DNA (or RNA) binding site motifs and trans-acting binding factors whose motif affinities we are only beginning to understand (e.g. Payne & Wagner, 2014). Because such systems may involve multiple short genomic regions that respond to sex-specific signals, such as alternatively spliced transcripts, detecting the underlying genetic cause of regulatory differences is challenging (although not impossible, e.g. Glaser-Schmitt et al., 2013) using population genomic comparisons. These difficulties are multiplied many-fold if regulation involves post-transcriptional or post-translational changes in protein abundance, which is currently much more difficult to study (Breker & Schuldiner, 2014). Once regulatory sequences are identified, they may be scrutinized as candidates for causing trait differences between the sexes or variation in elaboration within a sex (e.g. Loehlin et al., 2010, Loehlin & Werren, 2012).

142

143

144

145

120

121

122

123

124

125

126

127

128

129

130

131

132

133

134

135

136

137

138

139

140

141

The second additional challenge is that sexually selected traits, by definition, experience different forms of selection in the two sexes (see Fig.1). For example, strong directional selection on a male phenotype, such as tail length, could be accompanied by stabilizing

selection in females, resulting in the possibility of substantial sexual conflict. Depending on how (or if) such conflicts are resolved, molecular signatures of selection could be less obvious than in cases where selection acts congruently in both sexes, or difficult to distinguish from other forms of balancing selection. Moreover, this difficulty can be compounded by pleiotropic gene expression in which selection varies additionally by tissue type (Mank et al., 2008). Further, frequency dependent selection, which may often be an important component of sexual selection, is likely to generate different signatures of selection than accounted for in classic sweep models (Olendorf et al., 2006, Takahata & Nei, 1990).

#### (Figure 1 here)

The third additional challenge is that signal-receiver systems involved in sexual selection often comprise one or more behavioral traits. Finding the genetic basis of any behavioral trait is notoriously difficult due to high levels of within-individual phenotypic variation. Nevertheless, genetic polymorphisms for behavior have been successfully identified (Boake et al., 2002) and genomic approaches can be used to identify alternative strategies (Aubin-Horth & Renn, 2009, Rittschof & Robinson, 2014). Quantifying sexually selected behavioral traits is, however, doubly challenging because receiver responses may depend on a variety of conditions, including motivational state, receptivity, and the type of conspecifics used to elicit a response. For example, the number and range of male phenotypes offered can influence the type of mate choice exhibited by a female. As a consequence, female preference functions should be quantified using a variety of male phenotypes even though considerable effort may be required (e.g. Mcguigan et al., 2008, Murphy & Gerhardt, 2000, Ritchie, 2000, Shaw & Herlihy, 2000). As in all whole-genome approaches, phenotypic heterogeneity is a major barrier to identifying the genetic basis of traits (Evangelou & Ioannidis, 2013).

Thus, finding the genetic factors associated with sexually selected phenotypes in males or females may require more integrative or novel approaches than are typically used to locate genes involved in speciation or adaptation, and these approaches have generally been lacking from many sexual selection studies. Below we describe several different genomic approaches that have been or could be used to discover genetic variants underlying variation in sexually selected phenotypes, and identify methods and experimental designs that may be best suited for making progress in sexual selection research in the future.

## Genomic methods for studying sexual selection

Studying the genetic basis of a sexually selected phenotype, either within or between species, can be carried out using two types of analyses (Fig. 2). One type of analysis, which we refer to below as differential gene expression, involves identifying genes that differ in expression either between males and females or between ornamented and non-ornamented males, and therefore might give rise to a sexually selected phenotype. These loci can be identified either by quantifying genome-wide patterns of inter- or intra-sexual gene expression to identify genes with differential transcription or by testing specific candidate genes that may be critically involved in trait development due to their presence in a particular gene regulatory network. The second type of analysis, which we refer to below as either trait-based or anonymous forward genetics, involves finding the underlying sequence variant that putatively controls variation in the sexually selected trait, *i.e.* the locus of sexual selection. Confirmation that sequence change has the inferred phenotypic effects requires sequence or expression manipulation, i.e. reverse genetics. For both types of analyses genomic approaches on either model or non-model species can provide important information regarding the genetics underlying sexually selected phenotypes.

(Figure 2 here)

#### Differential gene expression

Transcriptional dimorphism, often termed sex-biased gene expression, where a gene is expressed more in one sex than the other sex, is pervasive across a broad array of taxa, and sex often explains most of the variation in gene expression in adult tissues (Baker et al., 2011, Böhne et al., 2014, Viguerie et al., 2012, Yang et al., 2006). The extent of sex-biased expression across taxa, combined with recent evidence of widespread change in sex-biased expression as a consequence of experimental manipulation of sexual selection in *Drosophila* (Hollis et al., 2014, Immonen et al., 2014) and comparative analyses of sex-biased expression among related species across a gradient of sexual selection (Harrison et al., 2015), suggests that patterns of transcription across the genome are strongly influenced by sexual selection. Numerous studies on a broad array of organisms using first microarrays and more recently RNAseq, some of which we review below, are congruent with expectations from sexual selection.

In many cases male-biased genes exhibit higher variance in expression and are more likely than nonbiased genes to have a duplicate (Gallach et al., 2010, Wyman et al., 2012). Moreover, species-restricted (often referred to as young) genes are more likely to exhibit male-biased than female-biased expression (Zhang et al., 2007). Although these patterns are broadly congruent with a history of strong sexual selection acting on male-specific traits, they may also be the product of high transcription rates in the male germline or greater functional pleiotropy of genes expressed in females, the latter of which would be expected to constrain their expression and rates of evolution (Zhang et al., 2007).

Interestingly, with some exceptions (Mank et al., 2010, Whittle & Johannesson, 2013), genes with male-biased expression tend to have elevated rates of evolution compared to genes with female-biased expression (reviewed in Parsch & Ellegren, 2013). Although this has been

suggested to be the product of positive selection for male traits due to sexual selection (Ellegren & Parsch, 2007), sexual selection does not seem to underlie the evolutionary patterns of coding sequence evolution for male-biased genes. Rather, relaxed evolutionary constraint seems to result in elevated levels of genetic drift for these loci (Harrison et al., 2015, Moran & Poetrokovski, 2014), possibly due to their tissue- and sex-specific expression patterns (Zhang et al., 2007). The incongruence between sexually selected traits and coding sequence evolution of male-biased genes illustrates the need to remain cautious in drawing direct connections between the transcriptome and the phenotype.

231

232

233

234

235

236

237

238

239

240

241

242

243

244

245

246

247

248

223

224

225

226

227

228

229

230

While sexual selection is clearly an important source of sex-specific selection, without additional functional genetic analysis it is not possible to determine if the genes that show significant sexbiased expression also encode or influence identifiable sexually selected phenotypes. Functional genetic analysis can be complicated because gene expression differences between females and males vary substantially throughout development (Mank et al., 2010, Perry et al., 2014, Wilkinson et al., 2013) as well as across tissues (Baker et al., 2011, Yang et al., 2006), therefore ontogenetic trajectories of sexually selected phenotypes must be determined to identify when and where differential gene expression triggers development of sexually selected traits. Nevertheless, studies of gene expression in species with intra-sexual variation in male phenotypes indicate that sexual selection does contribute substantially to sex-biased gene expression patterns. For example, in turkeys (Pointer et al., 2013), horned beetles (Snell-Rood et al., 2011), and bulb mites (Stuglik et al., 2014) more dimorphic, sexually-selected morphs are characterized by widespread elevated male-biased expression compared to less sexually dimorphic morphs. Furthermore, related avian species with elevated levels of sexual dimorphism resulting from sexual selection show increased levels of male-biased expression compared to monomorphic species (Harrison et al., 2015). These results indicate that patterns of sex-biased gene expression are congruent with phenotypic differences. Although the large

numbers of differentially expressed genes in these species suggest that candidate gene approaches may fail in some cases to identify many of the genes involved in these phenotypes, these approaches do indicate that detailed tissue-specific expression studies might be useful in reconstructing sexually dimorphic gene networks in other species with male dimorphisms, such as found in sheep (Johnston et al., 2011), ruff (Lank et al., 2013, Lank et al., 1995), blue-headed wrasse (Alonzo & Warner, 2000), side-blotched lizards (Sinervo & Lively, 1996), or sponge isopods (Shuster & Sassaman, 1997, Shuster & Wade, 1991), to give a few possible examples.

When traits are controlled by relatively few loci, candidate gene approaches may be useful. Such candidates may be chosen either through knowledge of existing gene regulatory networks or by detection of differential expression in a transcriptome experiment as described above. This approach has revealed, for example, that *doublesex* (Kijimoto et al., 2012) and insulin growth factors are associated with sexually dimorphic horn development in beetles (Emlen et al., 2012), *distalless* is associated with sexually dimorphic antennae in water striders (Khila et al., 2012), and the transcription factor *fruitless* is involved in determining the gender of the central nervous system of *Drosophila* and together with *doublesex* influences many elements of the behavioral courtship repertoire (Demir & Dickson, 2005, Rideout et al., 2007). This type of candidate gene or candidate pathway approach is ideal for finding genes that are conserved across taxa, such as *doublesex*, which is associated with sexual differentiation in a variety of insect species (Gempe & Beye, 2010), but may fail to recover rapidly evolving genetic regions (Wilkins, 2014). Finding the genetic differences that underlie inter- or intra-specific variation in sexually selected traits requires an approach that can detect DNA sequence changes that have morph-specific or sex-specific effects.

#### Trait-based forward genetics

The classical approach to identifying the genetic basis of a particular trait is to associate phenotypic variation with genetic markers in a mapping population of individuals in which both phenotype and genotype are segregating in predictable patterns, usually as a consequence of a line cross or pedigree relationship (Liu, 1998, Lynch & Walsh, 1998). In organisms with an annotated genome and with sufficient mapping resolution, quantitative trait loci (QTL) can then be examined for candidate gene regions to determine potential genetic mechanisms. Large numbers of markers can now be obtained relatively quickly and easily using restriction site associated DNA (RAD) markers and related methods (Baird et al., 2008, Hohenlohe et al., 2010, Miller et al., 2007). As long as the phenotype is heritable, genetic differences can be directly linked to phenotypic variation both within and between sexes. Several examples of this approach exist for sexually selected traits (e.g. Chenoweth & Mcguigan, 2010, Johns et al., 2005, Schielzeth et al., 2012, Shaw et al., 2007), but relatively few have been able to connect phenotypic variation to genotypic variation at the sequence level. Exceptions include cases in which the genome is well characterized and large-scale mapping studies are possible, such as in Drosophila (e.g. Kopp et al., 2000, Kopp et al., 2003). However, some studies of QTLs for behaviors in *Drosophila*, including male courtship song, suggest that these traits are highly polygenic with few genes of large effect (Turner & Miller, 2012), which makes identifying QTL difficult without very large sample sizes.

292

293

294

295

296

297

298

273

274

275

276

277

278

279

280

281

282

283

284

285

286

287

288

289

290

291

The availability of low cost, high-throughput genotyping and sequencing methods has made genome-wide association studies (GWAS) a practical, and in many cases preferable, alternative to QTL mapping. GWAS involve identifying causal regions from whole genome typing or resequencing of multiple individuals or pools of individuals that differ by phenotype and contain informative single nucleotide polymorphisms (SNPs). A clear advantage of this approach over other mapping techniques based on experimental crossing is that it can utilize most of the

300

301

302

303

304

305

306

307

308

309

310

311

312

313

314

315

316

317

318

319

320

natural genetic diversity in a population, rather than some subset, such as found in a set of inbred lines, to locate genetic differences that underlie natural phenotypic variation. Furthermore, GWAS make use of all recombination events that occurred in the past to separate causal and physically linked variants, while the amount of recombination possible can otherwise limit resolution with other mapping techniques. For animals with small family sizes or long generation times, GWAS approaches permit study of the quantitative genetics of sexually selected traits in vertebrates and other systems where QTL approaches that require inbreeding or controlled pedigrees are intractable. On the other hand, the added precision provided by GWAS typically comes at the cost of genotyping more individuals at more markers than in a QTL study because the probability of linkage between an anonymous marker and a causal locus is much lower. Recent results from human GWAS raise a particularly strong cautionary tale, as it appears that for many diseases the full genomes of many tens of thousands of individuals might be necessary for a reasonable chance of success (Visscher et al., 2012). However, there is reason to be more optimistic for the study for sexually selected traits. Rather, than being maintained by mutation-selection balance, as is probably the case for most human disease traits, selection on secondary sexual traits is likely to be strong and, importantly, recent. This history of selection provides an opportunity for alleles of large effect to sort from alleles of smaller effect, especially in comparisons between populations that display divergence in sexually selected traits and particularly if these populations are linked by periodic migration. Similarly, if sexual selection generates frequency dependent selection at the level of individual alleles, then segregating effect sizes could potentially be larger and allele frequencies higher than expected under mutation-selection balance.

321

322

323

324

Furthermore, in contrast to studies in humans, it is possible in some animals to generate multiple measurements on the same genotype, which greatly reduces the contribution of sampling variance to estimation errors. Nevertheless, successful application of GWAS requires

appropriate experimental design, explicit consideration of genetic background, and, when possible, modeling of underlying pathways (Korte & Farlow, 2013, Marjoram et al., 2014).

327

328

329

330

331

332

333

334

335

336

337

338

339

340

341

342

343

344

325

326

Although resequencing large numbers of individuals remains prohibitively expensive for many researchers, resequencing pooled samples that contain multiple individuals matched for divergent phenotypes is much more affordable. This pool-seq approach (Sham et al., 2002) relies on past recombination in large populations to find variants that associate with extreme phenotypes and has been referred to as fast forward genetics (Leshchiner et al., 2012. Schneeberger & Weigel, 2011). By analyzing multiple independent sample pools, sampling variance effects can also be reduced. For example, Bastide and colleagues (2013) selected 1000 each of the darkest and lightest individuals from 8000 female offspring produced by large samples of *Drosophila melanogaster* collected in Italy and Austria. Site-specific comparisons of single nucleotide polymorphisms (SNPs) between five replicate dark and light pooled samples identified two small cis-regulatory regions near pigment genes, tan and bric-a-brac 1, known to be involved in sexually dimorphic abdominal pigmentation. Similarly, a meta-analysis of multiple GWAS based on 2.8 million SNPs for nine sexually dimorphic traits related to body size in 270,000 humans identified seven loci that exhibited sexually dimorphic associations with one of the traits (Randall et al., 2013). A similar approach can be used in experimental populations, such as those that manipulate the strength and pattern of sexual selection using experimental evolution (see below), in which ancestral and selected populations can be compared using pooled sequencing approaches (Schlötterer et al., 2014).

346

347

348

349

350

345

Thus, in principle, genomic approaches can use a virtually-unlimited number of SNPs for mapping traits in any organism, such that the search for anonymous marker-based QTLs can now be theoretically replaced with genomic scans for quantitative trait nucleotides (QTNs), *i.e.* the nucleotide substitutions associated with variation in quantitative traits. However, QTN

approaches applied to non-sexual traits have so far yielded surprisingly few cases in which a sequence variant can be associated with phenotypic variation, even though the traits investigated were known to be heritable (reviewed in, Rockman, 2012, Travisano & Shaw, 2013). This 'missing heritability problem' most likely results from the highly polygenic character of the traits investigated, such that effects of single nucleotide substitutions can be detected only with large sample sizes (Rockman, 2012) and if detected, may overestimate the effect size of weak associations (Slate, 2013). The extent to which these issues apply to sexually selected traits depends on the number of genes involved and their relative effect sizes. The existence of at least some cases of major gene effects on male sexually selected traits (e.g. Johnston et al., 2011) suggests that this problem is not universal, but it may be substantial in some systems.

#### Anonymous forward genetics

A disadvantage of trait-based approaches is that phenotypic measurements are typically conducted independent of the mechanism of sexual selection, *i.e.* the degree to which a particular phenotype influences reproductive success is not taken into account. In many species, phenotypic differences between successful and unsuccessful mating individuals are not immediately obvious. In these cases, a trait-based approach cannot be easily applied. Two alternative approaches, scanning the genome to find regions that exhibit signatures of recent selection or using variation in mating success to identify different categories of individuals for GWAS analyses, may provide solutions in some circumstances, although the limitations of these approaches also need to be recognized.

Signatures of selection in genome sequences manifest in several ways that can be detected by comparing sequences between species or between populations within species (Akey et al., 2004, Hurst, 2009). For example, one can detect possible positive selection on a gene by

calculating the ratio of normalized nonsynonymous to synonymous substitution rates, between two or more species. Alternatively, one can calculate measures of genetic diversity across the genome within a population and compare them to neutral expectations (e.g. Tajima's D, Tajima, 1989) or between different populations (e.g. FST, Wright, 1951). Strong directional selection is then revealed by evidence of a recent selective sweep that locally reduces variation within, or increases divergence between, populations. In contrast, balancing selection should increase diversity within populations, and might also decrease divergence between them (Nielsen et al., 2005). Genes involved in sexual competition that have sex-limited expression, such as male accessory gland proteins, can be expected to have characteristic molecular signatures of strong positive selection. However, genes that are expressed in both sexes might not produce the same type of signature of genomic change as that produced solely by natural selection, because sexual selection acts differently on males than females in the same population or a trait is conditionally expressed (Van Dyken & Wade, 2010). In some cases, this may produce signatures of positive selection but in other cases of conflicting selection between the sexes, signatures of weak balancing selection may result (Connallon & Clark, 2012, Connallon & Clark, 2013, Mullon et al., 2012).

392

393

394

395

396

397

398

399

400

401

376

377

378

379

380

381

382

383

384

385

386

387

388

389

390

391

However, regions of the genome display signatures of positive or balancing selection unrelated to sexual selection. It is therefore quite important to note that genomic scans in themselves cannot differentiate natural from sexual selection, as they simply reveal the molecular signature, rather than the cause, of selection. Consequently, detecting evidence of sexual selection requires demonstrating that genetic differences among individuals associate with sex-specific phenotypic effects. In the absence of sex-specific allelic associations, it can be difficult to tell if the molecular signal of selection is due to natural selection, sexual selection, a genomic conflict such as segregation distortion, or some combination (e.g. Patton, 2014). Thus, signatures of selection by themselves are unlikely to provide unequivocal evidence of sexual selection. One

potential exception is when sex-specific alternatively spliced gene transcripts show differing signatures of selection. Such a case has recently been described for *fruitless* in *Drosophila* and suggests that male functions have been under stronger divergent selection, most likely due to sexually dimorphic selection pressures (Parker et al., 2014).

Also, rather than focusing on the specific traits thought to be under sexual selection, if the mating success of large numbers of individuals can be determined, then a GWAS could be conducted on mating success itself. Any genomic regions identified in this way should be functionally coupled to traits that are by definition the targets of sexual selection. In this way, the GWAS approach would be anonymous to the specific traits and could, in fact, be used to help identify the meaningful set of intermediate traits (sensu "reverse ecology", Levy & Borenstein, 2012). If such a GWAS analysis were coupled with measurements of gene expression in males and females, assuming the appropriate tissues were examined, then it should also be possible to determine the underlying cause of sex-biased gene expression and relate this to sexually selected phenotypic variation. For example, an explosive breeding frog (Wells, 1977) or lekking fly (Wilkinson & Johns, 2005) would be ideal for such a GWAS of mating success.

#### Reverse genetics

Once candidate genes or regulatory regions are identified, direct genetic manipulation and functional confirmation is typically required before concluding that a sequence variant is truly causal. Historically, such gene manipulation involved constructing and testing transgenic organisms, which in many cases is difficult and time-consuming although in some cases manipulation of a related model organism can be informative. For example, transformed zebrafish have been used to confirm that a novel sexually selected phenotype of haplochromine cichlid fish, anal fin egg spots, is due to a rapidly evolving paralog of a pigmentation gene

whose expression has been modified by insertion of a transposable element (Santos et al., 2014). In cases where model organisms cannot be used, several techniques are now available that permit gene sequence or expression modification (see Fig. 3). RNA interference and morpholinos (e.g. Khila et al., 2012, Marshall et al., 2009) can be used to decrease gene expression. In some systems, the effect can be modulated or activated to occur at a specific time or place during development (Mohr, 2014). Viral-mediated gene transfer (e.g. Bennett et al., 1999, Young & Wang, 2004) can be used to introduce novel gene sequences into brain tissues of adult vertebrates to modify behavior (Harris & Hofmann, 2014). Direct sequence editing using clustered regularly interspaced short palindromic repeats (CRISPR) can be used to selectively modify DNA (Xue et al., 2014) or RNA (O'connell et al., 2014). These techniques now make it possible to do reverse genetics on a wide range of species.

(Figure 3 here)

# Experimental paradigms for inferring sexual selection

While the methods described above will identify genetic variants that influence phenotypes, the degree to which those phenotypes are caused by sexual selection are likely to remain in doubt, as any kind of association study of natural variation is necessarily correlational in nature. In particular, effects due to sexual selection could often be conflated with effects due to viability selection. Thus, separating sexual selection from viability selection requires either taking advantage of a natural experiment in which sexual selection varies across populations and/or morphs or using experimental evolution in which sexual selection is manipulated directly.

Several types of natural experiments can be informative. Species in which individuals change sex over their lifetime, such as in many teleost fishes, or are simultaneously hermaphroditic,

453

454

455

456

457

458

such as some nematode worms, provide situations where male and female traits could be measured in the same individual. Similarly, clonal organisms, such as *Daphnia*, where both sexes occur in the same genotype, allow for simultaneous testing of SNP variants with traits from either sex, as well as comparison of gene expression changes between the sexes.

Alternatively, closely related species that can still interbreed or isolated populations that differ in mating systems and/or in sexually dimorphic traits (Houde, 1993) provide opportunities to detect the underlying genetic causes using a GWAS approach between populations.

459

460

461

462

463

464

465

466

467

468

469

470

471

472

473

474

475

476

477

For organisms that can be reared in captivity, experimental evolution provides a powerful technique for studying the dynamics of beneficial alleles, as populations evolving in the laboratory experience natural and sexual selection in a replicated, controlled manner. Thus, manipulating the mating system in replicate lines is one way to measure the effect of sexual selection on the phenotype. Possible mating regimes include choice (mating in a group) versus no choice (random pair mating), which permits assessment of the effect of premating sexual selection, or single mating versus multiple mating, which can reveal effects of postmating sexual selection (caused by either sperm competition or cryptic female choice). Whole-genome resequencing, obtained over the course of sustained laboratory selection, could potentially provide insights into the mutational dynamics that most likely occur in natural populations under similar circumstances for organisms with short generation times. To date, whole-genome data are available for only a few evolution experiments (Burke, 2012, Burke et al., 2010, Pespeni et al., 2013). Recent RNA-sequencing of evolved lines of *Drosophila* has demonstrated that sexual dimorphism of the transcriptome may rapidly respond to sexual selection, with female D. melanogaster showing a more "feminized" transcriptome when they have been reared under monogamy for several generations (Hollis et al., 2014). Furthermore, genes that are sexually dimorphic in expression are more likely to respond to artificial manipulation of the intensity of sexual selection in female *D. pseudoobscura* (Immonen et al., 2014).

With sequencing costs continuing to fall, such approaches will become increasingly feasible and the number and nature of genes showing species-specific responses to sexual selection will become clearer. Limitations may shift from obtaining sufficient genomic sequence information to obtaining reliable phenotypic information. Methods for automating phenotype measurements, such as running, fighting, and flying in *Drosophila* (Babcock & Ganetzky, 2014, Bath et al., 2014, Dankert et al., 2009, Pérez-Escudero et al., 2014) enable collection of phenotypes from large numbers of individuals in short periods of time and, as a consequence, could be used to increase statistical power in GWAS analyses.

### What we can learn from a genomic approach to sexual selection

As our ability to apply genomic approaches to questions in sexual selection rapidly advances, it is important to consider the overarching goals, and how these should help prioritize questions to which genomics are applied. As noted above, theoretical models have been critical for understanding how female preference evolution could occur, and finding the genetic basis of both female preferences and sexually selected male traits can be key to evaluating the relative importance of alternative models for female preference evolution. For example, mapping the genetic differences responsible for trait variation onto phylogenies could be used to test whether the genetic differences responsible for male trait exaggeration evolve before or after those for female preference. The latter supports a pre-existing sensory bias mechanism for female preference evolution (Endler, 1992, Ryan & Keddy-Hector, 1992). In contrast, co-evolutionary models of sexual selection assume that female preferences evolve in response to selection on male traits. In addition, these female-male coevolutionary processes depend on various additive genetic covariances arising between female preference, male trait, and offspring viability (Kokko et al., 2006, Mead & Arnold, 2004). Traditionally, quantitative genetic approaches have been

used to measure these covariances in breeding designs or selection experiments (Blows, 1999, Qvarnström et al., 2006) but have not identified loci underlying these traits. Finding the actual genes involved would help reveal how pleiotropy and linkage promote or constrain each of these covariances. For example, an important pheromonal polymorphism in *Drosophila* is influenced by the gene *desat-1* which influences both signaling and receiving. This gene shows tissue-specific alternative splicing, with one isoform in the pheromone producing tissues responsible for the pheromone change, and another isoform expressed in antennal neurons important for pheromone recognition (Bousquet et al., 2012).

Determining the molecular mechanisms underlying variation in sexually selected traits can also reveal whether recurrent cases of trait elaboration stem from a common genetic or developmental mechanism or involve derived but convergent causes. For example, the insulinsignaling pathway has been proposed as a mechanism that links organism condition to development of sexually selected ornaments and weapons in a variety of species, from insects to mammals (Emlen et al., 2012, Warren et al., 2013). Identifying causal genetic variants influencing ornament expression in additional organisms would provide a test of this hypothesis and perhaps reveal other important developmental pathways that have been utilized by different taxa.

Another conundrum in sexual selection arises because strong selection is expected to rapidly deplete genetic variation for mating preferences, attractive male traits, and offspring viability indicated by a male ornament. Given that sexual selection has rapidly shaped morphological and behavioral diversity in many species, genetic variation in these characters must have been, and apparently still is (Prokop et al., 2012, Prokuda & Roff, 2014), present. This seeming contradiction is often referred to as the paradox of the lek (Kirkpatrick & Ryan, 1991, Taylor & Williams, 1982). While a number of theoretical solutions to the lek paradox have been offered

(Higginson & Reader, 2009, Kokko & Heubel, 2008, Kotiaho et al., 2001, Pomiankowski & Møller, 1995, Rowe & Houle, 1996), understanding the genetic basis for a sexually selected trait and how it interacts with environmental variation can help determine what maintains genetic variation and, in conjunction with estimates of selection, enable predictions of evolutionary dynamics (Radwan, 2008). For example, identifying the genetic polymorphism responsible for variation in horn morphology in wild Soay sheep revealed that sexual selection favoring large horn size is countered by viability selection favoring smaller horns (Johnston et al., 2013). The resulting heterozygote advantage at a single locus leads to a balanced polymorphism, which is inconsistent with genic capture or other good genes models of sexual selection.

Furthermore, the amount of genetic variation expected for any trait depends on the underlying mutational mechanism, as well as the number of genes contributing to trait expression. The magnitude and directionality of mutational effects on phenotypic variance and covariance could differ dramatically depending on whether new variation in the trait is caused, for example, by gene duplication (Izsvak et al., 2009, Kuhn et al., 2014), changes in transcription factor binding sites (Fondon & Garner, 2004, Pearson et al., 2005), or changes in intronic regulatory regions due to transposable element insertions (Faulkner et al., 2009, Wang et al., 2013). Incorporating explicit assumptions about these processes can alter evolutionary predictions. For example, both mutation bias (Pomiankowski et al., 1991) and sex linkage (Kirkpatrick & Hall, 2004b) can influence the outcome of alternative coevolutionary models for the evolution of female preference. Thus, incorporating explicit genetic mechanisms for sexually selected phenotypes will enable development of models with the potential to provide greater insight into the degree of evolutionary constraint in different systems.

The identification of allelic variants that underlie variation in sexually selected traits could also be used to measure fitness in natural habitats, as has been done for putative adaptations

(Gompert et al., 2014, Le Rouzic et al., 2011, Soria-Carrasco et al., 2014). At present, the strength of sexual selection is measured as the relationship between phenotype and reproductive success within generations. By measuring change in the frequency of alleles known to control a sexually selected phenotypic variant, it would be possible to measure long-term fitness consequences of these phenotypes. The lack of examples of this type of approach for sexually selected phenotypes presumably is explained by our lack of knowledge of connections between genetic differences and variation in sexually selected phenotypes. Such studies would provide a way to circumvent a limitation hampering the testing of models of sexual selection: the difficulty of measuring fitness consequences of the expression of sexual traits (Kokko et al., 2003) as well as provide a more integrative measure that can span generations.

Finally, identifying the loci underlying sexually selected traits can help us understand how sexual conflicts can be resolved in the genome. For example, one potential mechanism to resolve sexual conflict is for a gene to undergo duplication and then have the paralogs acquire sex and tissue-specific expression (Gallach & Betran, 2011). Sex-specific expression can also arise via the acquisition of sex-specific cis-regulatory elements, or, in insects, alternative splicing of transcripts. The degree to which sexual conflict is resolved can have significant biomedical implications, in that understanding the genetic bases underlying the striking differences between females and males in behavior, physiology, and form can have important implications for sex-specific rates of aging and mortality (Berg & Maklakov, 2012, Maklakov & Lummaa, 2013), and sex differences in response to therapies and treatments have recently become an area of major biomedical concern (Clayton & Colling, 2014). The causes of these differences are largely a product of gene expression differences between males and females, yet there is a strong inter-sexual correlation between males and females for transcription levels (Griffin et al., 2013). Identifying the genetic basis of sexually selected traits will help reveal the

regulatory complexity required to break down intersexual correlations in order to encode sexual dimorphisms.

583

584

585

586

587

588

589

590

591

592

593

594

595

596

597

598

599

581

582

#### **Conclusions**

Sexual selection research has a strong history of building mathematical models that explore the possible paths to diversity and speciation due to exaggerated male traits and female preferences in a variety of species. In an attempt to test these models, many research programs have focused on using quantitative or functional genetics to find the genetic variants that cause variation in sexually selected traits. However, despite this effort, few sexually selected characters have been mapped to specific loci in the genome. This could be because many of these differences involve changes in gene regulation mechanisms, given that trait differences between the sexes often are encoded by a genome they share. Additionally, our ability to identify regulatory regions and link sequence variants in them to transcriptional and phenotypic variation remain guite limited. Nevertheless, some genomic approaches have been applied to species exhibiting strong sexual dimorphism or intra-sexual variation in sexually selected phenotypes. A number of studies have successfully measured sex-specific differences in gene expression, and quantified effects of sex chromosomes, where the initiating polymorphisms for sexual dimorphism may lie. Very few, however, have succeeded in identifying the underlying sequence differences that are responsible for phenotypic evolution due to sexual selection. We believe this gap can be closed using genomic approaches, such as fast-forward genomic

600601

602

603

604

scans, and contrasting either recently diverged species or populations, replicate lines in an experimental evolution paradigm that manipulates sexual selection intensity, or sexually dimorphic phenotypes from a clonal species. New techniques for manipulating gene sequence

or expression in non-model organisms provide opportunities for confirming causation through direct genetic manipulation that were not previously possible.

Progress in many aspects of evolutionary and behavioral ecology will require greater integration of mechanistic (e.g. genomics) and functional (e.g. co-evolutionary models) approaches (Mcnamara & Houston, 2009). This is especially the case for sexual selection because shared genomes, sexual conflict, and signal-receiver interactions all introduce complexities in how sexually selected traits develop over ontogeny and evolve among species, meaning that simple co-evolutionary models will often fail to predict real-world observations. Identification of causal variants will enable a new generation of theoretical models that allow for the constraints and contingencies of the genomic systems in which sexual selection operates. The post-genomic era provides exciting opportunities to overcome these long-standing obstacles.

## **Acknowledgements**

This paper arose from a workshop held at the Wissenschaftskolleg zu Berlin (Wiko). We thank the Wiko and the Otto and Martha Fischbeck Stiftung for financial and logistical support and R. Meyer-Kalkus for encouragement. H. Kokko, J. Reinhardt, K. Paczolt, K. Miller-Hesed and two anonymous reviewers provided comments that helped improve the manuscript.

#### References

- Aguade, M. 1999. Positive selection drives the evolution of the Acp29Ab accessory gland protein in *Drosophila*. *Genetics* **152**: 543.
- Akey, J. M., Eberle, M. A., Rieder, M. J., Carlson, C. S., Shriver, M. D., Nickerson, D. A., et al.

  2004. Population history and natural selection shape patterns of genetic variation in 132

  genes. *PLoS Biol.* **2**: E286.

630 Alonzo, S. H. & Warner, R. R. 2000. Female choice, conflict between the sexes and the 631 evolution of male alternative reproductive behaviours. Evol. Ecol. Res. 2: 149-170. 632 Andersson, M. 1994, Sexual Selection, Princeton University Press, Princeton. 633 Aubin-Horth, N. & Renn, S. C. 2009. Genomic reaction norms: using integrative biology to 634 understand molecular mechanisms of phenotypic plasticity. Mol. Ecol. 18: 3763-80. 635 Babcock, D. T. & Ganetzky, B. 2014. An improved method for accurate and rapid measurement 636 of flight performance in Drosophila. JoVE (Journal of Visualized Experiments): e51223-637 e51223. 638 Baird, N. A., Etter, P. D., Atwood, T. S., Currey, M. C., Shiver, A. L., Lewis, Z. A., et al. 2008. 639 Rapid SNP discovery and genetic mapping using sequenced RAD markers. PloS One 3: 640 e3376. 641 Baker, D. A., Nolan, T., Fischer, B., Pinder, A., Crisanti, A. & Russell, S. 2011. A comprehensive 642 gene expression atlas of sex-and tissue-specificity in the malaria vector, Anopheles 643 gambiae. BMC Genomics 12: 296. 644 Barrett, R. D. H. & Hoekstra, H. E. 2011. Molecular spandrels: tests of adaptation at the genetic 645 level. Nat. Rev. Genet. 12: 767-780. Bastide, H., Betancourt, A., Nolte, V., Tobler, R., Stobe, P., Futschik, A., et al. 2013. A genome-646 647 wide, fine-scale map of natural pigmentation variation in Drosophila melanogaster. PLoS 648 Genet. 9: e1003534. 649 Bath, D. E., Stowers, J. R., Hörmann, D., Poehlmann, A., Dickson, B. J. & Straw, A. D. 2014. 650 FlyMAD: rapid thermogenetic control of neuronal activity in freely walking Drosophila. 651 Nat. Methods 11: 756-762. 652 Bennett, J., Maguire, A. M., Cideciyan, A. V., Schnell, M., Glover, E., Anand, V., et al. 1999. 653 Stable transgene expression in rod photoreceptors after recombinant adeno-associated 654 virus-mediated gene transfer to monkey retina. Proc. Natl. Acad. Sci. USA 96: 9920-655 9925.

656	Berg, E. C. & Maklakov, A. A. 2012. Sexes suffer from suboptimal lifespan because of genetic
657	conflict in a seed beetle. Proc. R. Soc. Lond., Ser. B: Biol. Sci. 279: 4296-4302.
658	Bernardi, G., Wiley, E. O., Mansour, H., Miller, M. R., Orti, G., Haussler, D., et al. 2012. The
659	fishes of Genome 10K. Marine Genomics 7: 3-6.
660	Bernhard, P. & Hamelin, F. M. 2013. Simple signaling games of sexual selection (Grafen's
661	revisited). J. Math. Biol. 69: 1719-1742.
662	Beukeboom, L. W. & Perrin, N. 2014. The Evolution of Sex Determination. Oxford University
663	Press, Oxford.
664	Blows, M. W. 1999. Evolution of the genetic covariance between male and female components
665	of mate recognition: an experimental test. Proc. R. Soc. Lond., Ser. B: Biol. Sci. 266:
666	2169-2174.
667	Boake, C. R. B., Arnold, S. J., Breden, F., Meffert, L. M., Ritchie, M. G., Taylor, B. J., et al.
668	2002. Genetic tools for studying adaptation and the evolution of behavior. Am. Nat. 160:
669	S143-S159.
670	Böhne, A., Sengstag, T. & Salzburger, W. 2014. Comparative transcriptomics in East African
671	cichlids reveals sex- and species-specific expression and new candidates for sex
672	differentiation in fishes. Genome Biol. Evol. 6: 2567-2585.
673	Bousquet, F., Nojima, T., Houot, B., Chauvel, I., Chaudy, S., Dupas, S., et al. 2012. Expression
674	of a desaturase gene, desat1, in neural and nonneural tissues separately affects
675	perception and emission of sex pheromones in Drosophila. Proc. Natl. Acad. Sci. USA
676	<b>109</b> : 249-254.
677	Brawand, D., Wagner, C. E., Li, Y. I., Malinsky, M., Keller, I., Fan, S., et al. 2014. The genomic
678	substrate for adaptive radiation in African cichlid fish. Nature 513: 375-381.
679	Breker, M. & Schuldiner, M. 2014. The emergence of proteome-wide technologies: systematic
680	analysis of proteins comes of age. Nat. Rev. Mol. Cell Biol. 15: 453-464.

681	Brooks, R. 2002. Variation in female mate choice within guppy populations: population
682	divergence, multiple ornaments and the maintenance of polymorphism. Genetica 116:
683	343-358.
684	Burke, M. K. 2012. How does adaptation sweep through the genome? Insights from long-term
685	selection experiments. Proc. R. Soc. Lond., Ser. B: Biol. Sci.: rspb20120799.
686	Burke, M. K., Dunham, J. P., Shahrestani, P., Thornton, K. R., Rose, M. R. & Long, A. D. 2010.
687	Genome-wide analysis of a long-term evolution experiment with Drosophila. Nature 467
688	587-590.
689	Chenoweth, S. F. & McGuigan, K. 2010. The genetic basis of sexually selected variation. Annu.
690	Rev. Ecol., Evol. Syst. 41: 81-101.
691	Clayton, J. A. & Colling, F. S. 2014. NIH to balance sex in cell and animal studies. <i>Nature</i> <b>509</b> :
692	282-283.
693	Connallon, T. & Clark, A. G. 2012. A general population genetic framework for antagonistic
694	selection that accounts for demography and recurrent mutation. Genetics 190: 1477-89.
695	Connallon, T. & Clark, A. G. 2013. Antagonistic versus nonantagonistic models of balancing
696	selection: characterizing the relative timescales and hitchhiking effects of partial
697	selective sweeps. Evolution 67: 908-17.
698	Dankert, H., Wang, L., Hoopfer, E. D., Anderson, D. J. & Perona, P. 2009. Automated
699	monitoring and analysis of social behavior in Drosophila. Nat. Methods 6: 297-303.
700	Darwin, C. R. 1871. The Descent of Main and Selection in Relation to Sex. John Murray,
701	London.
702	Dean, R. & Mank, J. E. 2014. The role of sex chromosomes in sexual dimorphism: discordance
703	between molecular and phenotypic data. J. Evol. Biol. 27: 1443-1453.
704	Demir, E. & Dickson, B. J. 2005. Fruitless splicing specifies male courtship behavior in
705	Drosophila. Cell <b>121</b> : 785-794.

706	Dobzhansky, T. 1970. Genetics of the Evolutionary Process. Columbia University Press, New
707	York.
708	Ellegren, H. & Parsch, J. 2007. The evolution of sex-biased genes and sex-biased gene
709	expression. Nat. Rev. Genet. 8: 689-698.
710	Emlen, D. J., Warren, I. A., Johns, A., Dworkin, I. & Lavine, L. C. 2012. A mechanism of
711	extreme growth and reliable signaling in sexually selected ornaments and weapons.
712	Science <b>337</b> : 860-864.
713	Endler, J. A. 1992. Signals, signal conditions and the direction of evolution. Am. Nat. 139: S125-
714	S153.
715	Evangelou, E. & Ioannidis, J. P. A. 2013. Meta-analysis methods for genome-wide association
716	studies and beyond. Nat. Rev. Genet. 14: 379–389.
717	Evans, J. D., Brown, S. J., Hackett, K. J., Robinson, G., Richards, S., Lawson, D., et al. 2013.
718	The i5K initiative: advancing arthropod genomics for knowledge, human health,
719	agriculture, and the environment. J. Hered. 104: 595-600.
720	Faulkner, G. J., Kimura, Y., Daub, C. O., Wani, S., Plessy, C., Irvine, K. M., et al. 2009. The
721	regulated retrotransposon transcriptome of mammalian cells. Nat. Genet. 41: 563-571.
722	Fisher, R. A. 1930. <i>The Genetical Theory of Natural Selection</i> . Clarendon, Oxford.
723	Fondon, J. W. & Garner, H. R. 2004. Molecular origins of rapid and continuous morphological
724	evolution. <i>Proc. Natl. Acad. Sci. USA</i> <b>101</b> : 18058-18063.
725	Gallach, M. & Betran, E. 2011. Intralocus sexual conflict resolved through gene duplication.
726	Trends Ecol. Evol. <b>26</b> : 222-228.
727	Gallach, M., Chandrasekaran, C. & Betran, E. 2010. Analyses of nuclearly encoded
728	mitochondrial genes suggest gene duplication as a mechanism for resolving intralocus
729	sexually antagonistic conflict in <i>Drosophila</i> . <i>Genome Biol. Evol.</i> <b>2</b> : 835-850.
730	Gavrilets, S. 2000. Rapid evolution of reproductive barriers driven by sexual conflict. Nature
731	<b>403</b> · 886-889

732 Gempe, T. & Beye, M. 2010. Function and evolution of sex determination mechanisms, genes 733 and pathways in insects. *Bioessays* **33**: 52-60. 734 Glaser-Schmitt, A., Catalan, A. & Parsch, J. 2013. Adaptive divergence of a transcriptional 735 enhancer between populations of Drosophila melanogaster. Philos. Trans. R. Soc. 736 Lond., Ser. B: Biol. Sci. 368: 20130024. 737 Gompert, Z., Comeault, A. A., Farkas, T. E., Feder, J. L., Parchman, T. L., Buerkle, C. A., et al. 738 2014. Experimental evidence for ecological selection on genome variation in the wild. 739 Ecol. Lett. 17: 369-379. 740 Grace, J. L. & Shaw, K. L. 2011. Coevolution of male mating signal and female preference 741 during early lineage divergence of the Hawaiian cricket, Laupala cerasina. Evolution 65: 742 2184-2196. 743 Grafen, A. 1990. Sexual selection unhandicapped by the Fisher process. J. Theor. Biol. 144: 744 473-516. 745 Gray, D. A. & Cade, W. H. 2000. Sexual selection and speciation in field crickets. *Proc. Natl.* 746 Acad. Sci. USA 97: 14449-14454. 747 Griffin, R. M., Dean, R., Grace, J. L., Ryden, P. & Friberg, U. 2013. The shared genome is a 748 pervasive constraint on the evolution of sex-biased gene expression. Mol. Biol. Evol. 30: 749 2168-2176. 750 Harris, R. M. & Hofmann, H. A. (2014) Neurogenomics of behavioral plasticity. In: Ecological 751 Genomics, (Landry, C. R. & Aubin-Horth, N., eds.). pp. 149-168. Springer Science, 752 Dondrecht. 753 Harrison, P. W., Wright, A. E., Zimmer, F., Dean, R., Montgomery, S. H., Pointer, M. A., et al. 754 2015. Sexual selection drives evolution and rapid turnover of male-biased genes. Proc.

Natl. Acad. Sci. USA. in press.

755

779

**272**: 2097-2103.

756 Haussler, D., O'Brien, S. J., Ryder, O. A., Barker, F. K., Clamp, M., Crawford, A. J., et al. 2009. 757 Genome 10K: A proposal to obtain whole-genome sequence for 10 000 vertebrate 758 species. J. Hered. 100: 659-674. 759 Higginson, A. D. & Reader, T. 2009. Environmental heterogeneity, genotype-by-environment 760 interactions and the reliability of sexual traits as indicators of mate quality. Proc. R. Soc. 761 Lond., Ser. B: Biol. Sci. 276: 1153-1159. 762 Hohenlohe, P. A., Bassham, S., Etter, P. D., Stiffler, N., Johnson, E. A. & Cresko, W. A. 2010. 763 Population genomics of parallel adaptation in threespine stickleback using sequenced 764 RAD tags. PLoS Genet. 6: e1000862. 765 Hollis, B., Houle, D., Yan, Z., Kawecki, T. J. & Keller, L. 2014. Evolution under monogamy 766 feminizes gene expression in Drosophila melanogaster. Nat. Comm. 5: 3482. 767 Houde, A. E. 1993. Evolution by sexual selection: what can population comparisons tell us? Am. 768 Nat. 141: 796-803. 769 Hurst, L. D. 2009. Fundamental concepts in genetics and the understanding of selection. Nat. 770 Rev. Genet. 10: 83-93. 771 Immonen, E., Snook, R. R. & Ritchie, M. G. 2014. Mating system variation drives rapid 772 experimental evolution of the female transcriptome in Drosophila pseudoobscura. Ecol. 773 Evol. 4: 2182-2201. 774 Izsvak, Z., Wang, Y. & Ivics, Z. (2009) Interactions of transposons with the cellular DNA repair 775 machinery. In: Transposons and the Dynamic Genome, (Lankenau, D.-H. & Volff, J.-N., 776 eds.). pp. 133-176. Springer-Verlag, Berlin. 777 Johns, P. M., Wolfenbarger, L. L. & Wilkinson, G. S. 2005. Genetic linkage between a sexually

selected trait and X chromosome meiotic drive. Proc. R. Soc. Lond., Ser. B: Biol. Sci.

- Johnston, S. E., Gratten, J., Berenos, C., Pilkington, J. G., Clutton-Brock, T. H., Pemberton, J.
- 781 M., et al. 2013. Life history trade-offs at a single locus maintain sexually selected genetic
- 782 variation. *Nature* **502**: 93-95.
- Johnston, S. E., McEwan, J. C., Pickering, N. K., Kijas, J. W., Beraldi, D., Pilkington, J. G., et al.
- 784 2011. Genome-wide association mapping identifies the genetic basis of discrete and
- 785 quantitative variation in sexual weaponry in a wild sheep population. *Mol. Ecol.* **20**: 2555-
- 786 2566.
- Jones, F. C., Grabherr, M. G., Chan, Y. F., Russell, P., Mauceli, E., Johnson, J., et al. 2012.
- The genomic basis of adaptive evolution in threespine sticklebacks. *Nature* **484**: 55-61.
- Keane, T. M., Goodstadt, L., Danecek, P., White, M. A., Wong, K., Yalcin, B., et al. 2011. Mouse
- genomic variation and its effect on phenotypes and gene regulation. *Nature* **477**: 289-
- 791 294.
- 792 Khila, A., Abouheif, E. & Rowe, L. 2012. Function, developmental genetics, and fitness
- 793 consequences of a sexually antagonistic trait. *Science* **336**: 585-589.
- 794 Kijimoto, T., Moczek, A. P. & Andrews, J. 2012. Diversification of doublesex function underlies
- morph-, sex-, and species-specific development of beetle horns. *Proc. Natl. Acad. Sci.*
- 796 *USA* **109**: 20526-20531.
- Kirkpatrick, M. 1982. Sexual selection and the evolution of female choice. *Evolution* **36**: 1-12.
- 798 Kirkpatrick, M. & Hall, D. W. 2004a. Male-biased mutation, sex linkage, and the rate of adaptive
- 799 evolution. *Evolution* **58**: 437-440.
- Kirkpatrick, M. & Hall, D. W. 2004b. Sexual selection and sex linkage. *Evolution* **58**: 683-691.
- Kirkpatrick, M. & Ryan, M. J. 1991. The evolution of mating preferences and the paradox of the
- 802 lek. *Nature* **350**: 33-38.
- 803 Kokko, H., Brooks, R., Jennions, M. D. & Morley, J. 2003. The evolution of mate choice and
- mating biases. *Proc. R. Soc. Lond., Ser. B: Biol. Sci.* **270**: 653-664.

805	Kokko, H. & Heubel, K. 2008. Condition-dependence, genotype-by-environment interactions
806	and the lek paradox. Genetica 132: 209-216.
807	Kokko, H., Jennions, M. D. & Brooks, R. 2006. Unifying and testing models of sexual selection.
808	Annu. Rev. Ecol., Evol. Syst. 37: 43-66.
809	Kopp, A., Duncan, I., Godt, D. & Carroll, S. B. 2000. Genetic control and evolution of sexually
810	dimorphic characters in Drosophila. Nature 408: 553-559.
811	Kopp, A., Graze, R. M., Xu, S. Z., Carroll, S. B. & Nuzhdin, S. V. 2003. Quantitative trait loci
812	responsible for variation in sexually dimorphic traits in Drosophila melanogaster.
813	Genetics <b>163</b> : 771-787.
814	Korte, A. & Farlow, A. 2013. The advantages and limitations of trait analysis with GWAS: a
815	review. Plant methods 9: 29.
816	Kotiaho, J. S., Simmons, L. W. & Tomkins, J. L. 2001. Towards a resolution of the lek paradox.
817	<i>Nature</i> <b>410</b> : 684–686.
818	Kraaijeveld, K., Kraaijeveld-Smit, F. J. L. & Maan, M. E. 2011. Sexual selection and speciation:
819	the comparative evidence revisited. Biol. Rev. 86: 367-377.
820	Kuhn, A., Ong, Y. M., Cheng, CY., Wong, T. Y., Quake, S. R. & Burkholder, W. F. 2014.
821	Linkage disequilibrium and signatures of positive selection around LINE-1
822	retrotransposons in the human genome. Proc. Natl. Acad. Sci. USA 111: 8131-8136.
823	Lande, R. 1981. Models of speciation by sexual selection on polygenic traits. <i>Proc. Natl. Acad.</i>
824	Sci. USA <b>78</b> : 3721-3725.
825	Lank, D. B., Farrell, L. L., Burke, T., Piersma, T. & McRae, S. B. 2013. A dominant allele
826	controls development into female mimic male and diminutive female ruffs. Biol. Lett. 9:
827	20130653.
828	Lank, D. B., Smith, C. M., Hanotte, O., Burke, T. & Cooke, F. 1995. Genetic polymorphism for
829	alternative mating behavior in lekking male ruff Philomachus pugnax. Nature 378: 59-62.

830 Le Rouzic, A., Ostbye, K., Klepaker, T. O., Hansen, T. F., Bernatchez, L., Schluter, D., et al. 831 2011. Strong and consistent natural selection associated with armour reduction in 832 sticklebacks. Mol. Ecol. 20: 2483-2493. 833 Leshchiner, I., Alexa, K., Kelsey, P., Adzhubei, I., Austin-Tse, C. A., Cooney, J. D., et al. 2012. 834 Mutation mapping and identification by whole-genome sequencing. Genome Res. 22: 835 1541-1548. 836 Levy, R. & Borenstein, E. (2012) Reverse ecology: from systems to environments and back. In: 837 Evolutionary Systems Biology, (Soyer, O. S., ed.). pp. 329-345. Springer, New York. 838 Lewontin, R. C. 1974. The Genetic Basis of Evolutionary Change. Columbia University Press, 839 New York. 840 Liu, B. 1998. Statistical Genomics: Linkage, Mapping and QTL Analysis. CRC Press, Boca 841 Raton, FL. 842 Loehlin, D. W., Oliveira, D. C., Edwards, R., Giebel, J. D., Clark, M. E., Cattani, M. V., et al. 843 2010. Non-coding changes cause sex-specific wing size differences between closely 844 related species of Nasonia. PLoS Genet. 6: e1000821. 845 Loehlin, D. W. & Werren, J. H. 2012. Evolution of shape by multiple regulatory changes to a growth gene. Science 335: 943-7. 846 847 Lynch, M. & Walsh, B. 1998. Genetics and Analysis of Quantitative Traits. Sinauer, Sunderland, 848 MA. 849 Maklakov, A. A. & Lummaa, V. 2013. Evolution of sex differences in lifespan and aging: Causes 850 and constraints. Bioessays 35: 717-724. 851 Mank, J. E., HultinT Rosenberg, L., Zwahlen, M. & Ellegren, H. 2008. Pleiotropic constraint 852 hampers the resolution of sexual antagonism in vertebrate gene expression. Am. Nat. **171**: 35-43. 853 854 Mank, J. E., Nam, K., Brunstrom, B. & Ellegren, H. 2010. Ontogenetic complexity of sexual 855 dimorphism and sex-specific selection. Mol. Biol. Evol. 27: 1570-1578.

856	Marjoram, P., Zubair, A. & Nuzhdin, S. V. 2014. Post-GWAS: where next? More samples, more
857	SNPs or more biology? Heredity 112: 79-88.
858	Marshall, J. L., Huestis, D. L., Hiromasa, Y., Wheeler, S., Oppert, C., Marshall, S. A., et al.
859	2009. Identification, RNAi knockdown, and functional analysis of an ejaculate protein
860	that mediates a postmating, prezygotic phenotype in a cricket. Plos One 4: e7537.
861	McGuigan, K., Van Homrigh, A. & Blows, M. W. 2008. Genetic analysis of female preference
862	functions as functionT valued traits. Am. Nat. 172: 194-202.
863	McNamara, J. M. & Houston, A. I. 2009. Integrating function and mechanism. Trends Ecol. Evol.
864	<b>24</b> : 670-675.
865	Mead, L. S. & Arnold, S. J. 2004. Quantitative genetic models of sexual selection. <i>Trends Ecol.</i>
866	Evol. 19: 264-271.
867	Miller, M. R., Dunham, J. P., Amores, A., Cresko, W. A. & Johnson, E. A. 2007. Rapid and cost-
868	effective polymorphism identification and genotyping using restriction site associated
869	DNA (RAD) markers. <i>Genome Res.</i> <b>17</b> : 240-248.
870	Moczek, A. P. & Rose, D. J. 2009. Differential recruitment of limb patterning genes during
871	development and diversification of beetle horns. Proc. Natl. Acad. Sci. USA 106: 8992-
872	8997.
873	Mohr, S. E. 2014. RNAi screening in Drosophila cells and in vivo. Methods 68: 82-88.
874	Moran, G. & Poetrokovski, S. 2014. Reduced selection and accumulation of deleterious
875	mutations in genes exclusively expressed in men. Nat. Comm. 5: 4438.
876	Mullon, C., Pomiankowski, A. & Reuter, M. 2012. The effects of selection and genetic drift on
877	the genomic distribution of sexually antagonistic alleles. Evolution 66: 3743-53.
878	Murphy, C. G. & Gerhardt, H. C. 2000. Mating preference functions of individual female barking
879	treefrogs, Hyla gratiosa, for two properties of male advertisement calls. Evolution 54:
880	660-669.

- Nielsen, R., Williamson, S., Kim, Y., Hubisz, M. J., Clark, A. G. & Bustamante, C. 2005.
- Genomic scans for selective sweeps using SNP data. *Genome Res.* **15**: 1566-1575.
- O'Connell, M. R., Oakes, B. L., Sternberg, S. H., East-Seletsky, A., Kaplan, M. & Doudna, J. A.
- 2014. Programmable RNA recognition and cleavage by CRISPR/Cas9. *Nature advance*
- 885 *online*: 10.1038/nature13769.
- Oh, K. P., Fergus, D. J., Grace, J. L. & Shaw, K. L. 2012. Interspecific genetics of speciation
- phenotypes: song and preference coevolution in Hawaiian crickets. *J. Evol. Biol.* **25**:
- 888 1500-1512.
- Olendorf, R., Rodd, F. H., Punzalan, D., Houde, A. E., Hurt, C., Reznick, D. N., et al. 2006.
- Frequency-dependent survival in natural guppy populations. *Nature* **441**: 633-636.
- Panhuis, T. M., Butlin, R., Zuk, M. & Tregenza, T. 2001. Sexual selection and speciation.
- 892 *Trends Ecol. Evol.* **16**: 364-371.
- 893 Parker, D. J., Gardiner, A., Neville, M. C., Ritchie, M. G. & Goodwin, S. F. 2014. The evolution
- of novelty in conserved genes; evidence of positive selection in the Drosophila fruitless
- gene is localised to alternatively spliced exons. *Heredity* **112**: 300-306.
- 896 Parker, G. A. 1970. Sperm competition and its evolutionary consequences in the insects. *Biol.*
- 897 *Rev.* **45**: 525-567.
- 898 Parsch, J. & Ellegren, H. 2013. The evolutionary causes and consequences of sex-biased gene
- 899 expression. *Nat. Rev. Genet.* **14**: 83-87.
- 900 Patton, M. M. 2014. Meiotic drive influences the outcome of sexually antagonistic selection at a
- 901 linked locus. *J. Evol. Biol.*: doi: 10.1111/jeb.12493.
- 902 Payne, J. L. & Wagner, A. 2014. The robustness and evolvability of transcription factor binding
- 903 sites. Science **343**: 875-877.
- 904 Pearson, C. E., Edamura, K. N. & Cleary, J. D. 2005. Repeat instability: mechanisms of
- 905 dynamic mutations. *Nat. Rev. Genet.* **6**: 729-742.

906	Pérez-Escudero, A., Vicente-Page, J., Hinz, R. C., Arganda, S. & de Polavieja, G. G. 2014.
907	idTracker: tracking individuals in a group by automatic identification of unmarked
908	animals. <i>Nat. Methods</i> <b>11</b> : 743-748.
909	Perry, J. C., Harrison, P. W. & Mank, J. E. 2014. The ontogeny and evolution of sex-biased
910	gene expression in Drosophila melanogaster. Mol. Biol. Evol. 31: 1206-1219.
911	Pespeni, M. H., Sanford, E., Gaylord, B., Hill, T. M., Hosfelt, J. D., Jaris, H. K., et al. 2013.
912	Evolutionary change during experimental ocean acidification. Proc. Natl. Acad. Sci. USA
913	<b>110</b> : 6937-6942.
914	Pointer, M. A., Harrison, P. W., Wright, A. E. & Mank, J. E. 2013. Masculinization of gene
915	expression Is associated with exaggeration of male sexual dimorphism. PLoS Genet. 9:
916	1003697.
917	Pomiankowski, A. & Iwasa, Y. 1998. Runaway ornament diversity caused by Fisherian sexual
918	selection. Proc. Natl. Acad. Sci. USA 95: 5106-5111.
919	Pomiankowski, A., Iwasa, Y. & Nee, S. 1991. The evolution of costly male preferences. I.
920	Fisher and biased mutation. Evolution 45: 1422-1430.
921	Pomiankowski, A. & Møller, A. P. 1995. A resolution of the lek paradox. <i>Proc. R. Soc. Lond.</i> ,
922	Ser. B: Biol. Sci. <b>260</b> : 21-29.
923	Prokop, Z. M., Michalczyk, L., Drobniak, S. M., Herdegen, M. & Radwan, J. 2012. Meta-analysis
924	suggests choosy females get sexy sons more than "good genes". Evolution 66: 2665-
925	2673.
926	Prokuda, A. Y. & Roff, D. A. 2014. The quantitative genetics of sexually selected traits, preferred
927	traits and preference: a review and analysis of the data. J. Evol. Biol. 27: 2283-96.
928	Qvarnström, A., Brommer, J. E. & Gustafsson, L. 2006. Testing the genetics underlying the co-
929	evolution of mate choice and ornament in the wild. Nature 441: 84-86.
930	Radwan, J. 2008. Maintenance of genetic variation in sexual ornaments: a review of the
931	mechanisms. Genetica 134: 113-127.

932	Randall, J. C., Winkler, T. W., Kutalik, Z., Berndt, S. I., Jackson, A. U., Monda, K. L., et al. 2013
933	Sex-stratified genome-wide association studies including 270,000 individuals show
934	sexual dimorphism in genetic loci for anthropometric traits. PLoS Genet. 9: e1003500.
935	Rideout, E. J., Billeter, J. C. & Goodwin, S. F. 2007. The sex-determination genes fruitless and
936	doublesex specify a neural substrate required for courtship song. Curr. Biol. 17: 1473-
937	1478.
938	Ritchie, M. G. 2000. The inheritance of female preference functions in a mate recognition
939	system. Proc. R. Soc. Lond., Ser. B: Biol. Sci. 267: 1-6.
940	Ritchie, M. G. 2007. Sexual selection and speciation. Annu. Rev. Ecol., Evol. Syst. 38: 79-102.
941	Rittschof, C. C. & Robinson, G. E. 2014. Genomics: moving behavioural ecology beyond the
942	phenotypic gambit. Anim. Behav. 92: 263-270.
943	Rockman, M. V. 2012. The QTN program and the alleles that matter for evolution: all that's gold
944	does not glitter. Evolution 66: 1-17.
945	Rowe, L. & Houle, D. 1996. The lek paradox and the capture of genetic variance by condition-
946	dependent traits. Proc. R. Soc. Lond., Ser. B: Biol. Sci. 263: 1415-1421.
947	Ryan, M. J. & Keddy-Hector, A. 1992. Directional patterns of female mate choice and the role of
948	sensory biases. Am. Nat. 139: s4-s35.
949	Santos, M. E., Braasch, I., Boileau, N., Meyer, B. S., Sauteur, L., Böhne, A., et al. 2014. The
950	evolution of cichlid fish egg-spots is linked with a cis-regulatory change. Nat. Comm. 5:
951	5149.
952	Savolainen, O., Lascoux, M. & Merilä, J. 2013. Ecological genomics of local adaptation. Nat.
953	Rev. Genet. <b>14</b> : 807-820.
954	Schielzeth, H., Kempenaers, B., Ellegren, H. & Forstmeier, W. 2012. QTL linkage mapping of
955	zebra finch beak color shows an oligogenic control of a sexually selected trait. Evolution
956	<b>66</b> : 18-30.

957	Schlötterer, C., Tobler, R., Kofler, R. & Nolte, V. 2014. Sequencing pools of individuals - mining
958	genome-wide polymorphism data without big funding. Nat. Rev. Genet. 15: 749-763.
959	Schneeberger, K. & Weigel, D. 2011. Fast-forward genetics enabled by new sequencing
960	technologies. Trends Plant Sci. 16: 282-288.
961	Seehausen, O., Butlin, R. K., Keller, I., Wagner, C. E., Boughman, J. W., Hohenlohe, P. A., et
962	al. 2014. Genomics and the origin of species. Nat. Rev. Genet. 15: 176-192.
963	Servedio, M. R. & Bürger, R. 2014. The couterintuitive role of sexual selection in species
964	maintenance and speciation. Proc. Natl. Acad. Sci. USA 111: 8113-8118.
965	Sham, P., Bader, J. S., Craig, I., O'Donovan, M. & Owen, M. 2002. DNA pooling: A tool for
966	large-scale association studies. Nat. Rev. Genet. 3: 862-871.
967	Shaw, K. L. & Herlihy, D. P. 2000. Acoustic preference functions and song variability in the
968	Hawaiian cricket Laupala cerasina. Proc. R. Soc. Lond., Ser. B: Biol. Sci. 267: 577-584.
969	Shaw, K. L., Parsons, Y. M. & Lesnick, S. C. 2007. QTL analysis of a rapidly evolving speciation
970	phenotype in the Hawaiian cricket Laupala. Mol. Ecol. 16: 2879-2892.
971	Shuster, S. M. & Sassaman, C. 1997. Genetic interaction between male mating strategy and
972	sex ratio in a marine isopod. Nature 388: 373-377.
973	Shuster, S. M. & Wade, M. J. 1991. Equal mating success among male reproductive strategies
974	in a marine isopod. Nature <b>350</b> : 608-610.
975	Sinervo, B. & Lively, C. M. 1996. The rock-paper-scissors game and the evolution of alternative
976	male strategies. Nature 380: 240-243.
977	Slate, J. 2013. From Beavis to beak color: a simulation study to examine how much QTL
978	mapping can reveal about the genetic architecture of quantitative traits. Evolution 67:
979	1251-1262.
980	Snell-Rood, E. C., Cash, A., Han, M. V., Kijimoto, T., Andrews, J. & Moczek, A. P. 2011.
981	Developmental decoupling of alternative phenotypes: insights from the transcriptomes of
982	horn polyphenic beetles. Evolution 65: 231-245.

983 Soria-Carrasco, V., Gompert, Z., Comeault, A. A., Farkas, T. E., Parchman, T. L., Johnston, J. 984 S., et al. 2014. Stick insect genomes reveal natural selection's role in parallel speciation. 985 Science **344**: 738-742. 986 Stuglik, M. T., Babik, W., Prokop, Z. & Radwan, J. 2014. Alternative reproductive tactics and sex-biased gene expression: the study of the bulb mite transcriptome. Ecol. Evol. 4: 623-987 988 632. 989 Swanson, W. J. & Vacquier, V. D. 1995. Extraordinary divergence and positive Darwinian 990 selection in a fusagenic protein coating the acrosomal process of abalone spermatozoa. 991 Proc. Natl. Acad. Sci. USA 92: 4957-4961. 992 Swanson, W. J. & Vacquier, V. D. 2002. The rapid evolution of reproductive proteins. Nat. Rev. 993 Genet. 3: 137-144. 994 Tajima, F. 1989. Statistical method for testing the neutral mutation hypothesis by DNA 995 polymorphism. *Genetics* **123**: 585-95. 996 Takahata, N. & Nei, M. 1990. Allelic genealogy under overdominant and frequency-dependent 997 selection and polymorphism of major histocompatibility complex loci. Genetics 124: 967-998 78. 999 Taylor, P. D. & Williams, G. C. 1982. The lek paradox is not resolved. *Theor. Popul. Biol.* 22: 1000 392-409. 1001 Travisano, M. & Shaw, R. G. 2013. Lost in the map. Evolution 67: 305-314. 1002 Turner, T. L. & Miller, P. M. 2012. Investigating natural variation in Drosophila courtship song by 1003 the evolve and resequence approach. *Genetics* **191**: 633-U516. 1004 Van Dyken, J. D. & Wade, M. J. 2010. The genetic signature of conditional expression. Genetics 1005 **184**: 557-70. 1006 Viguerie, N., Montastier, E., Maoret, J.-J., Roussel, B., Combes, M., Valle, C., et al. 2012. 1007 Determinants of human adipose tissue gene expression: impact of diet, sex, metabolic 1008 status, and cis genetic regulation. PLoS Genet. 8: e1002959.

1009 Visscher, P. M., Brown, M. A., McCarthy, M. I. & Yang, J. 2012. Five years of GWAS discovery. 1010 The American Journal of Human Genetics **90**: 7-24. 1011 Wang, X., Weigel, D. & Smith, L. M. 2013. Transposon variants and their effects on gene 1012 expression in Arabidopsis. PLoS Genet. 9: e1003255. 1013 Warren, I. A., Gotoh, H., Dworkin, I. M., Emlen, D. J. & Lavine, L. C. 2013. A general 1014 mechanism for conditional expression of exaggerated sexually-selected traits. Bioessays 1015 **35**: 889-899. 1016 Wells, K. D. 1977. The social behaviour of anuran amphibians. Anim. Behav. 25: 666-693. 1017 Whittle, C. A. & Johannesson, H. 2013. Evolutionary dynamics of sex-biased genes in a 1018 hermaphrodite fungus. Mol. Biol. Evol. 30: 2435-2446. 1019 Wilkins, A. S. (2014) "The genetic tool-kit": The life-history of an important metaphor. In: 1020 Advances in Evolutionary Developmental Biology, (Streelman, J. T., ed.). pp. 1-14. John 1021 Wiley and Sons, Inc., New York. 1022 Wilkinson, G. S. & Johns, P. M. (2005) Sexual selection and the evolution of mating systems in 1023 flies. In: The Evolutionary Biology of Flies, (Wiegmann, B. M. & Yeates, D. K., eds.). pp. 1024 312-329. Columbia University Press, New York. 1025 Wilkinson, G. S., Johns, P. M., Metheny, J. D. & Baker, R. H. 2013. Sex-biased gene 1026 expression during head development in a sexually dimorphic stalk-eyed fly. Plos One 8: 1027 e59826. 1028 Williams, T. M. & Carroll, S. B. 2009. Genetic and molecular insights into the development and 1029 evolution of sexual dimorphism. Nat. Rev. Genet. 10: 797-804. 1030 Wright, S. 1951. The genetical structure of populations. *Annals of Eugenics* **15**: 323-354. 1031 Wyman, M. J., Cutter, A. D. & Rowe, L. 2012. Gene duplication in the evolution of sexual 1032 dimorphism. Evolution 66: 1556-1566. 1033 Xue, Z., Ren, M., Wu, M., Dai, J., Rong, Y. S. & Gao, G. 2014. Efficient gene knock-out and 1034 knock-in with transgenic Cas9 in Drosophila. G3 4: 925-929.

1035	Yang, X., Schadt, E. E., Wang, S., Wang, H., Arnold, A. P., Ingram-Drake, L., et al. 2006.
1036	Tissue-specific expression and regulation of sexually dimorphic genes in mice. Genome
1037	Res. 16: 995-1004.
1038	Young, L. J. & Wang, Z. 2004. The neurobiology of pair bonding. <i>Nat. Neurosci.</i> <b>7</b> : 1048-1054.
1039	Zhang, G., Li, C., Li, Q., Li, B., Larkin, D. M., Lee, C., et al. 2014. Comparative genomics
1040	reveals insights into avian genome evolution and adaptation. Science 346: 1311-20.
1041	Zhang, Y., Sturgill, D., Parisi, M., Kumar, S. & Oliver, B. 2007. Constraint and turnover in sex-
1042	biased gene expression in the genus Drosophila. Nature 450: 233-U2.
1043	

## 1044 1045

 Table 1
 Glossary of terms

Term	Definition
Alternative	production of multiple messenger RNA variants from a single gene
splicing	through different combinations of exons
Binding site motif	a short sequence (typically 4-30 bp) of DNA that is bound by molecules
	such as transcription factors
Candidate gene	a gene already known, or suspected (e.g. through homology), to be
	involved in the development of a phenotypic trait
Cis-acting	a region of DNA that influences the expression of nearby genes
element	
Differential gene	comparison of the expression level for a given gene between samples
expression	Here this is either between males and females or between individuals of
	the same sex that differ in a sexually selected phenotype
Forward genetics	identifies genes that influence phenotypes by associating phenotypic
	variation with genetic sequence variation either by mapping or cloning
GWAS	genome-wide association studies, involve testing for an association
	between variable markers, such as a single nucleotide polymorphisms,
	and the expression of a phenotypic trait, across the entire genome
Locus of sexual	the underlying sequence variants that cause differences in sexually
selection	selected traits within or between the sexes
QTL(N)	quantitative trait locus (nucleotide), a region of the genome that
	significantly associates with phenotypic variation present among lines or
	strains
Nonsynonymous	a single nucleotide change that alters the amino-acid sequence of a
substitution	protein

Regulatory a set of genes that interact via RNA, proteins or other molecu	มเยร เต	)
---	---------	---

network control the expression of RNA or protein

RADseq Restriction-site associated DNA sequencing, a reduced representational

library (RRL) method for locating a large number of genetic markers

(e.g. SNPs) throughout the genome that utilizes only those sequences

flanking restriction sites where a particular restriction enzyme cuts DNA

Reverse genetics disrupts or modifies a target gene to determine its phenotypic effect

Sex-specific non- Region of the Y or W sex chromosome that never recombines during

recombining meiosis and is either only present in males (Y chromosome) or females

region (W chromosome)

SNP single nucleotide polymorphism, a population characteristic in which

more than one nucleotide (C,A,T or G) is present within or between

individuals at a single genomic site.

Synonymous a nucleotide substitution in a codon that does not alter the amino-acid

substitutions sequence of the translated protein

Selective sweep reduction of polymorphism in a genomic region caused by recent

positive selection on an allele, resulting in rapid increase in frequency

Transcription protein that controls the expression pattern of a gene by binding to

factor regulatory elements

Transcriptome all of the expressed genes within an individual's genome at a given time

or condition

Transposable a genomic sequence that can change its location within the genome

element either by an RNA intermediate or by excision and insertion of DNA

Trans-acting a protein or RNA molecule that influences gene regulation elsewhere in

element the genome

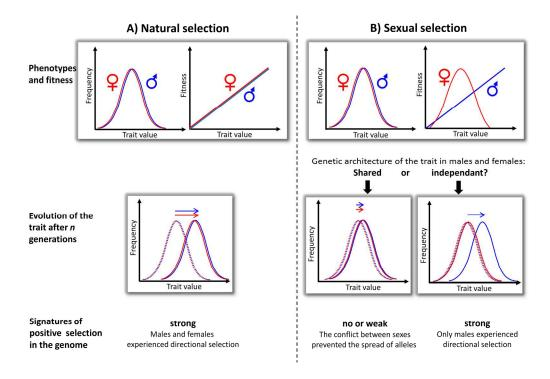
## Figure Legends

Figure 1. Comparison of the effects of natural (A) and sexual (B) selection on the evolution of male and female phenotypes. The arrows denote the change in average phenotype after several generations for males (blue) and females (red).

Figure 2. Overview of forward genetic approaches for identifying genes that control expression of traits involved in sexual selection. The trait used to group individuals may be, for example, a male secondary sexual character, any measure of male attractiveness (e.g. mating success), or female preferences (panel A). Comparisons can be limited to a set of candidate genes (e.g. left panel in B, where expression levels of one candidate and one control gene are assessed) or performed at the scale of the whole genome (the three other panels in B), taking advantage of high throughput sequencing methods (available for RNA and DNA). Comparative transcriptomics can be used to identify genes that are expressed at different levels between individuals with contrasted phenotypes, while QTL (quantitative trait locus) mapping and GWAS (genome-wide association studies) pinpoint allelic variants at a locus associated with phenotypic variation.

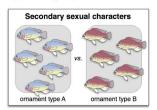
Figure 3. Overview of reverse genetic approaches for functional validation of a candidate gene. In the species considered the candidate gene controls variation in a male secondary sexual character with the variation among males resulting either from a genetic polymorphism (e.g. different alleles at a locus encode different male phenotypes) or from the amount of gene product (e.g. the amount of protein determines alternative male phenotypes). Knocking-out such a gene using CRISPR technology (Panel A) leads to a non-functional protein because of frameshifts or premature stop codons and confirms that males homozygous for the disrupted

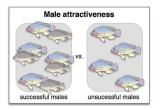
in order to evaluate the phenotypic effect of different alleles in the same genetic background. For genes with pleiotropic effects, knocking-down candidate gene expression with RNA interference (Panel B) can be used to test causation at a specific developmental stage without genome editing. Alternatively, viral-mediated transfer (Panel C) provides a way to express a candidate gene (or its different alleles) in another genetic background or species to evaluate its phenotypic effect in adults.	allele have an altered phenotype. CRISPR approaches can also be used to edit allelic variants
interference (Panel B) can be used to test causation at a specific developmental stage without genome editing. Alternatively, viral-mediated transfer (Panel C) provides a way to express a candidate gene (or its different alleles) in another genetic background or species to evaluate its	in order to evaluate the phenotypic effect of different alleles in the same genetic background.
genome editing. Alternatively, viral-mediated transfer (Panel C) provides a way to express a candidate gene (or its different alleles) in another genetic background or species to evaluate its	For genes with pleiotropic effects, knocking-down candidate gene expression with RNA
candidate gene (or its different alleles) in another genetic background or species to evaluate its	interference (Panel B) can be used to test causation at a specific developmental stage without
	genome editing. Alternatively, viral-mediated transfer (Panel C) provides a way to express a
phenotypic effect in adults.	candidate gene (or its different alleles) in another genetic background or species to evaluate its
	phenotypic effect in adults.

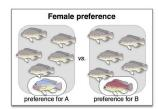


Comparison of the effects of natural (A) and sexual (B) selection on the evolution of male and female phenotypes. The arrows denote the change in average phenotype after several generations for males (blue) and females (red).  $190x142mm (300 \times 300 \text{ DPI})$ 

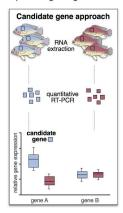
## A) Phenotyping

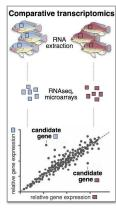


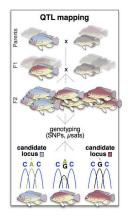





## B) Finding the genes/loci



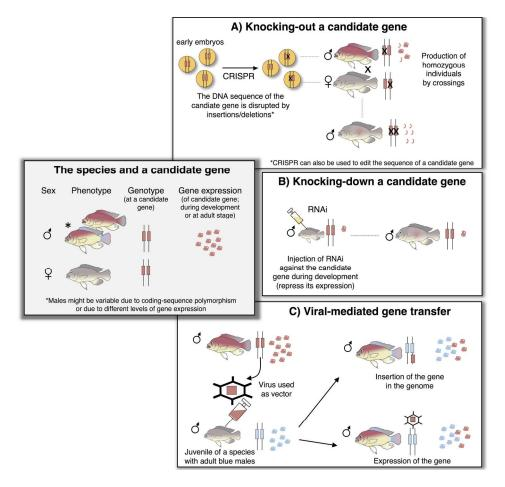






Overview of forward genetic approaches for identifying genes that control expression of traits involved in sexual selection. The trait used to group individuals may be, for example, a male secondary sexual character, any measure of male attractiveness (e.g. mating success), or female preferences (panel A). Comparisons can be limited to a set of candidate genes (e.g. left panel in B, where expression levels of one candidate and one control gene are assessed) or performed at the scale of the whole genome (the three other panels in B), taking advantage of high throughput sequencing methods (available for RNA and DNA). Comparative transcriptomics can be used to identify genes that are expressed at different levels between individuals with contrasted phenotypes, while QTL (quantitative trait locus) mapping and GWAS (genomewide association studies) pinpoint allelic variants at a locus associated with phenotypic variation.

254x191mm (300 x 300 DPI)



Overview of reverse genetic approaches for functional validation of a candidate gene. In the species considered the candidate gene controls variation in a male secondary sexual character with the variation among males resulting either from a genetic polymorphism (e.g. different alleles at a locus encode different male phenotypes) or from the amount of gene product (e.g. the amount of protein determines alternative male phenotypes). Knocking-out such a gene using CRISPR technology (Panel A) leads to a non-functional protein because of frameshifts or premature stop codons and confirms that males homozygous for the disrupted allele have an altered phenotype. CRISPR approaches can also be used to edit allelic variants in order to evaluate the phenotypic effect of different alleles in the same genetic background. For genes with pleiotropic effects, knocking-down candidate gene expression with RNA interference (Panel B) can be used to test causation at a specific developmental stage without genome editing. Alternatively, viral-mediated transfer (Panel C) provides a way to express a candidate gene (or its different alleles) in another genetic background or species to evaluate its phenotypic effect in adults.

190x172mm (300 x 300 DPI)