

OPEN ACCESS

Citation: Kowalska JD, Shepherd L, Ankiersztejn-Bartczak M, Cybula A, Czeszko-Paprocka H, Firląg-Burkacka E, et al. (2016) Poor Linkage to Care Despite Significant Improvement in Access to Early cART in Central Poland – Data from Test and Keep in Care (TAK) Project. PLoS ONE 11(10): e0162739. doi:10.1371/journal.pone.0162739

Editor: Dimitrios Paraskevis, National and Kapodistrian University of Athens, GREECE

Received: May 22, 2016

Accepted: August 26, 2016

Published: October 6, 2016

Copyright: © 2016 Kowalska et al. This is an open access article distributed under the terms of the Creative Commons Attribution License, which permits unrestricted use, distribution, and reproduction in any medium, provided the original author and source are credited.

Data Availability Statement: All relevant data are within the paper.

Funding: The TAK project received unrestricted research grants from Research Development Foundation in Hospital for Infectious Diseases, Abbvie Poland and Gilead Sciences Poland. The funders had no role in study design, data collection and analysis, decision to publish, or preparation of the manuscript. This does not alter the authors' adherence to PLOS ONE policies on sharing data and materials.

RESEARCH ARTICLE

Poor Linkage to Care Despite Significant Improvement in Access to Early cART in Central Poland – Data from Test and Keep in Care (TAK) Project

Justyna D. Kowalska^{1,2}*, Leah Shepherd³, Magdalena Ankiersztejn-Bartczak⁴, Aneta Cybula⁵, Hanna Czeszko-Paprocka¹, Ewa Firląg-Burkacka¹, Amanda Mocroft³, Andrzej Horban^{1,2}

1 Hospital for Infectious Diseases, HIV Out-Patient Clinic, Warsaw, Poland, 2 Medical University of Warsaw, Department for Adult's Infectious Diseases, Warsaw, Poland, 3 Department of Infection and Population Health, University College London, London, United Kingdom, 4 Foundation of Social Education (FES), Warsaw, Poland, 5 Medical University of Warsaw, Department of Infectious and Tropical Diseases and Hepatology, Warsaw, Poland

* jdkowalska@gmail.com

Abstract

Background

The main objective of the TAK project is investigating barriers in accessing HIV care after HIV-diagnosis at the CBVCTs of central Poland. Here we describe factors associated with and changes over time in linkage to care and access to cART.

Method

Data collected in 2010–2013 in CBVCTs were linked with HIV clinics records using unique identifiers. Individuals were followed from the day of CBVCTs visit until first clinical visit or 4/06/2014. Cox-proportional hazard models were used to identify factors associated with being linked to care and starting cART.

Results

In total 232 persons were diagnosed HIV-positive and 144 (62.1% 95%CI: 55.5–68.3) persons were linked to care. There was no change over time in linkage to care (p = 0.48), while time to starting cART decreased (p = 0.02). Multivariate factors associated with a lower rate of linkage to care were hetero/bisexual sexual orientation, lower education, not having an HIV-positive partner and not using condoms in a stable relationship. Multivariate factors associated with starting cART were lower education, recent year of linked to care, and first HIV RNA and CD4 cell count.

Conclusions

Benefits of linkage to care, measured by access to early treatment, steadily improved in recent years. However at least 1 in 3 persons aware of their HIV status in central Poland



Competing Interests: The authors of this paper declare no conflict of interest.

remained outside professional healthcare. Persons at higher risk of remaining outside care, thus target population for future interventions, are bi/heterosexuals and those with lower levels of education.

Introduction

It is estimated that up to 50% of HIV positive persons in Europe are unaware of their HIV infection and half of those newly diagnosed present late for care in Central and Eastern Europe [1-3]. Early diagnosis and initiation of combination antiretroviral therapy (cART) reduce morbidity and mortality to a significant degree, as well as reducing rates of onward HIV transmission and health care costs [4, 5]. In order for this to occur, two crucial conditions must be met: firstly HIV should be diagnosed in a timely manner and secondly the patient should present to and be retained in medical care [6-8].

Increased HIV testing and strengthening of care pathways are encouraged in all settings. WHO and ECDC both recommend decentralization and diversification of HIV testing systems at both local and national levels [9]. This presents new challenges for linkage and engagement in HIV care, but there are few guidelines addressing this point [10]. Linkage to care remains an under investigated element in the continuum of care. Research into prompt linkage to and successful retention in HIV care in Central and Eastern Europe is limited, despite being highlighted as an important area for improving the quality of HIV care and containing the epidemic [11].

The Test and Keep in Care (TAK) project was initiated in response to the above, focusing on linkage to care of people who test HIV positive at three community-based voluntary counselling and testing facilities (CBVCTs) in central Poland. The main objective of the project is to estimate the proportion of HIV-positive persons linked and retained at each stage of HIV care and to investigate related factors in order to target effective interventions for linkage to care. The preliminary results indicated that significant proportion of patients were not linked to care [12]. Here we investigate factors associated with linkage to care and access to cART between 2010 and 2013 and describe changes in rates over time.

Method

Study methods

The detailed study methods were published elsewhere [12]. Briefly, data collected between 1/1/ 20110 and 31/12/2013 in three CBVCTs were linked with HIV clinics' records using Western blot test number as the unique identifier. All persons tested HIV-positive receive detailed information about HIV specialist clinics where they can make an appointment over the phone or in person. Each person arriving at the clinic is seen by an HIV specialist immediately or at the time of his/hers choice and a personalized medical record is started. Persons registered in HIV clinics are followed routinely according to standards of medical care set by the European and Polish AIDS Societies [13].

Data collected in the study include pre-clinical data, which is self-reported by CBVCT clients on questionnaires standardised by National AIDS Centre. Information collected includes: nationality, level of education, sexual orientation, whether any HIV test had been performed previously and its location, number of tests within last year, year of test(s), details about sexual contacts, if ever tested for STI, hepatitis B and C, if partner was tested for HIV, if partner is HIV-positive, whether client was in a stable relationship within last year, condom use with stable partners and/or casual partners, number of stable and/or casual partners. This information is self-assessed by the CBVCT client, for example "stable relationship" reflects the client's perspective and is not pre-defined. Clinical data included medical information collected by HIV clinics as part of routine healthcare.

Patients and Inclusion criteria

People who were diagnosed HIV-positive in CBVCTs between 1/1/2010 and 31/12/2013 were included in the analysis. For the purpose of this study CBVCT clients who had a reactive HIV screening test (fourth generation test) were considered HIV-positive. Linkage to care was defined as date of first visit in the HIV clinic. Persons who tested HIV-positive, but failed to return to CBVCT for confirmatory Western-blot test, did not collected the confirmatory test or did not agree to de-coding of the confirmatory test were considered lost to care. Individuals were followed from the date of CBVCTs visit until earliest of first clinical visit or 4/06/2014.

Patients who were linked to care were further followed to determine whether they commenced cART (defined as receiving three or more antiretroviral drugs [ARVs]), from date of first clinical visit until date of first cART or 4/06/2014.

Ethical approvals

The study has been approved by the Bioethical Committee of the Medical University of Warsaw (AKBE/99/16). Due to the anonymous character of CBVCT testing informed consent was not collected.

Statistical analyses

Baseline characteristics of those who were linked to care and commenced cART were separately compared to those who were not using chi-squared test for categorical and Wilcoxon-Mann-Whitney for numerical variables. Kaplain-Meier estimates and log-rank tests were used to compare the rates of linkage to care and starting cART by year. Cox-proportional hazard models were used to identify factors associated with being linked to care (baseline date was HIV test date) and starting cART (baseline date was first visit in HIV clinic). Variables that were significant in the univariate analysis (defined as P-value <0.1) were adjusted for in the multivariate analysis. Variables considered for inclusion in both models were age at HIV test, gender, nationality, education, sexual orientation, test location, number of tests within last year, year of test, sexually transmitted infections, whether the partner was tested, whether partner was HIV-positive, if in a stable relationship within the last year, condom use with stable partners, condom use with casual partners, number of stable partners ever and in the last year, number of casual partners ever and in the last year. Additional variables considered for inclusion in the model for commencing cART; were measured at baseline and were Hepatitis B (HBV) and Hepatitis C (HCV) status, syphilis, HIV RNA level, lymphocyte CD4+ count, as well as CD3+, CD8+ and CD4+/CD8+ ratio. Correlation between clinical variables (HIV RNA level, CD4+ at first visit, CD3+, CD8+, CD4+/CD8+ ratio at first visit) were assessed using Spearman's rho.

All statistical tests were two sided and a type I error rate of 5%. All statistical analyses were performed using SAS 9.3 (Statistical Analysis Software, Cary NC, USA).

Results

In the study period, between 1/1/20110 and 31/12/2013, 232 persons were diagnosed HIV-positive in three CBVCTs. They were mostly Polish (96.1%), living in the central region of Poland (94.0%) and having higher education (77.6%). Among them 94.8% were male, 75.4% were men having sex with men (MSM), 22.8% had a HIV-positive partner, 11.6% were in a stable relationship and 36.2% had a partner who ever tested for HIV. Median age was 30.1 (IQR: 25.2–35.9) years.

Linkage to care

One hundred and forty four (62.1% with 95%CI: 55.5%–68.3%) persons were linked to care. Of those who were linked to care, 68.8% of linked patients registered within one month and 81.3% registered within three months from testing. There was no change over time in the proportion of persons linked to care (global p = 0.48) (Table 1, Fig 1A). The median time from the date of HIV test till first visit in HIV clinic was 0.6 (0.4–1.1) and till first lymphocyte CD4+ measurement was 0.6 (IQR: 0.4–1.0) months.

Persons linked to care were o more likely to be MSM (83.3% vs. 62.5%; p<0.01), have an HIV-positive partner (27.8% vs. 14.8%; p = 0.02), to be using condom in a stable relationship (48.6% vs. 34.1%; p = 0.031) and less likely to remain in a stable relationship within last year (8.3% vs. 17.0%; p = 0.05) as compared to persons not linked to care. Other pre-clinical characteristics did not differ significantly (Table 1).

In univariate models lower or unknown level of education (Hazard ratio [HR] = 0.70; 95% confidence interval [95%CI]: 0.46,1.06), bi- or heterosexual orientation (0.48; 0.31,0.75), having HIV-negative or HIV unknown status partner (0.67;0.46,0.96) and not using condoms with stable partner (0.68; 0.49,0.94) significantly decreased the chance of being linked to care. Older age was increasing the chance of being linked to care (HR per 10 years older: 1.29; 1.07,1.55) (Fig 2). After adjustment for age and factors with P<0.1, the chance of being linked to care was lower in those who were of bi- or heterosexual orientation (0.47; 0.25,0.87), lower or unknown level of education (0.58; 0.37,0.91) and not using condoms with stable partner (0.60; 0.43,0.85). Age remained the factor significant improving the likelihood of linkage by 61% per 10 years older (1.61; 1.30,2.00) (Fig 2). The median age at HIV test was 27.4 (IQR:24.2–34.1) years for those not linked and 30.4 (27.1–36.1) years for those linked to care. HIV status of partner, and being in a stable relationship were no longer significant after adjustment.

Starting cART

Among the 144 people who were linked to care, 117 (81.3%) started cART during 118 personyears of follow up. The median follow-up per person was 5 (95% CI: 1–16) months.

The median age at first visit at the HIV clinic was 30.6 (IQR: 27.1,36.3) years. The median baseline lymphocyte CD3+ count was 1315 (1071, 1736) cells/ μ l, CD4+ count was 394 (292,507) cells/ μ l, CD8+ count was 850 (608,1182) cells/ μ l, median lymphocyte CD4+/CD8 + ratio was 0.4 (0.3,0.7) and HIV RNA 4.5 (3.9, 5.1) log10 copies/ml. In terms of co-infections 3 (2.1%) patients were anti-HCV positive, 16 (11.1%) of patients had HBV infection in the past but none had positive HBs antigen and 30 (20.8%) had positive Venereal Disease Research Laboratory test (VDRL) (Table 2).

Pre-clinical characteristics were comparable between patients who started and not yet started cART. In terms of clinical characteristics, patients who started cART were more likely to have HIV RNA above 10 000 copies/ml (79.5% vs. 40.7%, p<0.01) and lymphocyte CD4 + count below 350 cells/µl (40.2% vs. 7.4%, p<0.01). They did not differ significantly in respect to VDRL, anti-HCV or anti-HBc total antibody statuses. There were 3 people who were HCV positive at baseline, all of whom started cART. Due to low numbers baseline HCV status was not considered for inclusion in cox models.

Table 1. Baseline pre-clinical characteristics for those who were linked to care and for those who started cART.

PLOS ONE

		Linked to care				Started cART		
Factors	Total n (%)	no	yes	p-value	Total n (%)	no	yes	p-value
All	232 (100)	88 (100)	144 (100)		144 (100)	27 (100)	117 (100)	
Age at first visit								
< = 30	116 (50.0)	50 (56.8)	66 (45.8)	0.10	63 (43.8)	12 (44.4)	51 (43.6)	0.94
>30	116 (50.0)	38 (43.2)	78 (54.2)		81 (56.3)	15 (55.6)	66 (56.4)	
Sex								
Male	220 (94.8)	83 (94.3)	137 (95.1)	0.78	137 (95.1)	25 (92.6)	112 (95.7)	0.50
Female	12 (5.2)	5 (5.7)	7 (4.9)		7 (4.9)	2 (7.4)	5 (4.3)	
Nationality								
Polish	223 (96.1)	83 (94.3)	140 (97.2)	0.28	140 (97.2)	27 (100)	113 (96.6)	0.98
Other	9 (3.9)	5 (5.7)	4 (2.8)		4 (2.8)	0 (0.0)	4 (3.4)	
Education								
high	180 (77.6)	63 (71.6)	117 (81.3)	0.09	117 (81.3)	22 (81.5)	95 (81.2)	0.97
lower than high/unknown	52 (22.4)	25 (28.4)	27 (18.8)		27 (18.8)	5 (18.5)	22 (18.8)	
Sexual orientation								
Homosexual	175 (75.4)	55 (62.5)	120 (83.3)	< .001	120 (83.3)	20 (74.1)	100 (85.5)	0.16
Bi/heterosexual	57 (24.6)	33 (37.5)	24 (16.7)		24 (16.7)	7 (25.9)	17 (14.5)	
Test location								
CBVCT	128 (55.2)	44 (50.0)	84 (58.3)	0.22	84 (58.3)	18 (66.7)	66 (56.4)	0.33
Other	104 (44.8)	44 (50.0)	60 (41.7)		60 (41.7)	9 (33.3)	51 (43.6)	
Number of ests within last year								
None	65 (28.0)	25 (28.4)	40 (27.8)	0.92	40 (27.8)	6 (22.2)	34 (29.1)	0.48
1+	167 (72.0)	63 (71.6)	104 (72.2)		104 (72.2)	21 (77.8)	83 (70.9)	
Year of test								
2010	32 (13.8)	14 (15.9)	18 (12.5)	0.57				
2011/10	76 (32.8)	31 (35.2)	45 (31.3)		60 (41.7)	11 (40.7)	49 (41.9)	0.94
2012	70 (30.2)	22 (25.0)	48 (33.3)		45 (31.3)	8 (29.6)	37 (31.6)	
2013	54 (23.3)	21 (23.9)	33 (22.9)		40 (27.1)	8 (29.6)	31 (26.5)	
Sexually transmitted infection								
No/unknown	197 (84.9)	77 (87.5)	120 (83.3)	0.39	120 (83.3)	20 (74.1)	100 (85.5)	0.16
Yes	35 (15.1)	11 (12.5)	24 (16.7)		24 (16.7)	7 (25.9)	17 (14.5)	
Partner tested								
No/unknown	148 (63.8)	56 (63.6)	92 (63.9)	0.97	92 (63.9)	20 (74.1)	72 (61.5)	0.23
Yes	84 (36.2)	32 (36.4)	52 (36.1)		52 (36.1)	7 (25.9)	45 (38.5)	
Partner HIV+								
No/unknown	179 (77.2)	75 (85.2)	104 (72.2)	0.02	104 (72.2)	18 (66.7)	86 (73.5)	0.48
Yes	53 (22.8)	13 (14.8)	40 (27.8)		40 (27.8)	9 (33.3)	31 (26.5)	
In a stable relationship within last year		-/	-/			-/	-/	
No/unknown	205 (88.4)	73 (83.0)	132 (91.7)	0.05	132 (91.7)	24 (88.9)	108 (92.3)	0.56
Yes	27 (11.6)	15 (17.0)	12 (8.3)		12 (8.3)	3 (11.1)	9 (7.7)	
Condom use with stable partners		-/	-/					
Yes	100 (43.1)	30 (34.1)	70 (48.6)	0.03	70 (48.6)	12 (44.4)	58 (49.6)	0.63
No/unknown	132 (56.9)	58 (65.9)	74 (51.4)		74 (51.4)	15 (55.6)	59 (50.4)	
Condom use with casual partners							()	
Yes	132 (56.9)	47 (53.4)	85 (59.0)	0.40	85 (59.0)	16 (59.3)	69 (59.0)	0.98
No/unknown	102 (88.5)	41 (46.6)	59 (41.0)		59 (41.0)	11 (40.7)	48 (41.0)	0.00
Number of stable artners				_				

(Continued)



Table 1. (Continued)

		Linked to care				Started cART		
Factors	Total n (%)	no	yes	p-value	Total n (%)	no	yes	p-value
1–5,unknown	67 (28.9)	29 (33.0)	38 (26.4)	0.55	38 (26.4)	6 (22.2)	32 (27.4)	0.81
6–20	93 (40.1)	34 (38.6)	59 (41.0)		59 (41.0)	11 (40.7)	48 (41.0)	
>21	72 (31.0)	25 (28.4)	47 (32.6)		47 (32.6)	10 (37.0)	37 (31.6)	
Number of casual partners								
1–5,unknown	176 (75.9)	69 (78.4)	107 (74.3)	0.49	107 (74.3)	19 (70.4)	88 (75.2)	0.53
6–20	40 (17.2)	12 (13.6)	28 (19.4)		28 (19.4)	5 (18.5)	23 (19.7)	
>21	16 (6.9)	7 (8.0)	9 (6.3)		9 (6.3)	3 (11.1)	6 (5.1)	

doi:10.1371/journal.pone.0162739.t001

The time to starting cART decreased over calendar time and the percentage of patients who started cART within one year from their first visit in the clinic increased (Fig 1B).

In univariate models lower or unknown level of education (HR: 1.87; 95%CI: 1.16,3.01), more recent year of being linked to care (1.77; 1.12,2.80 for 2012, and 2.99; 1.79,4.99 for 2013/ 14), no condom use with casual partner (1.59; 1.08,2.33) and higher HIV RNA at baseline (HR per 10-fold higher: 1.79; 1.39,2.30) significantly increased the chance of starting cART. Chance of starting cART was lower in those with a higher number of casual partners (HR for >21 partners relative to 1–5 or unknown: 0.36; 0.15,0.87) and a higher CD4 count (0.69; 0.62,0.76). In univariate analysis, those with lower CD3+ lymphocyte count (HR per 2 fold higher: 0.61; 0.46,0.81) and CD4+/CD8+ (HR per 1 unit higher: 0.16; 0.07,0.36) ratio had lower chance of starting cART. However, these variables were not included in adjusted analyses due to high correlation with CD4+ lymphocyte count (Spearman's rho: 0.54 and 0.66, respectively).

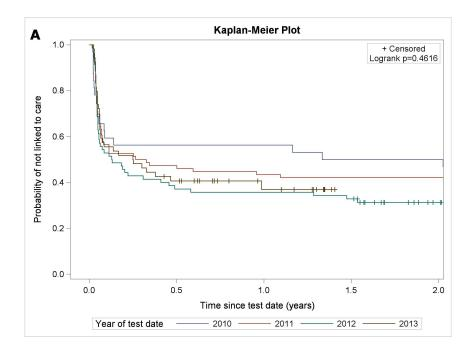
After adjustment, only year of being linked to care, number of causal partners, baseline CD4+ count and baseline HIV RNA level remained significant. Persons linked to care in 2012 and in 2013/14 had respectively 76% and 137% higher chance of starting cART relative to those linked in 2010/11 (HR: 1.76; 1.05,2.93 and 2.37; 1.26,4.44—respectively). Persons with more than 20 casual partners had 60% lower chance of starting cART as compared to those having 5 or fewer lifetime partners (0.40; 0.16,0.98). The chance of starting cART was 69% higher for each 10 fold increase in HIV RNA (1.69; 1.30,2.19) and 27% lower for each doubling of CD4+ count (0.73; 0.66,0.82), Fig 3.

Discussion

We have identified that 62.1% of people are linked to care after receiving a HIV diagnosis at CBVCTs in Central Poland and this has not improved over recent years. This proportion is lower than in Western European countries. For example in United Kingdom in 2011 the proportion of persons diagnosed and linked to care within one and three months were 88% and 97%, respectively [14]. Lower rates were reported in 2010 by seven autonomous regions of Spain where 75.7% of 1769 new HIV positive persons were linked to care within 3 months after diagnosis and 83.1% had evidence of linkage to care within a year [15]. High rates of linkage were reported among Portuguese MSM through an online survey with 97% of HIV positive respondents reporting visiting a health professional within 6 months from positive test result [16]. However in this survey most persons were tested in primary care settings, thus reflecting referral by a health professional to the HIV setting.

A comparison presented by Raymond et al. in 2014 confirmed large disparities in HIV treatment cascades across five European countries with the highest rate of linkage to care i.e. 81% in Denmark and the poorest i.e. 44% in Georgia [17-19].





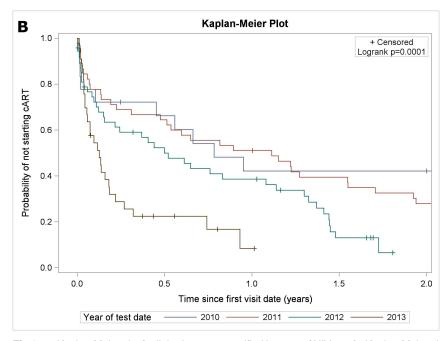


Fig 1. a. Kaplan-Meier plot for linked to care, stratified by year of HIV test b. Kaplan-Meier plot for starting cART by year of linked to care.

doi:10.1371/journal.pone.0162739.g001

However comparison of published data is difficult due to the lack of a standard definition of linkage to care. For example BHIVA guidelines recommend that newly diagnosed individuals should expect to have their HIV fully assessed by appropriately trained staff within 2 weeks of receiving an HIV-positive test result or to have CD4 result within one month [10]. Time till first CD4+ count test can be an accurate outcome measure for healthcare settings where such tests are immediately available. This may not be the case for low or middle income countries,

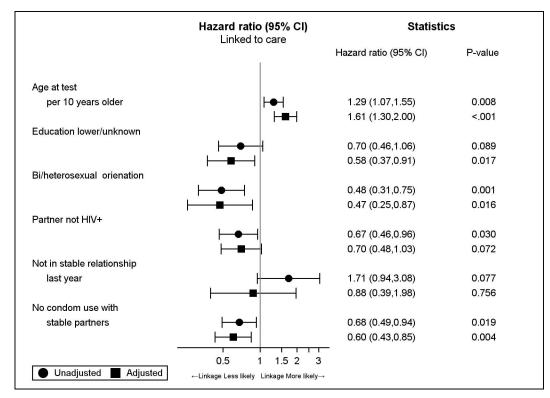


Fig 2. Adjusted and unadjusted hazard ratios for being linked to care in those tested for HIV at CBVTC.

doi:10.1371/journal.pone.0162739.g002

therefore in 2011 WHO proposed a unified definition of linkage to care as duration of time from diagnosis to enrolment in HIV care or treatment [20]. However often countries use a combined definition e.g. timespan between documented clinical visit (CD4 cell count or HIV-1 viral load measurement) after HIV diagnosis, used by Chkhartishvili et al. [19].

Moreover the rates cannot be expected to be comparable for different settings. We found that 62.1% of persons tested anonymously at CBVCTs located outside medical facilities were linked to care, but this may not be representative of testing performed in medical settings. Moreover as observed by a pan-European project, namely the HIV-COBATEST, there is an important heterogeneity among CBVCTs [21]. It can be expected that rates of linkage to care after a positive HIV test at facilities which also test for other sexually transmitted diseases or are located at HIV clinics will be higher. However these facilities might be less frequented by people less open about their sexual orientation or behaviours.

In our study being bi- or heterosexual decreased the chance of being linked to care by approximately 50% and people with lower/unknown level of education by 40%, showing this is an focal group for future interventions, importantly as this group has been previously identified as more likely to be late presenters [2]. Factor increasing the chance of being linked to care was age, with 60% increase by each 10 years older. The median age at HIV test in our study was 30.1 years with 25% of clients being younger than 25.2 years. This implies younger clients should be consider at risk of not being linked.

In addition persons not using condoms with stable partner had a 40% lower chance of linkage, which is consistent with our previous findings, although the reasons are unclear [12].

In our study over 80% of persons linked to care subsequently started cART. Persons registered in the clinic in 2012 and 2013/4 had 76% and 137% respectively higher chances of starting cART relative to those registered in 2010/11. This suggests clinical decision making has been

Table 2. Additional baseline clinical characteristics for those who started cART.

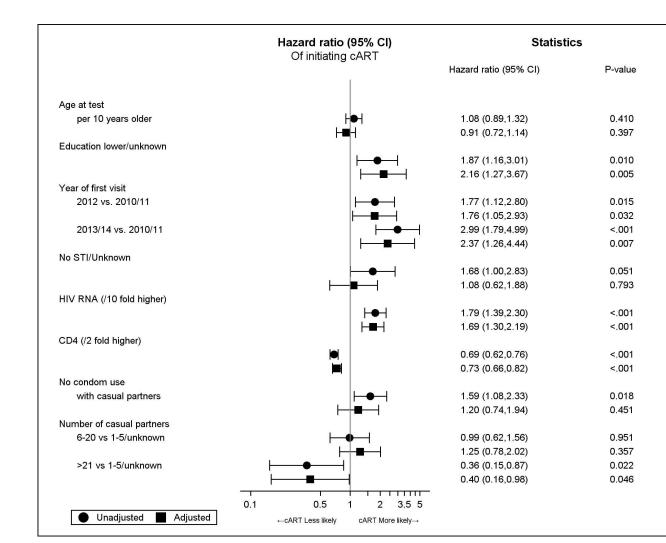
	Started cART								
Factors	Total n (%)	no	yes	p-value					
HBV at first visit									
Yes	16 (11.1)	5 (18.5)	11 (9.4)	0.40					
No	103 (71.5)	18 (66.7)	85 (72.6)						
Unknown/missing	25 (17.4)	4 (14.8)	21 (17.9)						
HCV at first visit									
Yes	3 (2.1)	0 (0.0)	3 (2.6)	0.78					
No	125 (86.8)	25 (92.6)	100 (85.5)						
Unknown/missing	16 (11.1)	2 (7.4)	14 (12.0)						
VDRL* test result at first visit									
Yes	30 (20.8)	7 (25.9)	23 (19.7)	0.47					
No/undetermined	100 (69.4)	19 (70.4)	81 (69.2)						
Unknown/missing	14 (9.7)	1 (3.7)	13 (11.1)						
HIV VL at baseline									
0–10,000	40 (27.8)	16 (59.3)	24 (20.5)	< .001					
>10,000	104 (72.2)	11 (40.7)	93 (79.5)						
Lymphocytes CD4+ at first visit (cells/µl)									
1–350	49 (34.0)	2 (7.4)	47 (40.2)	0.005					
351–500	58 (40.3)	12 (44.4)	46 (39.3)						
>500	37 (25.7)	13 (48.1)	24 (20.5)						
Lymphocytes CD3+ at first visit (cells/µl)									
Missing	1 (0.7)	0 (0.0)	1 (0.9)	0.30					
1–1000	29 (20.1)	4 (14.8)	25 (21.4)						
1001–1500	63 (43.8)	9 (33.3)	54 (46.2)						
>1501	51 (35.4)	14 (51.9)	37 (31.6)						
Lymphocytes CD8+ at first visit (cells/µl)									
Missing	1 (0.7)	0 (0.0)	1 (0.9)	0.91					
1–700	54 (37.5)	9 (33.3)	45 (38.5)						
701–1000	35 (24.3)	8 (29.6)	27 (23.1)						
>1000	54 (37.5)	10 (37.0)	44 (37.6)						
Lymphocytes CD4+/CD8+ Ratio									
Missing	1 (0.7)	0 (0.0)	1 (0.9)	0.013					
0.01–0.3	47 (32.6)	2 (7.4)	45 (38.5)						
0.3–0.6	49 (34.0)	9 (33.3)	40 (34.2)						
>0.6	47 (32.6)	16 (59.3)	31 (26.5)						

* Venereal Disease Research Laboratory test

doi:10.1371/journal.pone.0162739.t002

influenced by recent evidence from the HIV Prevention Trials Network (HPTN) Study 052 and START Study, supporting the benefit of cART initiation regardless of lymphocyte CD4+ count from both individual and population perspectives [4, 22]. It could also reflect a change in perception of the use of cART with easier to adhere and less toxic treatment alternatives [23, 24].

An interesting observation is the unexpected relationship between level of education and the chance of being linked to care and starting treatment. Persons with low/unknown level of education had a 42% lower chance of being linked to care, yet those who were linked to care had a 116% higher chance of starting cART. A large number of people who started cART had





doi:10.1371/journal.pone.0162739.g003

PLOS ONE

"unknown" education level, which prevented more detailed insight into this issue. However the observed discordance may reflect that persons from this group may struggle to be linked to care, but once being under physician care they follow advice more strictly. A similar pattern was previously described where persons with lower/middle level of education were less likely to have an HIV test [16].

Although only persons linked to care can fully benefit from being diagnosed, national surveillance systems rarely address this important issue in many countries. In response, in May 2015 WHO published the Strategic Information Guidelines for HIV in the healthcare system where "know your epidemic" is the most important first step into fighting the HIV epidemic. It is also highlighted that as much effort must be invested in linking/enrolling HIV-positive people into care as is put into scaling up HIV testing services [25]. This study is unable to investigate the impact of timely linkage to care and treatment initiation on outcomes. An important identifier/coding system which preserves anonymity while allowing for linkage of clinical data and outcome measures throughout the pathway of care.

There are some limitations which need to be mentioned. Firstly, we were not able to exclude the possibility of some patients linking to care in another city or region of Poland. As the central registration for new HIV infections in Poland is anonymous, we were not able to perform external auditing. The majority of patients in TAK study are from the central region of Poland and we rather see a trend towards centralization. Nevertheless we may have overestimated the number of persons not linked to care. Secondly, information on reasons for HIV testing was limited to sexual behaviours, which could have influence our understanding of possible barriers to linkage. Finally, the observed increase in cART uptake over time may be partially explained by the change in patients perception of treatment risks and benefits. We are not aware how many patients were offered cART and refused it and whether this has changed over time.

The majority of our study population were homosexual men, which may limit our ability to form conclusions on other risk groups due to small sample sizes. However our study population reflects the population of all HIV-positive persons in Poland and limited power due to low numbers of women or bi-sexual men will always be an issue [26].

Finally we based our study on routinely collected programmatic data, which has well recognised methodological limitations. On the other hand this data provide valuable insight into understanding the real-life scenario in public health, not only in Poland, but also in other Central European countries with comparable settings.

In response to earlier TAK results, all CBVTC in Poland started recording Western blot test numbers as unique identifier allowing for cross-checking with HIV clinics. It is very important to further integrate this pragmatic data into surveillance systems [27].

Conclusions

There was no increase over time in linkage to care but the benefits of being linked to care, measured by access to early treatment, steadily improved in recent years. However, at least one in three persons aware of their HIV status in central Poland remained outside HIV care. Persons at higher risk of remaining outside care, thus target population for future interventions, are bi/ heterosexuals with lower level of education.

Acknowledgments

The TAK project received unrestricted research grants from Research Development Foundation in Hospital for Infectious Diseases, Abbvie Poland and Gilead Sciences Poland. The funders had no role in study design, data collection and analysis, decision to publish, or preparation of the manuscript. This does not alter our adherence to PLOS ONE policies on sharing data and materials. The authors of this paper declare no conflict of interest.

Author Contributions

Conceptualization: JDK AM LS MAB AH EFB HCP AC. Data curation: JDK LS. Formal analysis: LS JDK AM. Funding acquisition: JDK MAB. Investigation: JDK MAB AC. Methodology: LS AM JDK. Project administration: JDK MAB. Resources: JDK MAB AC HCP.

Software: LS.

Supervision: JDK AM AH.

Validation: JDK AM LS.

Visualization: LS JDK AM.

Writing - original draft: JDK LS AM.

Writing - review & editing: JDK AM LS MAB AH EFB HCP AC.

References

- Antinori A, Johnson M, Moreno S, Rockstroh JK, Yazdanpanah Y. Introduction to late presentation for HIV treatment in Europe. Antivir Ther. 2010; 15 Suppl 1:1–2. doi: <u>10.3851/IMP1521</u> PMID: 20442454.
- Mocroft A, Lundgren JD, Sabin ML, Monforte A, Brockmeyer N, Casabona J, et al. Risk factors and outcomes for late presentation for HIV-positive persons in Europe: results from the Collaboration of Observational HIV Epidemiological Research Europe Study (COHERE). PLoS medicine. 2013; 10(9): e1001510. doi: 10.1371/journal.pmed.1001510 PMID: 24137103; PubMed Central PMCID: PMC3796947.
- 3. European Centre for Disease Prevention and Control (2011) HIV/AIDS Surveillance in Europe 2010 Report. Available: http://ecdc.europa.eu/en/publications/Publications/111129_SUR_Annual_HIV_ Report.pdf. Accessed 2012 May 4.
- Cohen MS, Chen YQ, McCauley M, Gamble T, Hosseinipour MC, Kumarasamy N, et al. Prevention of HIV-1 infection with early antiretroviral therapy. The New England journal of medicine. 2011; 365 (6):493–505. doi: <u>10.1056/NEJMoa1105243</u> PMID: <u>21767103</u>; PubMed Central PMCID: PMC3200068.
- Donnell D, Baeten JM, Kiarie J, Thomas KK, Stevens W, Cohen CR, et al. Heterosexual HIV-1 transmission after initiation of antiretroviral therapy: a prospective cohort analysis. Lancet. 2010; 375 (9731):2092–8. doi: 10.1016/S0140-6736(10)60705-2 PMID: 20537376; PubMed Central PMCID: PMC2922041.
- 6. Lange JM. "Test and treat": is it enough? Clinical infectious diseases: an official publication of the Infectious Diseases Society of America. 2011; 52(6):801–2. doi: 10.1093/cid/ciq254 PMID: 21367735.
- Nakagawa F, Lodwick RK, Smith CJ, Smith R, Cambiano V, Lundgren JD, et al. Projected life expectancy of people with HIV according to timing of diagnosis. AIDS. 2012; 26(3):335–43. doi: <u>10.1097/</u> QAD.0b013e32834dcec9 PMID: 22089374.
- Krentz HB, Gill MJ. Cost of medical care for HIV-infected patients within a regional population from 1997 to 2006. HIV Med. 2008; 9(9):721–30. doi: 10.1111/j.1468-1293.2008.00613.x PMID: 18643856.
- European Centre for Disease Pevention and Control. HIV testing: increasing uptake and effectiveness in the European Union. November 2010. Available at: http://ecdc.europa.eu/en/publications/guidance/ Pages/index.aspx?p=2#sthash.mBsXgo5Y.dpuf Accessed on 21 September 2015.
- Standards of Care for People Living with HIV. BHIVA 2013. Available at: <u>http://www.bhiva.org/standards-of-care-2012.aspx</u> Accessed on 5 November 2015.
- 11. Raben D, Delpech V, de Wit J, Sullivan A, Lazarus JV, Dedes N, et al. Conclusions from the HIV in Europe Copenhagen 2012 Conference and ways forward: working together for optimal HIV testing and earlier care. HIV Med. 2013; 14 Suppl 3:1–5. doi: 10.1111/hiv.12062 PMID: 24033894.
- Ankiersztejn-Bartczak M, Firlag-Burkacka E, Czeszko-Paprocka H, Kubicka J, Cybula A, Horban A, et al. Factors responsible for incomplete linkage to care after HIV diagnosis: preliminary results from the Test and Keep in Care (TAK) project. HIV Med. 2015; 16(2):88–94. doi: 10.1111/hiv.12175 PMID: 25123958.
- 13. Zasady opieki nad osobani zakażonymi HIV. Zalecenia PTN AIDS. Kompendium 2015. Available at: http://www.ptnaids.pl/attachments/article/20/Rekomendacje%20PTN%20AIDS%202015.pdf Accessed on: 10 August 2015.
- Delpech V, Brown AE, Croxford S, Chau C, Polavarapu V, Cooper N, et al. Quality of HIV care in the United Kingdom: key indicators for the first 12 months from HIV diagnosis. HIV Med. 2013; 14 Suppl 3:19–24. doi: 10.1111/hiv.12070 PMID: 24033898.

- Oliva J, Malo C, Fernandez A, Izquierdo A, Marcos H, Cevallos C, et al. [Linkage to care among new human immunodeficiency virus diagnoses in Spain]. Enfermedades infecciosas y microbiologia clinica. 2014; 32(3):170–3. doi: 10.1016/j.eimc.2013.09.007 PMID: 24200033.
- Carvalho C, Fuertes R, Lucas R, Martins A, Campos MJ, Mendao L, et al. HIV testing among Portuguese men who have sex with men—results from the European MSM Internet Survey (EMIS). HIV Med. 2013; 14 Suppl 3:15–8. doi: 10.1111/hiv.12058 PMID: 24033897.
- Raymond A, Hill A, Pozniak A. Large disparities in HIV treatment cascades between eight European and high-income countries—analysis of break points. Journal of the International AIDS Society. 2014; 17(4 Suppl 3):19507. doi: <u>10.7448/IAS.17.4.19507</u> PMID: <u>25394016</u>; PubMed Central PMCID: PMC4224795.
- Helleberg M, Haggblom A, Sonnerborg A, Obel N. HIV care in the Swedish-Danish HIV cohort 1995– 2010, closing the gaps. PLoS One. 2013; 8(8):e72257. doi: 10.1371/journal.pone.0072257 PMID: 23967292; PubMed Central PMCID: PMC3744451.
- Chkhartishvili N, Sharavdze L, Chokoshvili O, DeHovitz JA, del Rio C, Tsertsvadze T. The cascade of care in the Eastern European country of Georgia. HIV Med. 2015; 16(1):62–6. doi: <u>10.1111/hiv.12172</u> PMID: 24919923; PubMed Central PMCID: PMC4264988.
- 20. WHO HIV/AIDS Programme. Retention in HIV programmes: Defining the challenges and identifying solutions. Meeting report (13–15 September 2011, Geneva, Switzerland). Available at: http://www.who.int/hiv/pub/meetingreports/retention_programmes/en/Accessed on: 30 Novembre 2015.
- Reyes-Uruena J, Breveglieri M, Furegato M, Fernandez-Lopez L, Agusti C, Casabona J. Heterogeneity of community-based voluntary, counselling and testing services for HIV in Europe: the HIV-COBAT-EST survey. International journal of STD & AIDS. 2015. doi: 10.1177/0956462415623402 PMID: 26672004.
- Group ISS, Lundgren JD, Babiker AG, Gordin F, Emery S, Grund B, et al. Initiation of Antiretroviral Therapy in Early Asymptomatic HIV Infection. The New England journal of medicine. 2015; 373 (9):795–807. doi: <u>10.1056/NEJMoa1506816</u> PMID: <u>26192873</u>; PubMed Central PMCID: PMC4569751.
- Bangsberg DR, Ragland K, Monk A, Deeks SG. A single tablet regimen is associated with higher adherence and viral suppression than multiple tablet regimens in HIV+ homeless and marginally housed people. AIDS. 2010; 24(18):2835–40. doi: 10.1097/QAD.0b013e328340a209 PMID: 21045636; PubMed Central PMCID: PMC3540404.
- Casado JL, Marin A, Romero V, Banon S, Moreno A, Perez-Elias MJ, et al. The influence of patient beliefs and treatment satisfaction on the discontinuation of current first-line antiretroviral regimens. HIV Med. 2015. doi: 10.1111/hiv.12280 PMID: 26149493.
- 25. Consolidated Strategic Information Guidelines for HIV in the Health Sector. WHO May 2015. Availabel at: http://www.who.int/hiv/pub/guidelines/strategic-information-guidelines/en Accessed on:5 November 2015.
- Rosinska M, Marzec-Bogustawska A, Janiec J, Smolen-Dzirba J, Wasik T, Gniewosz J, et al. High percentage of recent HIV infection among HIV-positive individuals newly diagnosed at voluntary counseling and testing sites in Poland. AIDS Res Hum Retroviruses. 2013; 29(5):805–13. doi: 10.1089/AID. 2012.0314 PMID: 23343475; PubMed Central PMCID: PMC3636578.
- Bednarczyk M, Lu S, Tan CG, Bresnitz EA. Communicable-disease surveillance in New Jersey. N J Med. 2004; 101(9 Suppl):45–50; quiz -2. PMID: 15497734.